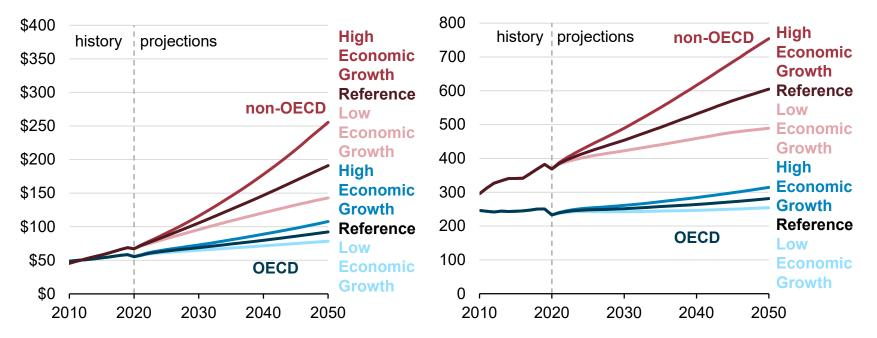


Macroeconomics and assumptions

OECD and non-OECD GDP and energy consumption

World GDP

trillion 2015 dollars, purchasing power parity (PPP)



Energy consumption

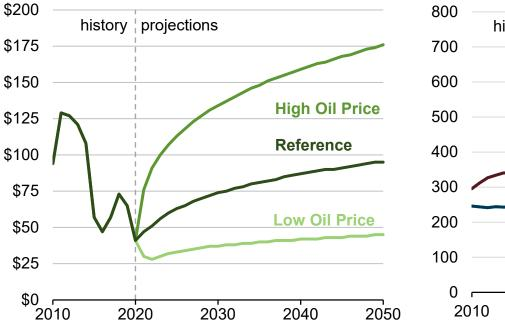
quadrillion British thermal units



World oil prices and energy consumption

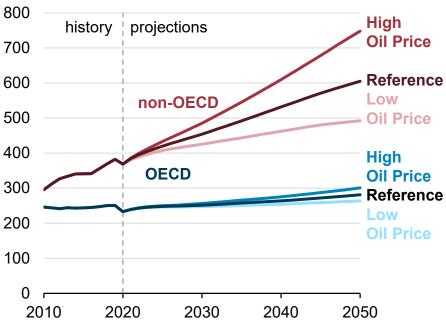
World oil prices

2020 dollars per barrel



World energy consumption

quadrillion British thermal units

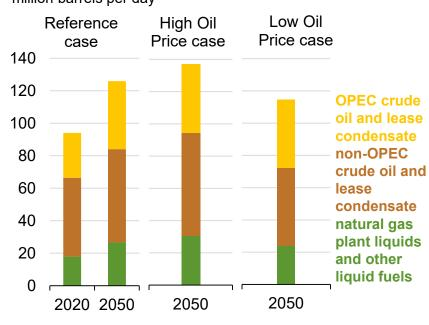




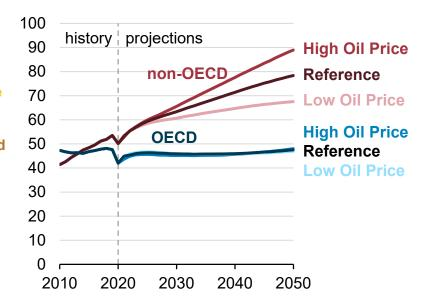
國



World petroleum and other liquid fuels production million barrels per day



World petroleum and other liquid fuels consumption million barrels per day





4

Economic growth and purchasing power

World GDP

thousand 2015 dollars PPP trillion 2015 dollars, purchasing power parity (PPP) \$250 \$70 projections history | history | projections OECD non-OECD \$60 \$200 \$50 \$150 \$40 OECD non-\$30 \$100 OECD \$20 \$50 \$10 \$0 \$0 2040 2050 2010 2020 2030 2010 2030 2050

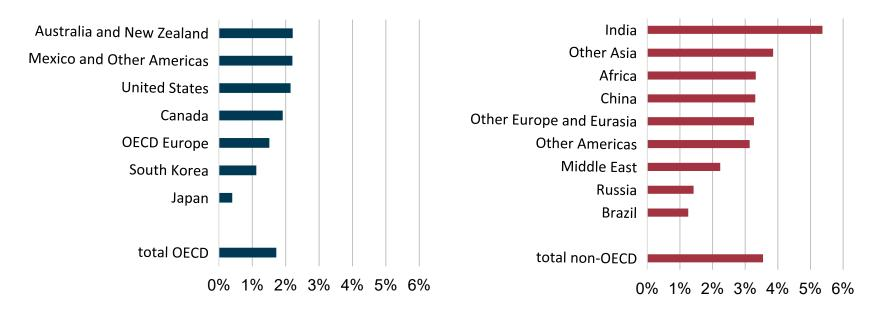
World per capita GDP



5



Average annual percentage change in GDP, OECD 2020–2050



eia

Average annual percentage change in GDP,

non-OECD 2020–2050

