Household Energy Use in Tennessee

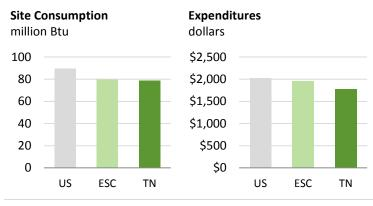
A closer look at residential energy consumption

All data from EIA's 2009 Residential Energy Consumption Survey www.eia.gov/consumption/residential/

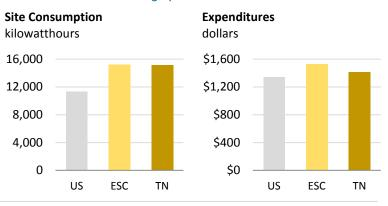
- Tennessee households consume an average of 79 million Btu per year, about 12% less than the U.S. average.
- Average electricity consumption for Tennessee households is 33% higher than
 the national average and among the highest in the nation, but spending for
 electricity is closer to average due to relatively low electricity prices.
- Tennessee homes are typically newer, yet smaller in size, than homes in other parts of the country.

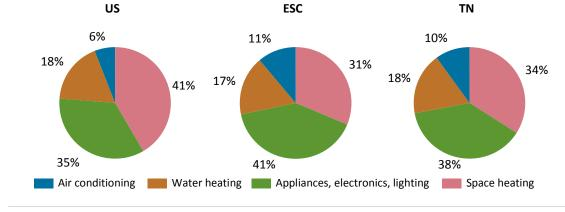


ALL ENERGY average per household (excl. transportation)



ELECTRICITY ONLY average per household

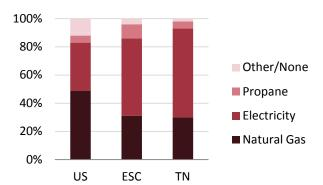




CONSUMPTION BY END USE

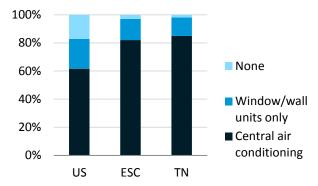
Compared to other areas of the United States, the warmer weather in Tennessee and its neighboring states means that air conditioning accounts for a greater portion of home energy use (10%), while space heating accounts for a smaller portion (34%).

MAIN HEATING FUEL USED



Almost all Tennessee homes are heated. About two-thirds of Tennessee residents heat with electricity, a greater proportion than the U.S. average.

COOLING EQUIPMENT USED

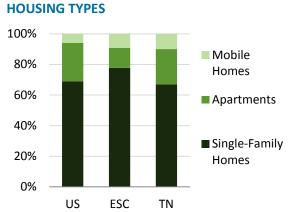


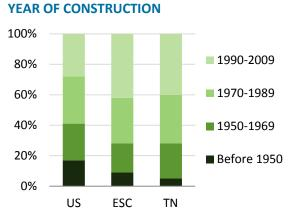
Almost all Tennessee households use air conditioning equipment, with over 80% using central air conditioners and a small portion using window/wall units.



More highlights from RECS on housing characteristics and energy-related features per household...

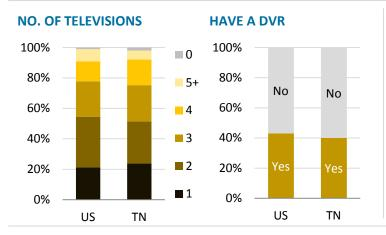
US = United States | ESC = East South Central | TN = Tennessee

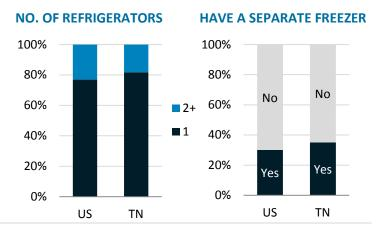




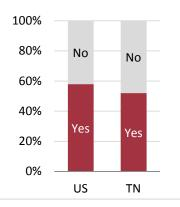
AVERAGE SQUARE FOOTAGE

US	1,971
ESC	1,895
TN	1,856





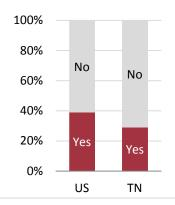
HAVE DOUBLE/TRIPLE PANE WINDOWS



TYPE OF CLOTHES

WASHER

HAVE A PROGRAMMABLE THERMOSTAT



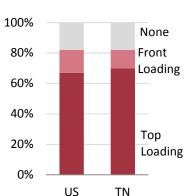
eia

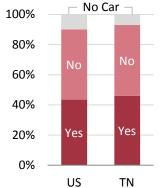
About the Residential Energy Consumption Survey (RECS) Program

The RECS gathers energy characteristics through personal interviews from a nationwide sample of homes, and cost and consumption from energy suppliers.

The 2009 RECS is the thirteenth edition of the survey, which was first conducted in 1978.

CAR IS PARKED WITHIN 20 FT OF ELECTRICAL OUTLET





Resulting products include:

- Home energy characteristics
- Average consumption & cost
- Detailed energy end-use statistics
- Reports highlighting key findings
- Microdata file for in-depth analysis

www.eia.gov/consumption/residential/