Household Energy Use in Pennsylvania

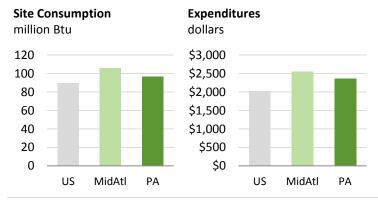
A closer look at residential energy consumption

All data from EIA's 2009 Residential Energy Consumption Survey www.eia.gov/consumption/residential/

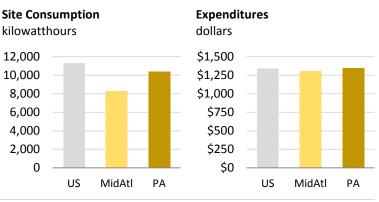
- Pennsylvania households consume an average of 96 million Btu per year, 8% more than the U.S. average. Pennsylvania residents also spend 16% more than the average U.S. households for energy consumed in their homes.
- Average electricity consumption in Pennsylvania homes is 10,402 kWh per year, which is lower than the national average, but 58% more than New York households and 17% more than New Jersey residents.
- Pennsylvania has a lower percentage of apartment units and homes are typically newer than homes in the other Middle Atlantic states.

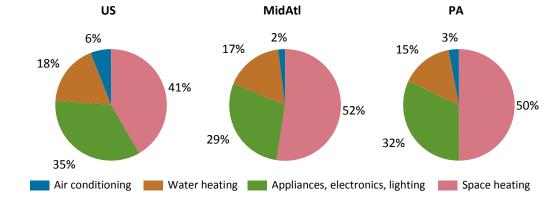


ALL ENERGY average per household (excl. transportation)



ELECTRICITY ONLY average per household

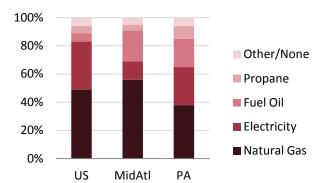




CONSUMPTION BY END USE

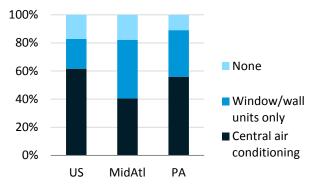
Half the energy consumed in Pennsylvania homes is for space heating. Air conditioning accounts for a larger share of household consumption than other Northeast states, but still only accounts for 3% of the total energy used in homes.

MAIN HEATING FUEL USED



Natural gas (38%) provides heat to more Pennsylvania homes than any other fuel, but electricity (29%), fuel oil (20%), and propane (9%) are also widely used in the state.

COOLING EQUIPMENT USED

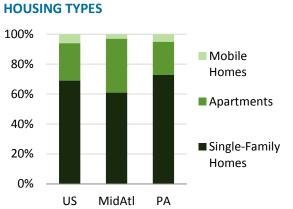


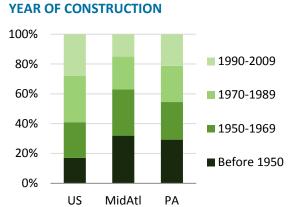
More than half of Pennsylvania households (56%) use central air conditioning and one-third rely on individual window/wall units.



More highlights from RECS on housing characteristics and energy-related features per household...

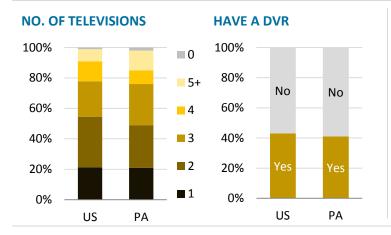
US = United States | MidAtl = Middle Atlantic | PA = Pennsylvania

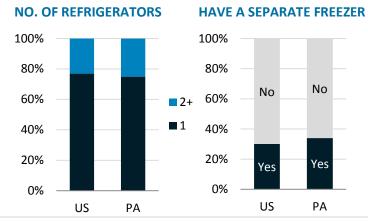




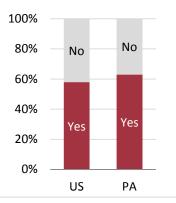
AVERAGE SQUARE FOOTAGE

US	1,971
MidAtl	2,080
PA	2,240

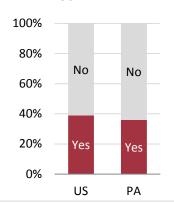




HAVE DOUBLE/TRIPLE PANE WINDOWS





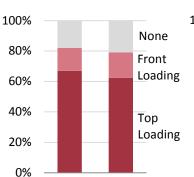


About the Residential Energy Consumption Survey (RECS) Program

The RECS gathers energy characteristics through personal interviews from a nationwide sample of homes, and cost and consumption from energy suppliers.

The 2009 RECS is the thirteenth edition of the survey, which was first conducted in 1978.

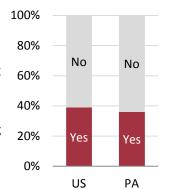
TYPE OF CLOTHES WASHER



PΑ

US

CAR IS PARKED WITHIN 20 FT OF ELECTRICAL OUTLET



Resulting products include:

- Home energy characteristics
- Average consumption & cost
- Detailed energy end-use statistics
- Reports highlighting key findings
- Microdata file for in-depth analysis

www.eia.gov/consumption/residential/