

Developing and Enhancing Worldwide Energy Data

Duncan Millard, Chief Statistician & Head of the Energy Data Centre, IEA





> The IEA and its Energy Data Centre

> Work programmes with countries and regions

> Energy Data Progress against Challenges and the potential of Digitalisation



The IEA and its Energy Data Centre



Formed in 1973 in wake of oil embargo with mission to promote member country energy security – autonomous agency of the Organisation for Economic Cooperation and Development (OECD)

30 member countries

Asia Pacific: Australia, Japan, Republic of Korea and New Zealand

Americas: United States, Canada, Mexico (since Feb 2018)

<u>Europe</u>: Austria, Belgium, Czech Rep, Denmark, Estonia, Finland, France, Germany, Greece, Hungary, Ireland, Italy, Luxembourg, Netherlands, Norway, Poland, Portugal, Slovak Republic, Spain, Sweden, Switzerland, Turkey and United Kingdom

European Commission also participates in the work of the IEA

Chile is in the process of accession to become members of the IEA

Brazil, China, India, Indonesia, Morocco, Singapore and Thailand are countries in Association

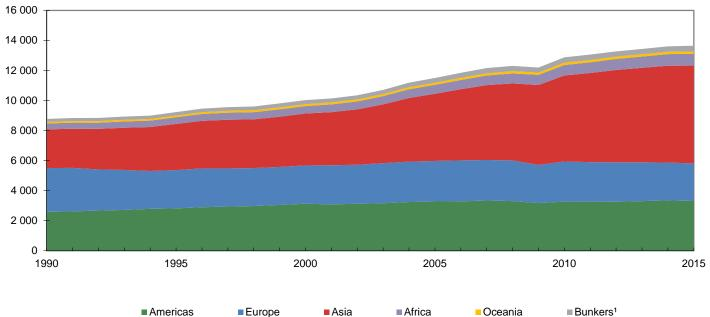
Decision-making body: Governing Board - Consists of member country representatives
 Under the Governing Board, several committees are focusing on each area
 Secretariat: Staff of around 260, mainly energy experts and statisticians

Modernisation and Open door policy started in 2015

Total primary energy supply (TPES) by region



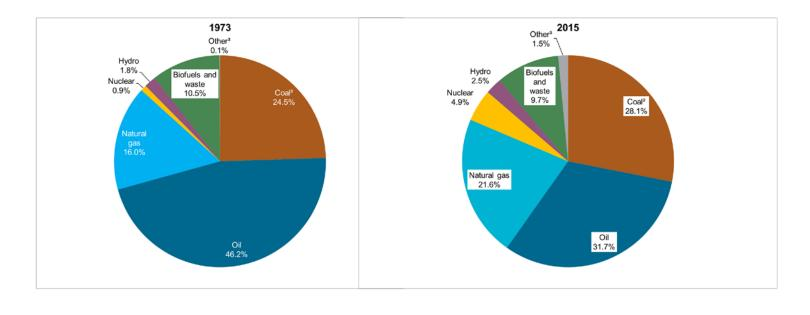
World TPES from 1990 to 2015 by region (Mtoe)



Source: IEA, Key World Energy Statistics, 2017

World total primary energy supply by fuel



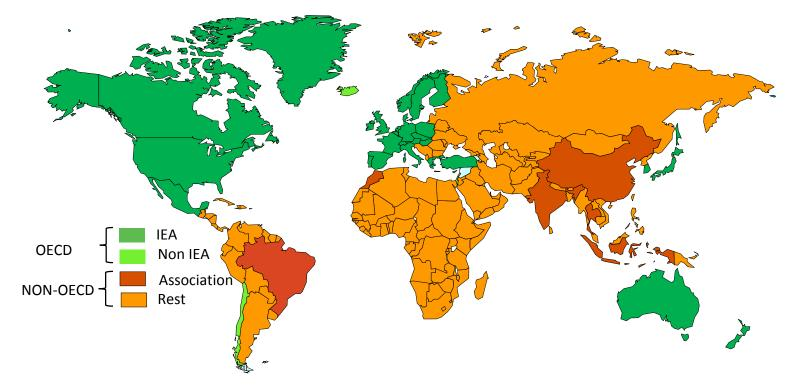


6,101 Mtoe

13 647Mtoe

Source: IEA, Key World Energy Statistics, 2017

• IEA collects data from 150 countries, on a voluntary basis for all non-OECD countries



iea



OECD

• 5 annual Joint questionnaires



- Annual collection on Energy efficiency, RD&D and forecasts
- Quarterly questionnaire on prices and taxes
- Monthly questionnaire
 - Electricity
 - Oil and gas (M-2)
 - Oil and gas (JODÍ) (M-1)
- Emergency questionnaires



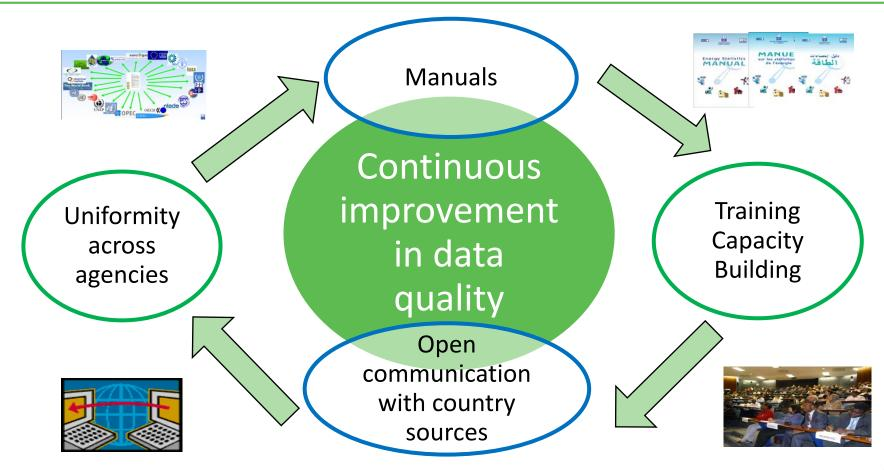
Non-OECD

- Voluntary
- Joint IEA/UNECE/Eurostat questionnaires used by some and growing
- Network of statistics contacts in 120 countries
- Cooperation with international organisations

Common objective for all - to improve timeliness and detail of data sent to IEA <u>http://www.iea.org/statistics/resources/questionnaires/</u>


What Support Does The IEA Provide?






Energy Statistics Manuals and guidance







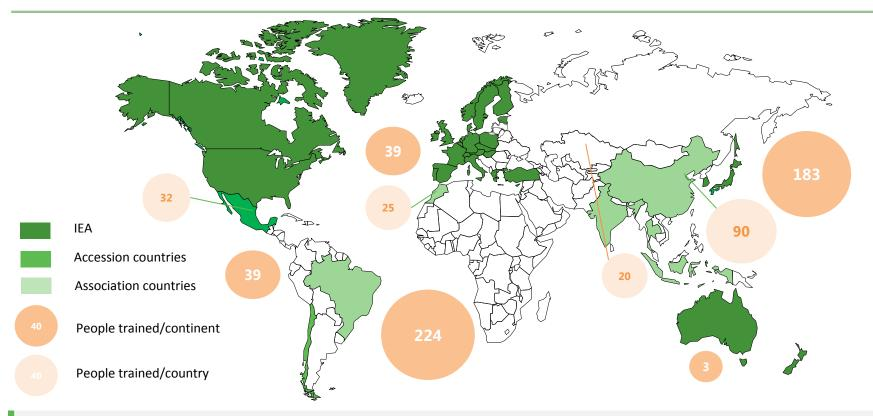
Available in 10 languages

Available in 4 languages

Over 170 country practices

IEA Statistics Training and Capacity Building Overview in 2017-2018





The IEA directly trained 496 statisticians worldwide and over 4,500 online

Online Training: The IEA Online School Program 2017



Module	Content	Webinar	Date of release	Views
Prices	Both on data collection and analysis of data.	Energy prices (data reporting and use)	16/08	1 009
Data analysis	Dedicated to energy analysts.	Energy efficiency	23/08	956
		Energy balances	06/09	1 107
		CO2	13/09	243
Data reporting	Primarily for our contacts to be trained in how to use the Joint Questionnaires.	Renewables	23/08	240
		Coal	20/09	300
		Electricity and heat	27/09	246
		Oil	04/10	294
		Gas	11/10	321

9 webinars to cover the range of energy statistics, <u>http://www.iea.org/training/ieaonlinestatisticstrainingprogramme/ieaonlinestatisticsschool2017/</u> (aiming to make available in other languages: French, Spanish, Arabic, Chinese, Russian)

Fundamental of energy statistics in Chinese



IEA stats videos in Chinese launched on 25 May 2018 in China as part of training event on renewables and energy efficiency available on NBS website



Work programmes with countries and regions

iea

- India assistance to develop energy balances, expend knowledge, data collection, data consistency
- China renewables and energy efficiency
- Indonesia balances and energy consumption
- Mexico data in a new market structure
- Africa energy consumption and consistency with energy balances
- South America international data consistency



Ongoing cooperation for many years, but detailed IEA support from 2018 :

Fact finding mission in March 2018, discussion on the current state of India's energy statistics and means to improve with 14 ministries.

Strong commitment from all on cooperation to improve data, all seeing the benefit to India and the IEA in so doing.

Two new cross ministry groups being established, on IEA recommendation, to better coordinate work on data and data sharing across ministries with IEA as a member in an advisory role.

- Ministry of Statistics and Program Implementation (MoSPI), responsible for the energy balance
 - MOSPI would share with IEA the forms used to collect data from ministries, so we can advise on changes needed to build a full balance.
 - This would be complemented by a training course during 2018.
 - Cooperation with NSSO (survey office of MoSPI) will be explored to expand data collection and improve demand side data.
- PPAC agreed to join our Petro-Chemical working group, which is working to improve the reporting of this key sector they would be the first non-IEA member to join.
- Work agreed to unify classifications of products and industries and link them to international definitions.

Indonesia



- An MoU was signed in March between BPS (stats office) and ESDM
 - a significant development in improved sharing and access to data and also opens up the route for ESDM to include questions in BPS surveys, IEA recommendations from the 2017 mission.
- Meeting with senior advisor to the Minister from strategic planning at ESDM to discuss data needed for sensible energy efficiency policy options:
 - Focus on the use of the data that exists but is not shared yet (including administrative data) and small additions to surveys that could significantly improve knowledge on why energy is used.
- Very successful cross ministry meeting on energy end use data, but need to make this cross ministerial cooperation part of normal work.
 - Real discussions between the ministries helping them identify data overlaps and sources of data.
- New plans to measure the CV of coal data on export (covers 80% of production) from 2018 third quarter.

China



- Association strengthened the relationship with China National Bureau of Statistics (NBS) and make significant progress in understanding their energy data system:
 - Training events in May 2016 (Beijing), that taught to 100 Province statisticians, and key meetings with China Electricity Council and Tsinghua University
 - Fact-finding mission in March 2017 in the Zhejiang region, gave a deep understanding of data collection and validation at all geographical levels as well as the companies' work to comply with it
 - Secondee from NBS to EDC work on classification comparisons
 - International workshop on renewables and energy efficiency statistics (Beijing), attended by 100 Province statisticians and 10 neighboring countries – May 2018.
 - Launch on-line training in Chinese
- Since China joined Association, improvements on data affected:
 - The estimation of biomass used by residential
 - Rail consumption of coal adjusted for the 1971-2016
 - Improved timing in responses to questions and ability to raise more questions

South America

- Agreement from Olade and the 6 countries to support then to develop a new questionnaire for reporting to
 Olade that will be consistent with the IEA forms and will mean consistent data is reported to the IEA by these
 countries. And separate agreement to support Brazil to do the same.
- All done by taking time to discuss unique data flows and process in South America and showing how IEA reporting process did work for them.

<u>Africa</u>

- The IEA focus is on quality, comparability, and alignment with internationally agreed definitions and methodologies, and expand its individual coverage beyond 30 covered, work with other organisations on the ground (AFREC, IRENA, IAEA, etc), particularly on training and capacity building activities.
 - 2017: 6 training events with AFREC , 2 on energy balances and statistics 4 on energy efficiency data
 - 2018 : 4 workshops done or planned, combining both topics and country focal points.
 - Developed a simplified questionnaire to collect data on energy end use by households with countries that is now being used and findings discussed at workshops
 - New contacts are identified and relationship with the IEA enhanced increasing likelihood of additional countries in the next two years.

iea

- Support between training events
- Developing tools for data collection at country level
- Improving knowledge of energy statistics
- Improving practical knowledge data validation etc
- Data Governance and data sharing
- Demand side data
- Linking data to policy
- International consistency



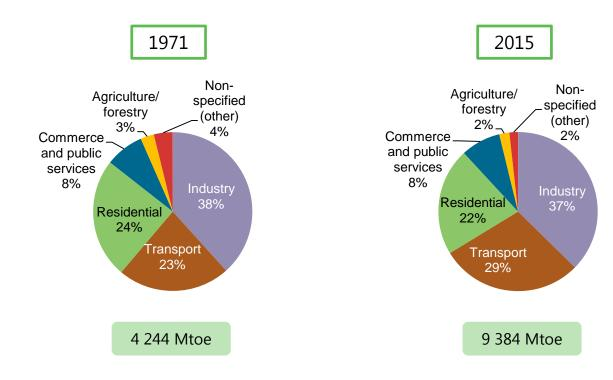
Energy Data Progress against Challenges and the potential of Digitalisation

- Energy underpins all economic activity (output and transport)
- To ensure adequate security and understand risk to supply be able to understand all flows and ability to model the future
- Energy systems are transforming
- Better data helps improve decision making
- Required to identify cost effective steps for each country's Clean Energy Transitions
- Provides clear understanding for investors and business
- Understanding energy use allows for efficiency, greater output at lower cost
- Design, monitor and evaluate policies

Addressing current challenges to energy data

- Challenges exist, including
 - > Cooperation from business in supplying timely data
 - > Confidentiality concerns that prevents data being provided
 - > Gaps in the data e.g.: stocks (levels and change), trade breakdowns, non-energy use
 - > Incomplete coverage (e.g. of all forms or power generation)
 - > Liberalization of energy markets one company to many
 - > Accuracy e.g. the need for good CV data
- These problems can be solved and many are taking action need to share practice and work with international guidance and international organisations

- Increasing desire for detailed data on energy end use to make informed policy choices
 - > Energy use data creates understanding of the service needed the why energy is used, not just the what
 - > Need detailed energy data and related activity data
 - > G20 Energy End Use initiative co-led by France and the IEA
 - > Learning from each other, sharing tools and new ideas, developing new approaches
- Off grid generation
 - > bring energy to millions of homes, but real issues for measurement
 - Irena leading work to utilize customs and other data to make informed estimates of generation based on mass on PV cells imported
 - > Wider outreach also highlighted many other forms of small scale local renewables not covered in official data
- Increasing development of producers being consumer for electricity how to measure self use



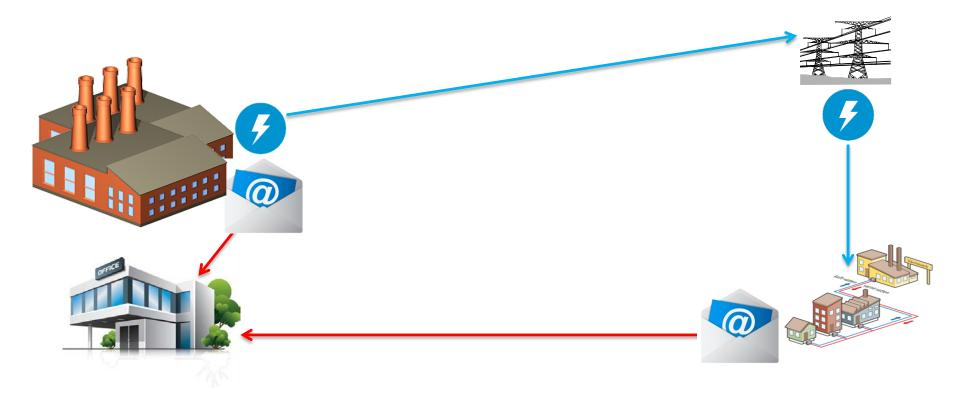
Source: IEA, World Energy Balances, 2017

Transparency

- > Transparency of data builds confidence
- > Increases engagement and informs debate
- > Data informs all markets: data vacuums cause uncertainty and increase volatility
- > JODI
- Open data
 - Increasing drive to open data and make available to all provides business opportunities and supports academic work
 - > Computer power and development in treating confidentiality are making it easier to release larger data sets
- Digitalization
 - > A potential game changer for energy data:
 - > Already increasing use of GIS
 - > Data matching (e.g. UK's NEED matching data to understand energy efficiency)
 - > Significant potential with the appropriate regulatory/legal framework

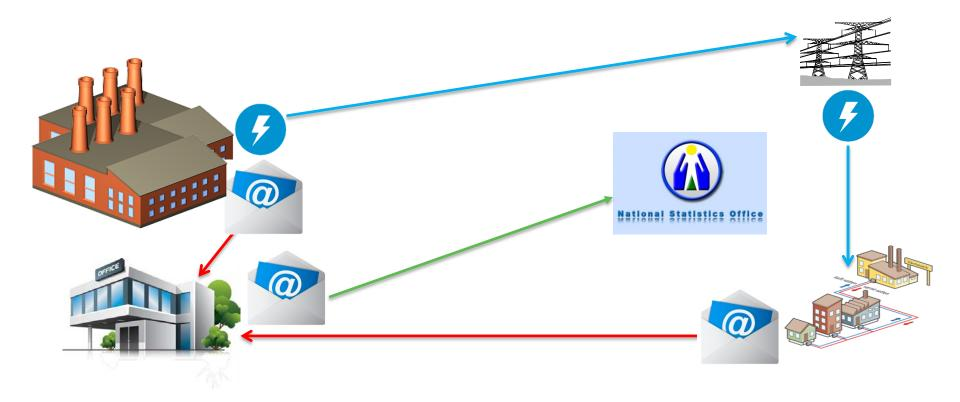
Electricity: power flows in a non-digitalized system





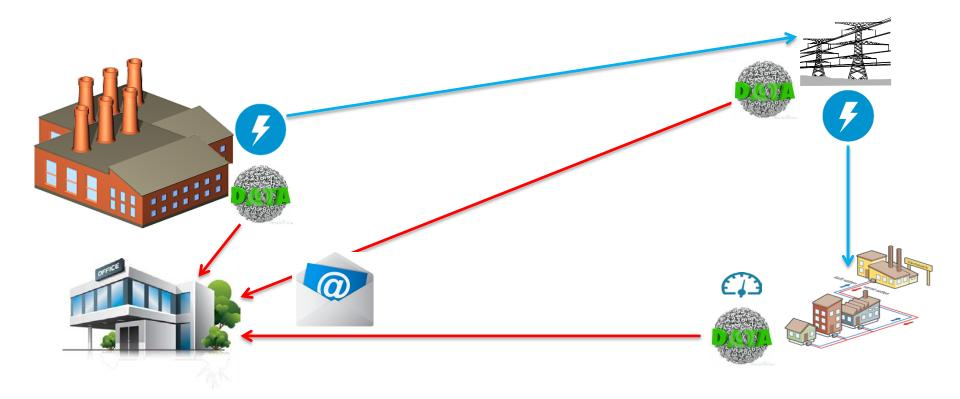
Electricity statistics in a non-digitalized system





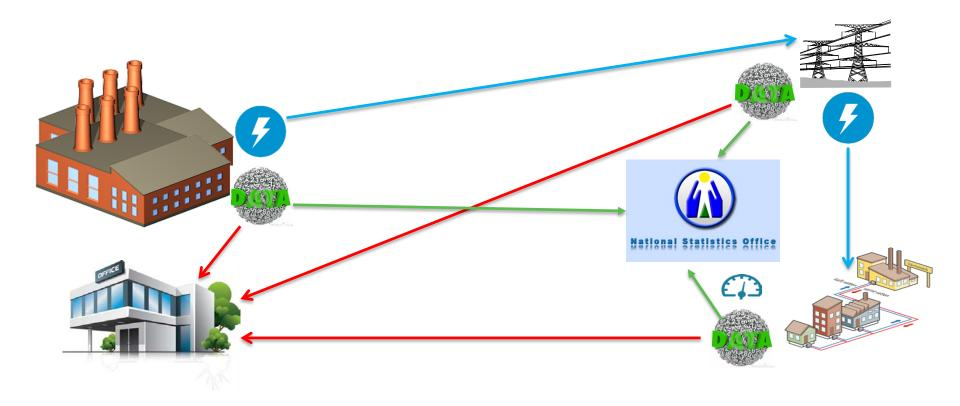
Electricity: power flows in a digitalized system





Electricity statistics: in a digitalized system?







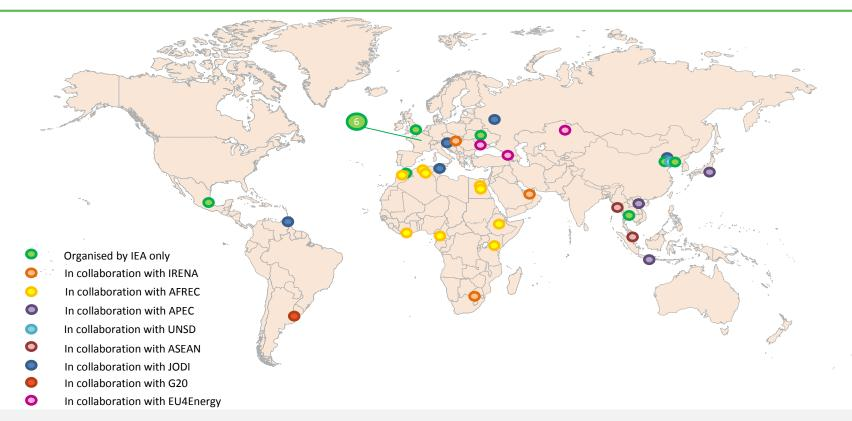
- 1st phase?
 - > Business have more timely data (e.g. digital twin of power stations, direct monitoring of networks)
 - > Official data still dependent on collection from business (monthly) and consumers (annual with large lags)
- 2nd phase?
 - > Automatic flows of data from digital systems in homes and businesses to statistical offices?
- Could it happen?
 - Official stats do not need time critical data, aggregation over time periods (e.g. 1 hour) or time lags (weeks) still a real benefit
 - > Detail data could have a longer lag of months
 - > Need legislation to maximize the benefit of using data whilst ensuring data protection

iea

- International Recommendations for Energy Statistics
 - Developed by over 20 organisations and agreed by the UNSC as a guide to producing comprehensive and comparable energy statistics
 - > Full product classification with definitions
 - > Energy balance as the framework to understand energy
 - http://unstats.un.org/unsd/energy/ires/IRES_Whitecover.pdf
- Regional cooperation between Agencies, especially in Latin America
- Common data collection
 - Increasing efforts to harmonize data collection under common terms, long experience with IEA, EU, APEC very positive work now underway with OLADE and IEA
- Training and capacity building
 - > Manuals in multiple languages
 - > On-line the IEA web videos (being translated)
 - Coordination of training

IEA Statistics Training Events in collaboration with other organisations





The IEA has organised 10 training events and co-organised 20 others since 2015

Conclusions

- Enhancing the comprehensiveness of energy data will lead to better decisions.
- Countries can further support this by:
 - > being open with their data and their methodology;
 - > work with the IEA and others to build up tools that all countries can use; and
 - > support the efforts of all international organisations in capacity building.
- Resources and their allocation are essential to establish and maintain a national energy statistics system:
 - how energy data are prioritised vs other statistical areas;
 - > how synergies can be exploited between energy and other policy areas;
 - > what priority is given to the monitoring component within the policy formulation process; and
 - > how resources are allocated across areas within the energy domain.
- Data governance and proactive regulation are needed to address any current weaknesses in data collection systems and to ensure that the maximum benefit can be achieved from digitalisation whilst maintaining confidentiality
- Data need to be comparable, timely, regular, complete and made available in a transparent way

