# Annual Energy Outlook 2016

Modeling updates in the transportation sector















For

AEO2016 Working Group

December 15, 2015/ Washington, DC

By

Trisha Hutchins, Melissa Lynes, John Maples, and Mark Schipper

Office of Energy Consumption and Efficiency Analysis



# AEO2016 Transportation Demand Model Updates

- Domestic and international marine International Convention for the Prevention of Pollution from Ships (MARPOL)
- On-road vehicles
  - Light duty vehicles (LDV)
  - Heavy duty vehicles (HDV)
- Side cases

## MARPOL impacts fuel and technology choice

- MARPOL emission controls and fuel standards
  - Reflect enacted standards for domestic and international vessels operating in Emission Control Areas (ECA)
  - ECAs extends up to 200 nautical miles from coasts of the United States (March 26, 2010)
  - Reflect ship efficiency improvements, shipping demand changes, and fuel price fluctuations

# MARPOL impacts fuel and technology choice

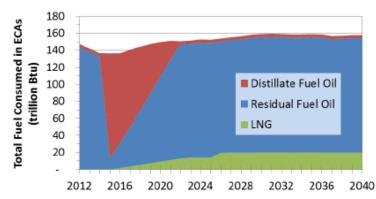


Figure ES- 2. Sample Projections of Fuel Consumed Within North American and U.S. Caribbean ECAs by NEMS Fuel Type

- ECA fuel standard or equivalent exhaust gas cleaning devices
  - Sulphur at 10,000 ppm in 2010
  - Sulphur at 1,000 ppm in 2015
- Global fuel standard or equivalent exhaust gas cleaning devices
  - Sulphur at 35,000 ppm in 2012
  - Sulphur at 5,000 ppm in 2020 (subject to change based on a 2018 fuel study)

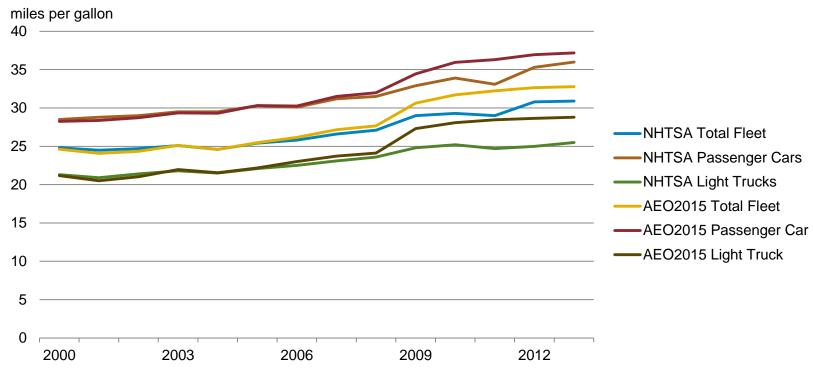
Source: EIA, Marine Fuel Choice for Ocean Going Vessels within Emission Control Areas, http://www.eia.gov/analysis/studies/transportation/marinefuel/



# Light duty vehicle updates impact fuel usage and regional analysis

- Update historical new light-duty vehicle attribute and fuel economy data through 2013
- Update light-duty vehicle stock, sales and travel demand by Census division through 2014
- ZEV mandates
  - Update model to reflect current ZEV mandates and credits

# Light-duty vehicle CAFE compliance



Source: U.S. Department of Transportation, Summary of Fuel Economy Performance, 2014



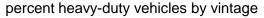
# Heavy duty vehicle updates impact fuel usage and regional analysis

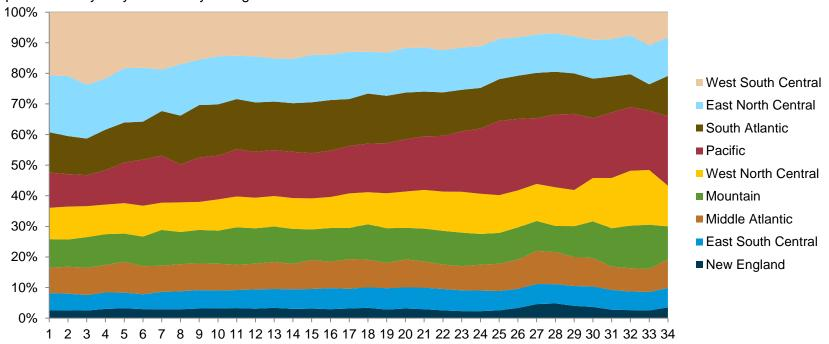
- Update heavy-duty vehicle stock, sales and travel demand by Census division through 2014
- Heavy duty vehicle model updates
  - New technologies
  - Expand and realign compliance classifications from 13 to 20 (including trailers)
  - Restructure industrial output categories

#### Side case

- Phase 2 of the MDV/HDV GHG and fuel efficiency standards
  - Still trying to determine how to handle trailers in model
  - Will be reaching out to the EPA to discuss drive cycle changes

### Percent diesel heavy duty vehicles on road by Census division

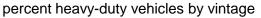


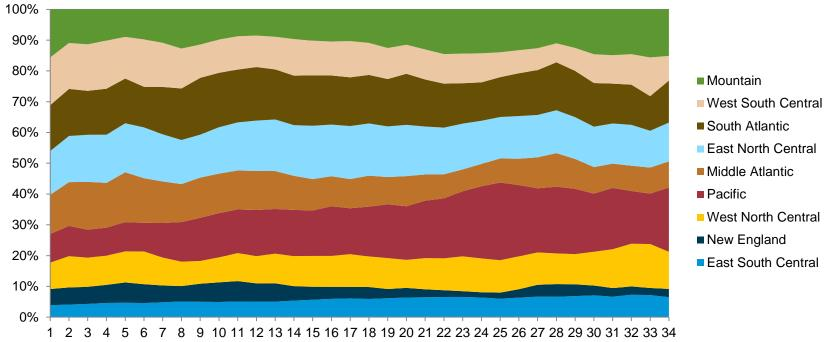


Source: 2014 Polk data



### Percent gasoline heavy duty vehicles on road by Census division





Source: 2014 Polk data



### Comments/discussion

- Pressing suggestions for AEO2016
- Comments or suggestions for AEO2017
  - Contact Transportation Team if interested in taking part in topical Working Group meetings next year

### Discussion/questions

Trisha Hutchins | phone: 202-586-1029

email: patricia.hutchins@eia.gov

Melissa Lynes | phone: 202-586-5192

email: melissa.lynes@eia.gov

**John Maples** | phone: 202-586-1757

email: john.maples@eia.gov

Mark Schipper | phone: 202-586-1136

email: mark.schipper@eia.gov

U.S. Energy Information Administration home page | <a href="www.eia.gov">www.eia.gov</a>

Annual Energy Outlook | www.eia.gov/forecasts/aeo