# **Buildings Working Group Meeting**

AEO2022 debrief and AEO2023 updates















Energy Consumption and Efficiency Modeling Team September 7, 2022 / Virtual

By

Buildings Energy Modeling Group

### Overview

- AEO2022 debrief
- AEO2023
  - Recent legislation and policy assumptions
    - Inflation Reduction Act
    - Infrastructure Investment and Jobs Act
  - COVID-19
  - Modeling updates
  - Historical updates
- Upcoming projects
- Discussion

September 7, 2022



# AEO2022 debrief



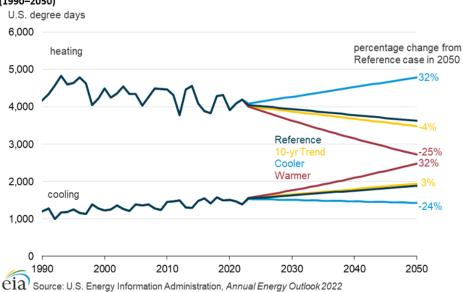
## AEO2022 highlights

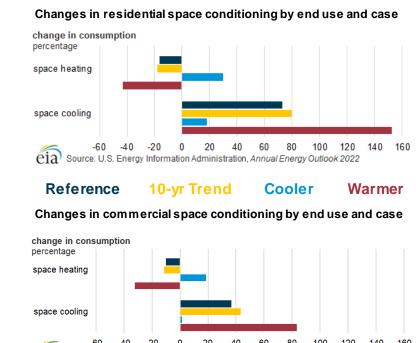
- Published Issues in Focus
  - Alternative Weather Assumptions
  - Extended and Sunset Tax Credit cases
- Updated miscellaneous electric loads (MELs)
  - Based on <u>Analysis and Representation of Miscellaneous Electric Loads in NEMS</u> report
  - New and disaggregated residential and commercial end uses
- Adjusted incentives for renewable distributed generation and end-use equipment to reflect extensions provided by the Consolidated Appropriations Act, 2021

## AEO2022: Alternative Weather Assumptions

U.S. degree day projections, Reference case and alternative weather assumption cases (1990–2050)

Figure 1. U.S. degree day projections, Reference case and alternative weather assumption cases (1990–2050)





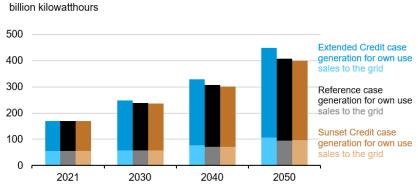
Source: U.S. Energy Information Administration, Annual Energy Outlook 2022

Annual Energy Outlook 2022: Alternative Weather Assumptions



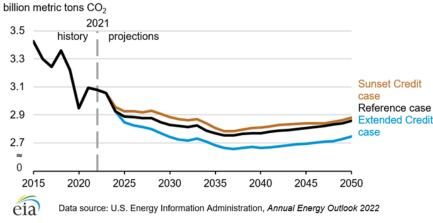
#### AEO2022: Extended and Sunset Tax Credits

#### On-site electricity generation among select end-use sectors, Reference and Extended and Sunset Tax Credit cases (2021–2050)



Data source: U.S. Energy Information Administration, Annual Energy Outlook 2022

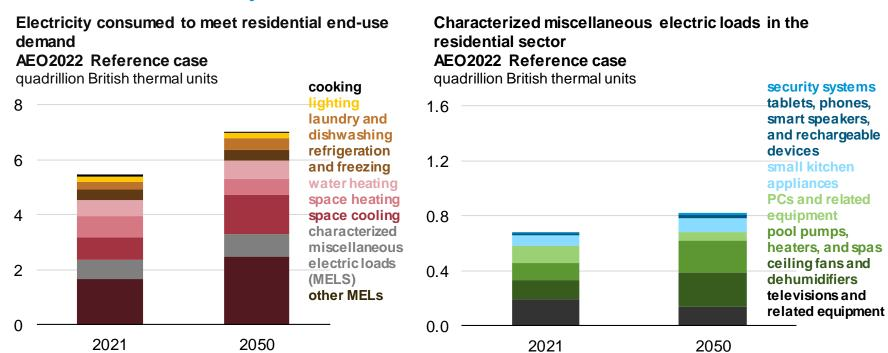
### Buildings and industrial energy-related emissions, Reference and Extended and Sunset Tax Credit cases (2015–2050)



Annual Energy Outlook 2022: Extended and Sunset Tax Credit Cases



### Residential electricity use and miscellaneous electrical loads



Data source: U.S. Energy Information Administration, Annual Energy Outlook 2022

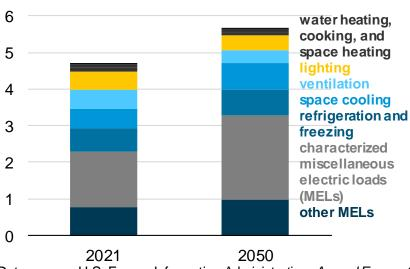
Note: The other MELs category includes aggregated energy use for end uses not explicitly characterized in the right-hand chart, as well as unspecified electricity consumption.



### Commercial electricity use and miscellaneous electrical loads

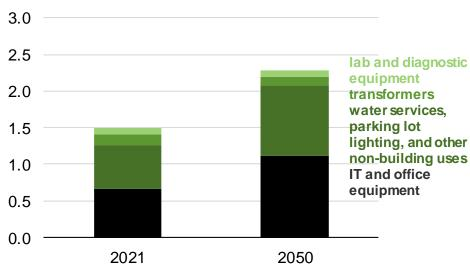
# Electricity consumed to meet commercial end-use demand AEO2022 Reference case

quadrillion British thermal units



# Characterized miscellaneous electric loads in the commercial sector AEO2022 Reference case

quadrillion British thermal units

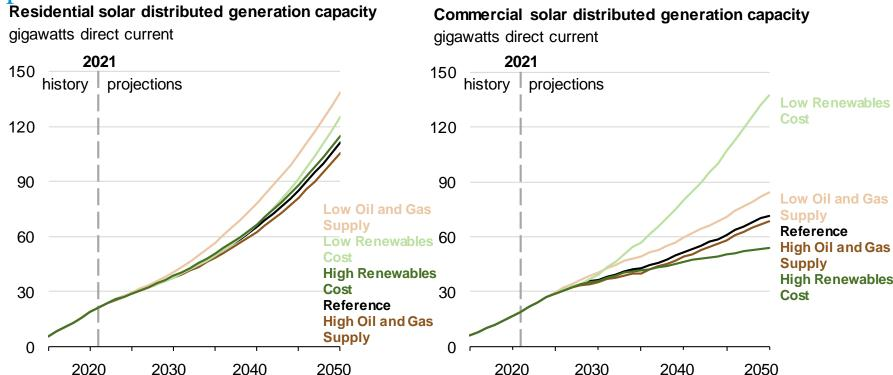


Data source: U.S. Energy Information Administration, Annual Energy Outlook 2022

Note: The other MELs category includes aggregated energy use for end uses not explicitly characterized in the right-hand chart, as well as unspecified electricity consumption.



# Solar photovoltaic capacity varies with equipment costs and fuel prices



Data source: U.S. Energy Information Administration, Annual Energy Outlook 2022



# AEO2023 (and beyond)



# Recent legislation and policy assumptions

#### Inflation Reduction Act

- Extension and modification of energy credit (IRS 48): extend renewables and combined heat and power investment tax credits
- Residential clean energy credit: extend renewables and combined-heat-and-power investment tax credits
- Extension, increase, and modification of new energy efficient home credit (IRS 45L): extend tax credits for high efficiency residential housing packages (new construction)
- Extension, increase, and modification of nonbusiness energy property credit (IRS 25C): extend residential energy efficiency tax credits
- Cost recovery for qualified facilities, qualified property, and grid improvement property: extend Modified Accelerated Cost Recovery System (MACRS) for modeled end-use equipment

# Recent legislation and policy assumptions

- Inflation Reduction Act (continued)
  - Home Owner Managing Energy Savings (HOMES) Rebates: investigate whole-home retrofit savings potential
  - High-Efficiency Electric Home Rebate Program: investigate what share of homes and equipment qualifies
  - Assistance for Latest and Zero Building Energy Code Adoption: investigate potential affects on regional building energy code adoption
  - Energy efficient commercial buildings deduction (IRS 179D): investigate potential impact on building code compliance in new construction and heating and cooling energy use

# Recent legislation and policy assumptions (continued)

- Infrastructure Investment and Jobs Act
  - Cost-Effective Codes Implementation for Efficiency and Resilience: investigate potential affects on regional building energy code adoption
  - Broadband Equity, Access, and Deployment Program: consider modifying future MELs penetration
- Incorporate new federal energy efficiency standard rulemakings if and when finalized.
- Identify any new ENERGY STAR specifications for major end-use equipment and MELs.

### COVID-19

- Historical data from ElA's State Energy Data System (SEDS) through 2020 and ElA's Monthly Energy Review (MER) through 2021
- Near-term consumption from EIA's Short-Term Energy Outlook (STEO) forecasts
- Updated macroeconomic projections from IHS Markit (including housing starts and commercial floorspace builds)

### AEO2023 lighting, commercial refrigeration and ventilation update

Draft- do not cite

Performance/Cost Characteristics » Residential General Service LED Lamps (60 Watt Equivalent)

	2015	2020 2022					2023 <sup>2</sup> 2030		2040		2050		
DATA	Installed Stock Average	Installed Stock Average	Low	Typical	High	ENERGY STAR <sup>1</sup>	Standard	Typical	High	Typical	High	Typical	High
Lamp Wattage	9	9	10	9	8	10	18	7	7	6	5	5	4
Lamp Lumens	656	803	800	800	800	800	800	800	800	800	800	800	800
Lamp Efficacy (lm/W)	75	87	80	90	100	80.0	45.0	109	121	139	154	161	179
CRI	81	85	80	81	90	80	N/A	81	90	81	90	81	90
Correlated Color Temperature (CCT)	2700	2700	2700	2700	2700	2700	N/A	2700	2700	2700	2700	2700	2700
Average Lamp Life (1000 hrs)	25	21	15	14	18	15.0	N/A	14	18	14	18	14	18
Annual Operating Hours (hrs/yr)	7	657	$\sqrt{\Lambda}$	657	657		N/A	557	657			7/	657
Lamp Price (2022\$)	53			3.9	,	ş	N/A	3.23	4.39		: 5		3.33
Lamp Cost (2022\$/klm)	63	5.68	/ /	- \9	\$6.65	ş	N/A	1.04	ر ا کر	\	: 3	V V	17
Labor Cost (2022\$/hr)	\$0.00	\$0.00	\$0.00	\$0.00	\$0.00	\$0.00	N/A	φυ.υυ	\$0.00	\$0.00	\$0.00	\$0.00	\$0.00
Labor Installation (hr)	0.0	0.0	0.0	0.0	0.0	0.0	N/A	0.0	0.0	0.0	0.0	0.0	0.0
Total Installed Cost (2022\$/klm)	\$13.53	\$4.56	\$6.20	\$3.92	\$5.32	\$6.20	N/A	\$3.23	\$4.39	\$2.84	\$3.86	\$2.46	\$3.33
Annual Maintenance Cost (2022\$)	\$0.35	\$0.15	\$0.27	\$0.18	\$0.19	\$0.27	N/A	\$0.15	\$0.16	\$0.13	\$0.14	\$0.11	\$0.12
Total Installed Cost (2022\$/klm)	\$20.63	\$5.68	\$7.75	\$4.90	\$6.65	\$7.75	N/A	\$4.04	\$5.49	\$3.56	\$4.83	\$3.07	\$4.17
Annual Maintenance Cost (2022\$/klm)	\$0.54	\$0.18	\$0.34	\$0.22	\$0.24	\$0.34	N/A	\$0.18	\$0.20	\$0.16	\$0.17	\$0.14	\$0.15

- Criteria outlined in ENERGY STAR® Program Requirements Product Specification for Lamps (Light Bulbs): Eligibility Criteria Version 2.1 (Published June, 2017, Revised June 2020)
- In April 2022, DOE codified into Code of Federal Regulations the 45 Im/W backstop requirement for general service lamps that Congress prescribed in the Energy Policy and
  Conservation Act. The new minimum efficacy requirements go into effect for manufacture and import in January 2023, and for retail and distribution in July 2023. All LED
  lighting products exceed the new minimum efficacy standards.

17

Will be published to <a href="https://www.eia.gov/analysis/studies/buildings/equipcosts/">https://www.eia.gov/analysis/studies/buildings/equipcosts/</a>



## Historical updates

- Update sectoral energy consumption by fuel.
  - State Energy Data System (SEDS) and Monthly Energy Review (MER)
  - Short-Term Energy Outlook (STEO)
- Incorporate the National Oceanic and Atmospheric Administration's (NOAA)
  latest historical heating and cooling degree day weather data (and forecast).
- Calibrate new residential heating equipment shares and average household square footage based on U.S. Census Bureau data.
- Revise historical distributed generation capacity, solar photovoltaic costs and characteristics, and combined-heat-and-power generation.
- Continue to refine historical (and projected) impacts of utility energy efficiency incentives.



# EIA Energy Consumption Survey updates

- 2018 Commercial Buildings Energy Consumption Survey (CBECS)
  - Building characteristics data tables and microdata has been released; preliminary consumption and expenditure data will be released later this month. We will likely release final data in December 2022.
  - Data will be in AEO2024 at the earliest.
  - The 2018 CBECS does not capture long-term changes in commercial consumption caused by the pandemic (e.g., remote work, ventilation consumption); the AEO will capture such effects at the sector level from historical data and STEO forecasts.
- 2020 Residential Energy Consumption Survey (RECS)
  - National and state-level tables and the preliminary housing characteristics public-use microdata file are now available.
  - National and state-level consumption and expenditures data will be released early Spring 2023.
  - Data will be in AEO2024 at the earliest.
  - <u>2020 Residential Energy Consumption Survey (RECS) Webinar</u> on September 14 at 1pm ET



## Upcoming projects

- Update technology cost and characteristics for space heating and cooling, water heating, cooking, and residential appliances.
- Investigate modeling of storage technologies for buildings.
- Identify ways in which we can use the residential and commercial models to analyze various types of buildings-related electrification.

18

# 2022 ACEEE Summer Study on Energy Efficiency in Buildings: Modeling Electrification in Buildings using NEMS

Category	Model assumptions	NEMS modeling elements					
Technology	Improved efficiency	Technology characteristics					
		Miscellaneous electric loads (MELs)					
		characteristics					
		Distributed generation (DG) and combined-					
		heat-and-power (CHP) characteristics					
		Building envelope characteristics					
	Reduced equipment or installation costs	Technology, DG/CHP characteristics					
	New technology options	Technology, MELs, DG/CHP characteristics					
	Fuel switching	Technology characteristics					
Policy	Future energy efficiency standards	Technology, MELs, DG/CHP characteristics					
	Building energy codes	Building envelope characteristics					
	Utility energy efficiency rebates	Technology, DG/CHP characteristics					
	Federal tax credits	Technology, DG/CHP, building envelope					
		characteristics					
Behavior	Consumer purchase behavior	Decision parameters					
	Consumer preferences for upfront versus	Decision parameters					
	operating costs						
	Responses to increasing fuel prices	Price elasticities					

Data source: Modeling the Effects of Electrification in Buildings Using the National Energy Modeling System



### View our data online

 Interactive graphs available as part of our online data table browser

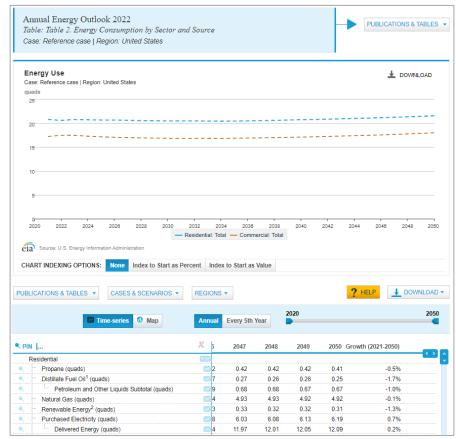
www.eia.gov/outlooks/aeo/data/browser

 Excel spreadsheets for Reference and side cases

www.eia.gov/outlooks/aeo/tables ref.php
www.eia.gov/outlooks/aeo/tables side xls.php

Buildings-specific chart highlights

www.eia.gov/outlooks/aeo/pdf/AEO2022 Char tLibrary Buildings.pdf



# Questions or comments?



# For more buildings information

**Kevin Jarzomski** | phone: 202-586-3208

email: <u>kevin.jarzomski@eia.gov</u>

Courtney Sourmehi | phone: 202-586-0022

email: <a href="mailto:courtney.sourmehi@eia.gov">courtney.sourmehi@eia.gov</a>

Rosalie Dubberke | phone: 202-586-1926

email: rosalie.dubberke@eia.gov

**Travis Freidman** | phone: 202-586-7493

email: <u>travis.freidman@eia.gov</u>

**Erin Boedecker** | phone: 202-586-4791

Team Lead | email: erin.boedecker@eia.gov



#### For more information

U.S. Energy Information Administration homepage | www.eia.gov

Buildings Working Group materials | www.eia.gov/outlooks/aeo/workinggroup/buildings

Today in Energy | www.eia.gov/todayinenergy

Annual Energy Outlook | www.eia.gov/aeo

Short-Term Energy Outlook | www.eia.gov/steo

State Energy Data System | www.eia.gov/state/seds

Monthly Energy Review | www.eia.gov/mer

Residential Energy Consumption Survey | www.eia.gov/recs

Commercial Building Energy Consumption Survey | www.eia.gov/cbecs

International Energy Portal | www.eia.gov/international



# Bonus slides



# Buildings energy data and modeling resources

#### Use our data, reports, and studies

2020 Residential Energy Consumption Survey (RECS) 2018 Commercial Buildings Energy Consumption Survey (CBECS) Repository of buildings reports and studies

#### Read our analyses

Annual Energy Outlook 2022 (AEO2022)
Annual Energy Outlook 2022: Alternative Weather Assumptions
Annual Energy Outlook 2022: Extended and Sunset Tax Credit Cases

#### Learn about our assumptions

National Energy Modeling System (NEMS) documentation
Assumptions to the Annual Energy Outlook 2022
Updated Buildings Sector Appliance and Equipment Costs and Efficiency (updates in progress)
Analysis and Representation of Miscellaneous Electric Loads (MELs) in NEMS
Modeling Distributed Generation in the Buildings Sectors

#### Contact our staff

RECS/CBECS: eiainfoconsumption&efficiency@eia.gov AEO/NEMS: eiainfoconsumption&efficiencyoutlooks@eia.gov Source: https://www.eia.gov/consumption/workshop/resources.php

