Form Approval
OMB No.: 1905-0145
Expires: 11/30/2002



U.S. Department of Energy

Commercial Buildings Energy Consumption Survey for 1999

BUILDING QUESTIONNAIRE

TABLE OF CONTENTS

Section A. Building Size and Age Square Footage Floors 8 Year Constructed 9 5 Section B. Principal Building Activity Building Activity or Activities 10 Specific Building Activity
Square Footage 5 Floors 8 Year Constructed 9 Section B. Principal Building Activity Building Activity or Activities 10 Specific Building Activity 13 Building Capacities 20 Multibuilding Complex Information 22 Section C. Occupancy and Operating Hours Government Ownership 25 Number of Occupants 25 Building Ownership 27 Vacant Space 27 Hours in Use 27 Employees 29 Section D. Energy Sources, End Uses, and Equipment Energy Sources 32 Heating Sources 35 Heating Equipment 37 Cooling Sources 40 Cooling Equipment 41 Heating/Cooling System Conservation Features 44
Floors
Section B. Principal Building Activity Building Activity or Activities
Building Activity or Activities 10 Specific Building Activity 13 Building Capacities 20 Multibuilding Complex Information 22 Section C. Occupancy and Operating Hours Government Ownership 25 Number of Occupants 25 Building Ownership 27 Vacant Space 27 Hours in Use 27 Employees 29 Section D. Energy Sources, End Uses, and Equipment Energy Sources 32 Heating Sources 35 Heating Equipment 37 Cooling Sources 40 Cooling Equipment 41 Heating/Cooling System Conservation Features 44
Building Activity or Activities 10 Specific Building Activity 13 Building Capacities 20 Multibuilding Complex Information 22 Section C. Occupancy and Operating Hours Government Ownership 25 Number of Occupants 25 Building Ownership 27 Vacant Space 27 Hours in Use 27 Employees 29 Section D. Energy Sources, End Uses, and Equipment Energy Sources 32 Heating Sources 35 Heating Equipment 37 Cooling Sources 40 Cooling Equipment 41 Heating/Cooling System Conservation Features 44
Specific Building Activity 13 Building Capacities 20 Multibuilding Complex Information 22 Section C. Occupancy and Operating Hours Government Ownership 25 Number of Occupants 25 Building Ownership 27 Vacant Space 27 Hours in Use 27 Employees 29 Section D. Energy Sources, End Uses, and Equipment Energy Sources 32 Energy Sources 33 Heating Sources 35 Heating Equipment 37 Cooling Sources 40 Cooling Equipment 41 Heating/Cooling System Conservation Features 44
Building Capacities 20 Multibuilding Complex Information 22 Section C. Occupancy and Operating Hours Government Ownership 25 Number of Occupants 25 Building Ownership 27 Vacant Space 27 Hours in Use 27 Employees 29 Section D. Energy Sources, End Uses, and Equipment Energy End Uses 32 Energy Sources 33 Heating Sources 35 Heating Equipment 37 Cooling Sources 40 Cooling Equipment 41 Heating/Cooling System Conservation Features 44
Section C. Occupancy and Operating Hours Government Ownership 25 Number of Occupants 25 Building Ownership 27 Vacant Space 27 Hours in Use 27 Employees 29 Section D. Energy Sources, End Uses, and Equipment Energy Sources 32 Energy Sources 33 Heating Sources 35 Heating Equipment 37 Cooling Sources 40 Cooling Equipment 41 Heating/Cooling System Conservation Features 44
Section C. Occupancy and Operating Hours Government Ownership
Government Ownership 25 Number of Occupants 25 Building Ownership 27 Vacant Space 27 Hours in Use 27 Employees 29 Section D. Energy Sources, End Uses, and Equipment 32 Energy End Uses 33 Heating Sources 35 Heating Equipment 37 Cooling Sources 40 Cooling Equipment 41 Heating/Cooling System Conservation Features 44
Government Ownership 25 Number of Occupants 25 Building Ownership 27 Vacant Space 27 Hours in Use 27 Employees 29 Section D. Energy Sources, End Uses, and Equipment 32 Energy End Uses 33 Heating Sources 35 Heating Equipment 37 Cooling Sources 40 Cooling Equipment 41 Heating/Cooling System Conservation Features 44
Number of Occupants 25 Building Ownership 27 Vacant Space 27 Hours in Use 27 Employees 29 Section D. Energy Sources, End Uses, and Equipment Energy End Uses 32 Energy Sources 33 Heating Sources 35 Heating Equipment 37 Cooling Sources 40 Cooling Equipment 41 Heating/Cooling System Conservation Features 44
Building Ownership 27 Vacant Space 27 Hours in Use 27 Employees 29 Section D. Energy Sources, End Uses, and Equipment Energy End Uses 32 Energy Sources 33 Heating Sources 35 Heating Equipment 37 Cooling Sources 40 Cooling Equipment 41 Heating/Cooling System Conservation Features 44
Vacant Space 27 Hours in Use 27 Employees 29 Section D. Energy Sources, End Uses, and Equipment Energy End Uses 32 Energy Sources 33 Heating Sources 35 Heating Equipment 37 Cooling Sources 40 Cooling Equipment 41 Heating/Cooling System Conservation Features 44
Hours in Use
Section D. Energy Sources, End Uses, and Equipment Energy End Uses 32 Energy Sources 33 Heating Sources 35 Heating Equipment 37 Cooling Sources 40 Cooling Equipment 41 Heating/Cooling System Conservation Features 44
Section D. Energy Sources, End Uses, and Equipment Energy End Uses
Energy End Uses 32 Energy Sources 33 Heating Sources 35 Heating Equipment 37 Cooling Sources 40 Cooling Equipment 41 Heating/Cooling System Conservation Features 44
Energy End Uses 32 Energy Sources 33 Heating Sources 35 Heating Equipment 37 Cooling Sources 40 Cooling Equipment 41 Heating/Cooling System Conservation Features 44
Energy Sources. 33 Heating Sources. 35 Heating Equipment 37 Cooling Sources. 40 Cooling Equipment 41 Heating/Cooling System Conservation Features 44
Heating Sources 35 Heating Equipment 37 Cooling Sources 40 Cooling Equipment 41 Heating/Cooling System Conservation Features 44
Heating Equipment 37 Cooling Sources 40 Cooling Equipment 41 Heating/Cooling System Conservation Features 44
Cooling Sources
Cooling Equipment
Heating/Cooling System Conservation Features
Water Heating Equipment
Cooking Sources 47
Manufacturing Sources
Electricity Generation Sources
Electricity/Natural Gas Purchasing54
Bottled Gas/LPG/Propane Usage 55
Wood Usage55
Section E. Miscellaneous Equipment
Specialized Space Use 57
Medical Equipment 57
Refrigeration 58
Computers
Office Equipment61
Lighting 63
Lighting Conservation Features
Windows
Section F Electricity Usage 68

Section G.	Natural Gas Usage	76
Section H.	Fuel Oil Usage	85
Section I.	District Steam Usage	93
Section J.	District Hot Water Usage	102

ABOUT THIS QUESTIONNAIRE

Background

The 1999 Commercial Buildings Energy Consumption Survey (CBECS) was administered as a computer-assisted telephone interview (CATI) that was programmed using Blaise software. Past CBECS interviews have been administered in-person, and relied heavily on the use of "hand cards," which listed response categories for certain questions to make it easier for the respondent to choose an answer. Since these proved to be valuable, an attempt was made in 1999 to mail each respondent a "Question Reference Guide" and a set of worksheets. The "Question Reference Guide" was similar to the "hand cards" and the worksheets contained questions for which some research might be necessary, such as the square footage of the building, types of equipment, and energy consumption. Before entering the main questionnaire, the respondent was asked which of these materials they had completed, and questions in the main questionnaire were then worded accordingly, based on which materials were completed.

How to Use This Document

If there is no arrow on a response choice and no routing instructions immediately following the question, go to the next question.

Boxes contain routing information or re-coding information that was done automatically by the Blaise program and was transparent to the interviewer. When you come to a box, follow the instructions for routing. **Do not skip over boxes!**

Boxes with double-line borders are termination boxes. The interview is complete when one of these is reached.

Questions in a dashed-line box are questions that are grouped together (unfolding questions or follow-up percentage questions, for example).

{Words in brackets} are text that was automatically substituted in the question by Blaise. Brackets <u>did not</u> appear on the screen. The substitution text may be either an answer from a previous question (such as the square footage figure) or data from an external file (such as 1995 data) or alternate phrasing for a question. In this latter case, more than one phrase appears in brackets, separated by "/". Blaise automatically chose the most appropriate phrase for the question in these cases. Because of the limitations of this paper document, the conditions for each of these fills are not given.

Words in italics are text that may or may not have appeared for the question. The Blaise program displayed this text when appropriate (for example, text referencing the worksheets and/or "Question Reference Guide" would only appear when the respondent had those materials in front of them).

SAS VARIABLES appear as white on black. For questions for which there could be only one answer (mutually exclusive categories), these appear next to the question number and the codes for the answer categories are shown in the body of the question.

Verification Questions and "Check All That Apply" questions are shown as black on grey. Verification questions are questions that were just used as a check and were not used in the final database. "Check All That Apply" questions contain the SAS variables within the body of the question, and in these cases, each SAS variable has response categories of "Yes" or "No."

In the routing instructions, if square brackets follow a box number (→ BOX 21 [01]), this is the line number to go to in the box. In many cases, this shows which category a variable was automatically coded into by Blaise.

DK stands for either "Don't Know" or "Refused." If there are no specific routing instructions given for DK, the path was the same as if an answer was given.

Instructions that say, for example, "Enter a numeric value between 1 and 999" were not seen on the screen. This instruction appears in this document just to indicate what the acceptable ranges were.

Other Screen Conventions

TEXT IN UPPERCASE was not intended to be read aloud to the respondent.

[WORDS IN SQUARE BRACKETS] are interviewer notes or optional text that appeared on the question screen.

There was a header on each question screen which included the building name, address, and description. When [READ FROM ABOVE] appears within a question, the interviewers were instructed to insert enough information from this header to clearly identify the building.

On screens that the instruction [** PROBE **] appeared, interviewers were instructed to probe for an answer if the respondent was unsure or did not know the answer. If this instruction did <u>not</u> appear on the screen, it was important that they <u>not</u> probe, because in these cases there were follow-up questions designed to guide the respondent to an approximate answer.

A-1. SQFT7

Please refer to Worksheet 1, that's the green worksheet, for some of the next questions.

What is the gross or total square footage of all the space in this building, both finished and unfinished, including: basements, indoor parking levels, hallways, lobbies, stairways, and elevator shafts? *This number is found in Box 1.*

[** VERIFY NUMBER DIGIT BY DIGIT **]

[IF ASKED: Total square footage = Length of building multiplied by width of building.]

Enter a numeric value between 1 and 999999999:

1-999999999

DK and have "Question Reference Guide"

→ A-2

DK and don't have "Question Reference Guide"

→ A-3

BOX 1

Is the square footage greater than 1,000?

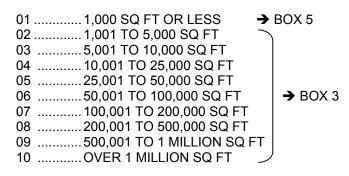
Yes → BOX 2 No → BOX 5

A-2. SQFTC7

I understand that it may be difficult to give an exact figure for square footage. However, the size of your building is very important in helping understand the building's use of energy.

Please turn to Reference 1 in the bright orange Question Reference Guide, which has ten categories ranging from "one thousand square feet or less" to "over one million square feet". Which category best describes the total gross square footage in this building? There are tips provided to help you estimate your building's size.

[IF RESPONDENT GIVES THE CATEGORY CODE, VERIFY THE RESPONSE BY READING THE FULL ANSWER.]



DK → A-17

Page 6

A-3. SQFT257

"UNFOLDING SQUARE FOOTAGE CATEGORY"

I understand that it may be difficult to give an exact figure for square footage. However, the size of your building is very important in helping understand the building's use of energy.

Thinking of a book or music superstore, which is about twenty-five thousand square feet, would you say that your building is smaller than, about the same as, or larger than twenty-five thousand square feet?

```
1 ...... SMALLER → A-4
2 ..... SAME SIZE → BOX 2 [04]
3 ..... LARGER → A-7
```

A-4. SQFT107

Thinking of a large family restaurant, which is about ten thousand square feet, would you say that your building is smaller than, about the same as, or larger than ten thousand square feet?

```
1 ......SMALLER → A-5
2 .....SAME SIZE → BOX 2 [03]
3 .....LARGER → BOX 2 [04]
```

A-5. SQFT57

Thinking of a fast food restaurant, which is about five thousand square feet, would you say that your building is smaller than, about the same as, or larger than five thousand square feet?

```
1 ......SMALLER → A-6
2 .....SAME SIZE → BOX 2 [02]
3 .....LARGER → BOX 2 [03]
```

A-6. SQFTONE7

Thinking of a building twice the size of a two car garage, which is about one thousand square feet, would you say that your building is smaller than, about the same as, or larger than one thousand square feet?

```
1 ......SMALLER → BOX 5
2 .....SAME SIZE → BOX 5
3 .....LARGER → BOX 2 [02]
```

DK TO ANY ONE OF THESE UNFOLDING QUESTIONS → A-17

A-7. SQFT507

Thinking of a supermarket, which is about fifty thousand square feet, would you say that your building is smaller than, about the same as, or larger than fifty thousand square feet?

```
1 ......SMALLER → BOX 2 [05]
2 .....SAME SIZE → BOX 2 [05]
3 .....LARGER → A-8
```

A-8. SQFT1007

Thinking of a large discount department store, which is about one hundred thousand square feet, would you say that your building is smaller than, about the same as, or larger than one hundred thousand square feet?

```
1 ......SMALLER → BOX 2 [06]
2 .....SAME SIZE → BOX 2 [06]
3 .....LARGER → A-9
```

A-9. SQFT2007

Thinking of a three level department store, which is about two hundred thousand square feet, would you say that your building is smaller than, about the same as, or larger than two hundred thousand square feet?

```
1 ...... SMALLER → BOX 2 [07]
2 ...... SAME SIZE → BOX 2 [07]
3 ......LARGER → A-10
```

A-10. SQFT5007

Thinking of a professional basketball arena, which is about five hundred thousand square feet, would you say that your building is smaller than, about the same as, or larger than five hundred thousand square feet?

```
1 ....... SMALLER → BOX 2 [08]
2 ...... SAME SIZE → BOX 2 [08]
3 ......LARGER → A-11
```

A-11. SQFTMIL7

Thinking of a skyscraper, which is about one million square feet, would you say that your building is smaller than, about the same as, or larger than one million square feet?

```
1 ...... SMALLER → BOX 2 [09]
2 ...... SAME SIZE → BOX 2 [09]
3 ...... LARGER → BOX 2 [10]
```

BOX 2

SQFTC7

Auto-code square footage category. If the previous question was part of the "unfolding" category, the numeric code that was given in brackets is the auto-coded square footage category.

01 1,000 SQ FT OR LESS)
02 1,001 TO 5,000 SQ FT	
03 5,001 TO 10,000 SQ FT	
04 10,001 TO 25,000 SQ FT	
05 25,001 TO 50,000 SQ FT	→ BOX
06 50,001 TO 100,000 SQ FT	
07 100,001 TO 200,000 SQ FT	
08 200,001 TO 500,000 SQ FT	
09 500,001 TO 1 MILLION SQ FT	
10 OVER 1 MILLION SQ FT	ノ

BOX 3

Is the building from the longitudinal sample and was the square footage category reported in 1995?

Yes → BOX 4 No → A-17

BOX 4

Is the building in a larger or smaller square footage category than in 1995, or is it in the same category?

Larger → A-12 Smaller → A-14 Same → A-17

A-12. ONLYBLD7

It was recorded in 1995 that the square footage was smaller than this. Does this square footage include only the building [READ FROM ABOVE]?

1 YES → A-13 2 NO → A-16

DK → A-13

A-13. ANYADD7

Have there been any additions to this building since 1995?

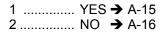
1 YES → A-17 2 NO → A-17

SECTION A

Page 8

A-14. ALLBLD7

It was recorded in 1995 that the square footage was larger than this. Does this square footage include the entire building [READ FROM ABOVE]?



DK → A-15

A-15. ANYDEM7

Was part of this building demolished since 1995?

A-16. SQFTREV7

For this study, we are focusing on the building [READ FROM ABOVE]. What is the square footage <u>for this building?</u>

[** VERIFY NUMBER DIGIT BY DIGIT **]

Enter a numeric value between 1 and 999999999:

1000 or less → BOX 5 Over 1000 → A-17

DK → A-17

BOX 5

Since this study is of buildings that are more than one thousand square feet, this interview is complete. Thank you for your time and help.

[CLICK ON FORMS, EXIT]

A-17. NFLOOR7

How many floors are in the tallest section of the building, including basements, parking levels, or any other floors below ground level? *This number is found in Box 2 [on Worksheet 1].*

[** PROBE **]

Enter a numeric value between 1 and 999:

A-18. YRCON7

What year was this building constructed? If there have been major additions, give the year the <u>largest portion</u> was completed. *This is found in Box 3 [on Worksheet 1].*

Enter a numeric value between 1600 and 2000: _____

```
1600-1998 → SECTION B
1999 → A-20
2000 → BOX 6
```

DK → A-19

A-19. YRCONC7

Which of the following ranges best describes when this building was constructed...

```
01 .......Before 1920,
02 .......1920 to 1945,
03 ......1946 to 1959,
04 ......the 60's,
05 ......the 70's,
06 ......the 80's,
07 .....1990 to 1995, or
08 ......1996 to 1999?
09 ......[IF VOLUNTEERED] 2000 → BOX 6
```

DK → SECTION B

BOX 6

Since this study is of buildings that were open for occupancy before January 2000, this interview is complete. Thank you for your time and help.

[CLICK ON FORMS, EXIT]

A-20. MONCON7

In what month of 1999 was the building first ready for occupancy?

```
01 ......JANUARY
01 .....FEBRUARY
01 .....MARCH
02 .....MAY
02 .....MAY
03 .....JUNE
03 .....JULY
03 .....AUGUST
03 ....SEPTEMBER
04 .....OCTOBER
04 .....NOVEMBER
04 .....DECEMBER
```

SECTION B. BUILDING ACTIVITY

BOX 7

Is the building from the longitudinal sample <u>and</u> was the building 75 percent or more of a single activity except for "Other" in 1995?

Yes → B-1 No → B-2

B-1. PBA95YN7

It was recorded in 1995 that this building was {1995 activity}. Is it still true that 75 percent or more of the floorspace in the building is used for this purpose?

[** PROBE **]

1 YES → BOX 8 2 NO → B-2

Office/Professional

DK → B-33

BOX 8

Assign activity as the one from 1995, then follow path as shown here.

→ B-8

→ B-19 Warehouse Food Sales or Service **→** B-9 Retail → B-10 Education → B-11 Religious Worship → BOX 13 [12] Public Assembly → B-12 Health Care → B-13 Service → B-14 Lodging → B-15 Public Order and Safety → B-16 Residential → B-17 Industrial/Manufacturing → B-18 Agricultural → B-21 Vacant → B-22

B-2. ONEACT7

The next questions are about how this building is used. Does one single activity account for 75 percent or more of the floorspace in the building [READ FROM ABOVE]?

[** PROBE **]

1 YES → B-3 2 NO → B-4

B-3. ACT7

Please turn to Reference 2 [in the bright orange Question Reference Guide]. Which one of the activities listed accounts for 75 percent or more of the floorspace?

[** PROBE **]


	Office or professional, Warehouse,	_	B-8 B-19
	Food sales or service,	→	B-9
14	 Retail,	→	B-10
15	 Education,	→	B-11
16	 Religious worship,	→	BOX 13 [12]
17	 Public assembly,	→	B-12
18	 Health care,	→	B-13
19	 Service,	→	B-14
	Lodging,	→	B-15
21	 Public order and safety,	→	B-16
22	 Residential,	→	B-17
23	 Industrial or manufacturing,	→	B-18
24	 Agricultural,	→	B-21
25	 Vacant,	→	B-22
26	 Or some other activity?	→	B-24

B-4. ACT17 ACT27 ACT37

DK → B-33

Please turn to Reference 2 [in the bright orange Question Reference Guide]. Which activities occupy the most space in this building? Choose up to three...

[** PROBE **]



B-5. ACT1PCT7

About what percentage of the total space is {first activity given}?

Enter a numeric value between 0 and 100:

SECTION B

Page 12

B-6. ACT2PCT7

About what percentage of the total space is {second activity given}?

Enter a numeric value between 0 and 100: ____

Three activities given → B-7
Only two activities given → BOX 9

B-7. ACT3PCT7

About what percentage of the total space is {third activity given}?

Enter a numeric value between 0 and 100: ____

BOX 9

Determine whether there is an activity with a maximum percent. If so, define that as the activity. If there are two or three equal maximum percentages (or if they are all DK), assign the activity as the most energy intensive one (based on intensities from the 1995 CBECS, in this order from most to least intensive: health care, food sales or service, other, lodging, service, public assembly, public order and safety, office, education, retail, warehouse, religious worship, vacant, industrial/ manufacturing, agricultural, residential). Then follow the path as shown here:

Office/Professional **→** B-8 Food Sales or Service → B-9 → B-10 Retail Education → B-11 → B-12 Public Assembly Health Care → B-13 → B-14 Service → B-15 Lodging Public Order and Safety → B-16 Residential → B-17 Industrial/Manufacturing → B-18 → B-19 Warehouse Agricultural → B-21 Vacant → B-22 Other → B-24 Religious Worship → BOX 13 [12]

B-8. OFFCSP7

For the purposes of this survey, I will include your building in the general category of office.

More specifically, what type of office building is this? Is it...

[** PROBE **]

1	 a bank or other financial institution,	→	вох	13	[02]
2	 a doctor's or dentist's office,	→	BOX	13	[02]
3	 a government office,	→	BOX	13	[02]
4	 a veterinarian's office,	→	BOX	13	[80]
5	 an administrative or professional office building,	→	BOX	13	[02]
6	 a research and development building,	→	BOX	13	[02]
7	 or some other type of office?	→	B-25		

DK → B-33

B-9. FOODSP7

For the purposes of this survey, I will include your building in the general category of food sales or service.

More specifically, what type of food sales or service building is this? Is it...

[** PROBE **]

1 a restaurant, bar, fast food chain, or cafeteria,	→ BOX 13 [15]
2 a grocery store or food market,	→ BOX 13 [06]
3 a gas station with a convenience store,	→ BOX 13 [06]
4 a convenience store,	→ BOX 13 [06]
5 an alcoholic beverage store,	→ BOX 13 [25]
6 or some other type of food sales or service building?	P → B-25

Page 14

B-10. RETLSP7

For the purposes of this survey, I will include your building in the general category of retail.

More specifically, what type of retail building is this? Is it...

[** PROBE **]

02	→ BOX 13 [06] → BOX 13 [06] → BOX 13 [26] → BOX 13 [06] → BOX 13 [26] → BOX 13 [26]
12 a post office or postal center,	→ BOX 13 [26]
 13 a free-standing store such as a department, furniture, clothing, hardware, drugstore, or bookstore, 14 or some other type of retail building? 	→ BOX 13 [25] → B-25

DK → B-33

B-11. EDUCSP7

For the purposes of this survey, I will include your building in the general category of education.

More specifically, what type of education building is this? Is it...

[** PROBE **]

1	 a preschool or daycare,	→	BOX 13 [14]
2	 an elementary, middle school, or high school,	→	BOX 13 [14]
3	 a college or university,	→	BOX 13 [14]
4	 a laboratory,	→	BOX 13 [0	04]
5	 a library or museum,	→	BOX 13 [13]
6	 or some other type of education building?	→	B-25	_

B-12. ASSMSP7

For the purposes of this survey, I will include your building in the general category of public assembly.

More specifically, what type of public assembly building is this? Is it...

[** PROBE **]

01 a theater, cinema, sports arena, casino, or night club,	→ BOX 13 [13]
02 a gymnasium, health club, bowling alley, or other recreational sports facility	, → BOX 13 [13]
03 a social meeting center, meeting hall, or convention center,	→ BOX 13 [13]
04 a library or museum,	→ BOX 13 [13]
05 a transportation terminal,	→ BOX 13 [13]
06 a funeral home,	→ BOX 13 [13]
07 a restaurant, bar, fast food chain, or cafeteria,	→ BOX 13 [15]
08 a broadcasting studio,	→ BOX 13 [13]
09 or some other type of public assembly building?	→ B-25

DK → B-33

B-13. HLTHSP7

For the purposes of this survey, I will include your building in the general category of health care.

More specifically, what type of health care building is this? Is it...

[** PROBE **]

01 a hospital or other inpatient health care building,	→ BOX 13 [16]
02 a doctor's or dentist's office,	→ BOX 13 [02]
03 a clinic or other outpatient health care building,	→ BOX 13 [08]
04 a nursing home, assisted living center, or other residential care building,	→ BOX 13 [17]
05 a mental health institution,	→ BOX 13 [16]
06 an inpatient rehabilitation center,	→ BOX 13 [16]
07 an outpatient rehabilitation center,	→ BOX 13 [08]
08 a veterinarian's office,	→ BOX 13 [08]
09 a laboratory,	→ BOX 13 [04]
10 or some other type of health care building?	→ B-25

Page 16

B-14. SERVSP7

For the purposes of this survey, I will include your building in the general category of service.

More specifically, what type of service building is this? Is it...

[** PROBE **]

 01 an auto service or auto repair shop, 02 a bank or other financial institution, 03 a beauty parlor or barber shop, 04 a car wash, 05 a copy center, 06 a dry cleaner or laundromat, 07 a gas station with a convenience store, 08 a gas station, 09 a kennel, 10 a photo processing shop, 11 a post office or postal center, 12 a store that rents items such as videos, equipment, or vehicles, 13 a repair shop, 14 a gymnasium, health club, bowling alley, or other recreational sports facility, 15 a restaurant, bar, fast food chain, or cafeteria, 16 an indoor parking garage 	→ BOX 13 [26] → BOX 13 [02] → BOX 13 [26] → BOX 13 [25] → BOX 13 [15] → BOX 11
17 or some other type of service building?	→ B-25

DK → B-33

B-15. LODGSP7

For the purposes of this survey, I will include your building in the general category of lodging.

More specifically, what type of lodging building is this? Is it...

[** PROBE **]

01 a hotel,	→ BOX 13 [18]
02 a motel, inn, or resort	→ BOX 13 [18]
03 a retirement home,	→ BOX 13 [18]
04 a shelter, orphanage, or children's home,	→ BOX 13 [18]
05 a convent or monastery,	→ BOX 13 [18]
06 a dormitory, fraternity, or sorority,	→ BOX 13 [18]
07 a nursing home, assisted living center, or other residential care building,	→ BOX 13 [17]
08 a half-way house,	→ BOX 13 [18]
09 a prison,	→ BOX 13 [07]
10 or some other type of lodging?	→ B-25

B-16. ORDRSP7

For the purposes of this survey, I will include your building in the general category of public order and safety.

More specifically, what type of public order and safety building is this? Is it...

[** PROBE **]

1 a jail, reformatory, or penitentiary, 2 a courthouse or probation office, 3 a fire or police station, 4 a half-way house, 5 or some other type of public order and safety building? → B-25	[07] [07]
--	--------------

DK → B-33

B-17. RESDSP7

For the purposes of this survey, I will include your building in the general category of residential.

More specifically, what type of residential building is this? Is it...

[** PROBE **]

01	a hotel,	→ BOX	13 [18]
02	a motel, inn, or resort	→ BOX	13 [18]
03	a retirement home,	→ BOX	13 [18]
04	a shelter, orphanage, or children's home	→ BOX	13 [18]
05	a convent or monastery,	→ BOX	13 [18]
06	a dormitory, fraternity, or sorority,	→ BOX	13 [18]
07	a nursing home, assisted living center, or other residential care building,	→ BOX	13 [17]
	a half-way house,	→ BOX	13 [18]
09	or some other type of residential building?	→ BOX	10

DK → BOX 10

B-18. WARECHK7

Is this building used primarily as a warehouse or distribution center?

SECTION B

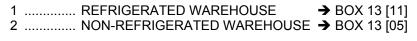
Page 18

B-19. WARESP7

For the purposes of this survey, I will include your building in the general category of warehouse.

Is this a refrigerated or non-refrigerated warehouse?

[** PROBE **]



DK → B-33

B-20. INDRET7

Is any of the space in this building used for retail sales of the products that are made here?

[** PROBE **]

DK → BOX 10

B-21. AGRRET7

Is any of the space in this building used for retail sales of the products that are grown here?

[** PROBE **]

DK → BOX 10

B-22. VACUSE7

Was the vacant space used for or intended to be used for either agricultural, industrial, manufacturing, or residential purposes or as a parking garage?

DK → B-23

B-23. ALLVAC7

Is this building completely vacant?

B-24. OTHRSP7

For the purposes of this survey, I will include your building in the general category of other types of buildings.

More specifically, what type of other building is this? Is it...

[** PROBE **]

01 an airplane hangar, 02 a crematorium, 03 a funeral home, 04 a laboratory,	→ BOX 13 [91] → BOX 13 [91] → BOX 13 [13] → BOX 13 [04]
05 an indoor parking garage,	→ BOX 11
06 a transportation terminal,	→ BOX 13 [13]
07 a veterinarian's office,	→ BOX 13 [08]
08 a broadcasting studio,	→ BOX 13 [13]
09 a gymnasium, health club, bowling alley, or other	
recreational sports facility,	→ BOX 13 [13]
10 a theater, cinema, sports arena, casino, or night club,	→ BOX 13 [13]
11 an agricultural building with some retail space,	→ BOX 13 [91]
12 a manufacturing or industrial building with some retail space 13 or some other type of building?	, → BOX 13 [91] → B-25
14 FIFTY PERCENT COMMERCIAL	→ BOX 13 [91]

DK → B-33

B-25. Open-Ended Question

Please describe this other type of activity.

OPEN ANSWER BOX: _____

IF PREVIOUS QUESTION WAS:	<u>GO TO</u> :
B-8 (OFFCSP7)	→ BOX 13 [02]
-10 (RETLSP7) B-11 (EDUCSP7) B-12 (ASSMSP7) B-13 (HLTHSP7)	 → BOX 13 [25] → BOX 13 [14] → BOX 13 [13] → BOX 13 [08]
B-14 (SERVSP7) B-15 (LODGSP7)	→ BOX 13 [26] → BOX 13 [18]

BOX 10

Since this survey is of commercial buildings only, this interview is complete. Thank you very much for your time and help.

[CLICK ON FORMS, EXIT]

BOX 11

Since this survey does not cover parking garages, this interview is complete. Thank you very much for your time and help.

[CLICK ON FORMS, EXIT]

BOX 12

Since this survey does not include these types of buildings [agricultural, industrial, manufacturing, or parking garages] this interview is complete. Thank you very much for your time and help.

[CLICK ON FORMS, EXIT]

BOX 13

PBA7

Go to the numeric code that was given in brackets in the preceding question. This is the Principal Building Activity by CBECS definition. Then go to the next question as specified.

01	. Vacant	→	B-33
02	. Office/Professional	→	B-33
04		_	B-33
	. Warehouse (nonrefrig.)	_	
06			B-33
	. Public order and safety	-	B-33
	. Health care (outpatient)		B-33
	. Warehouse (refrig.)	→	B-33
12	. Religious worship	→	B-26
13	. Public assembly	→	B-27
14	. Education	→	B-28
15	. Food service	→	B-29
16	. Health care (inpatient)	→	B-30
	. Skilled nursing	→	B-31
18	. Lodging	→	B-32
	. Strip shopping mall	→	B-33
24	. Enclosed mall	→	B-33
25	. Retail (excl. mall)	→	B-33
26		→	B-33
91	. Other	→	B-33

B-26. RWSEAT7

What is the total seating capacity of the religious worship areas of the building?

[** PROBE **]

Enter a numeric value between 0 and 99999: _____ → B-33

B-27. PBSEAT7 What is the fixed seating capacity of public assembly areas of the building? [** PROBE **] Enter a numeric value between 0 and 99999: ____ → B-33 B-28. EDSEAT7 How many students can be seated in all of the classrooms in the building at one time? [** PROBE **] Enter a numeric value between 0 and 99999: _____ → B-33 B-29. FDSEAT7 What is the total seating capacity of the food service areas of the building? [** PROBE **] Enter a numeric value between 0 and 99999: ____ → B-33 B-30. HCBED7 What is the inpatient licensed bed capacity of the building? [** PROBE **] Enter a numeric value between 0 and 99999: → B-33 B-31. NRSBED7 What is the skilled or residential care licensed bed capacity of the building? [** PROBE **] Enter a numeric value between 0 and 99999: → B-33 LODGRM7 B-32. How many guest rooms or occupant rooms are there in the building? [** PROBE **] Enter a numeric value between 0 and 99999: → B-33

SECTION B

Page 22

B-33. FACIL7

Is the building part of a multibuilding campus or complex?

[IF ASKED: A campus or complex is a group of two or more buildings on the same site that is owned or operated by a single organization or individual. It may also be referred to as a multibuilding facility.]

1 YES → B-34 2NO → SECTION C

DK → SECTION C

B-34. FEDFAC7

Is this campus or complex owned by the Federal government?

1 YES 2 NO

FACACT7 B-35.

What is the primary business or function of this group of buildings as a whole? Is it ...

01 A college, university, or junior college,

02 A primary or secondary school [GRADES K-12],

03 Some other type of school,

04 An office complex,

05 A retail complex,

06 A religious campus or complex,

07 A hospital or other health care complex.

08 A post office,

09 Some other type of government complex,

10 An industrial complex,

11 A transportation complex such as a terminal, depot, or airport,

12 Or some other type of campus or complex?

Anything other than "An industrial complex" → B-38 "An industrial complex" → B-36

DK → B-38

B-36. MANIND7

Is it manufacturing industrial?

1YES → B-37 2 NO → B-38

DK → B-38

B-37. MANFAC7

Does this building have the same owner and operator as the manufacturing campus or complex?

1 YES → BOX 14

2 NO → B-38

This document is a paper representation of the 1999 Commercial Buildings Energy Consumption Survey, which was administered as a computer-assisted telephone interview.

BOX 14

Since this survey does not include buildings on manufacturing facilities, this interview is complete. Thank you very much for your time and help.

[CLICK ON FORMS, EXIT]

B-38. PLANT7

Does this campus or complex have a central physical plant that produces district hot water, district steam, district chilled water, or electricity?

1 YES → B-39 2 NO → SECTION C

DK → SECTION C

B-39. FACDST7

Does the central physical plant produce...

District steam?

1 YES 2 NO

B-40. FACDHW7

[Does the central physical plant produce...]

District hot water?

1 YES 2 NO

B-41. FACDCW7

[Does the central physical plant produce...]

District chilled water?

1 YES 2 NO

B-42. FACELC7

[Does the central physical plant produce...]

Electricity?

1 YES 2 NO

SECTION B

Page 24

B-43.	BL	DP	LT7
D-TU.		-4	

Is the central physical plant for this can	pus or complex located in the	building [READ FROM ABOVE]?
--	-------------------------------	-----------------------------

1 YES 2 NO

SECTION C. OCCUPANCY AND OPERATING HOURS

C-1. GOVOWN7

For the rest of this survey, I will be asking you only about the building [READ FROM ABOVE], not the entire campus or complex.

Is this building owned by a government agency?

DK → BOX 15

C-2. GOVTYP7

Is it owned by...

the Federal government,a State government,or a local government?

BOX 15

Is the building completely vacant?

Yes → SECTION D No → C-3

C-3. NOCC7

How many businesses or organizations are there in the building [READ FROM ABOVE]? This number is found in Box 4 [on Worksheet 1].

Enter a numeric value between 0 and 9999: _____

Zero → C-4 1-9999 → BOX 16 DK → C-6

C-4. Verification Question

I do not have this building recorded as being completely vacant. At this time, is any space occupied by a company, business, school, organization, non-profit company, religious organization, government agency or establishment?

SECTION C

Page 26

C-5. NOCC7

How many businesses or organizations are there?

Enter a numeric value between 1 and 9999: _____

1-9999 → BOX 16 DK → C-6

C-6. OCC207

"UNFOLDING NUMBER OF OCCUPANTS CATEGORY"

Would you estimate that there are less than 20 businesses or organizations, about 20, or more than 20 businesses or organizations?

1.	LESS	→ (C-7
2	ABOUT T	HAT MANY 🕇 E	3OX 16 [05]
3	MORE	→ (:-9

C-7. OCC107

C-9. OCC507

Would you say that there are less than 10, about 10, or more than 10 businesses or organizations?

1 LESS → C-8
2 ABOUT THAT MANY → BOX 16 [04]
3 MORE → BOX 16 [05]

Would you say that there are less than 50, about 50, or more than 50 businesses or organizations?

1	LI	ESS	→	BOX	16	[06]
2	A	BOUT THAT	Γ MANY →	BOX	16	[06]
3	M	IORE	→	C-10		

C-8. OCC57

C-10. OCC1007

Would you say that there are less than 5, about 5, or more than 5 businesses or organizations?

1 LESS → BOX 16 [03] 2 ABOUT THAT MANY → BOX 16 [03] 3 MORE → BOX 16 [04] Would you say that there are less than 100, about 100, or more than 100 businesses or organizations?

1	LE	SS	→	BOX	16	[07
2	AE	SOUT THAT	MANY →	BOX	16	[07
3	MO	ORE	→	BOX	16	801

DK TO ANY ONE OF THESE UNFOLDING QUESTIONS → C-11

BOX 16

NOCCAT7

Auto-code number of occupants category. If the previous question was part of the "unfolding" category, the numeric code that was given in brackets is the auto-coded number of occupants category.

01	Zero	7	
02	One		
03	2 to 5		
04	6 to 10		→ C-11
05	11 to 20		
06	21 to 50		
07	51 to 100		
08	More than 100		

C-11. OWNOCC7

Does {this business or organization / one of these businesses or organizations} own the building?

DK → C-13

C-12. OWNREP7

Does the owner of this building employ anyone who works on-site in the building?

[IF ASKED: This might include: a building engineer, building manager, property management company or an energy service company that maintains office space in the building.]

```
1 ...... YES
2 ...... NO
```

C-13. MONUSE7

Thinking of calendar year 1999, for how many months was this building in use?

Enter a numeric value between 0 and 12:

0 → SECTION D 1-3 → C-15

4-12 → C-14

DK → C-15

C-14. PORVAC7

Was any space in the building vacant or unoccupied for at least 3 consecutive months during 1999?

```
1 ...... YES
2 ..... NO
```

C-15. OPEN247

Now I have some questions about the hours that this building is normally open.

"Normally open" means the hours when the usual building activities occur. Do <u>not</u> consider the building to be open if only maintenance, housekeeping, or security personnel are present.

Is this building normally open 24 hours a day, seven days a week?

DK → C-16

SECTION C

Page 28

C-16. OPNMF7



1 Open all five days,

2 Open some of these days,

3 Or is it not open at all Monday through Friday?

C-17. OPNWE7

Is this building normally open at all on the weekend?

[IF ONLY OPEN ONE DAY OF THE WEEKEND, SELECT "YES."]

1 YES 2 NO

BOX 17

Is the building not open at all Monday through Friday or on the weekend?

Yes → C-18

No → C-19

C-18. Verification Question

I would just like to confirm that this building does not have any normal operating hours?

1 TRUE, NO OPERATING HOURS → BOX 18 [1] 2 FALSE, THERE ARE OPERATING HOURS → C-19

DK → C-19

C-19. WKHRS7

How many total hours per week is the building normally open? This number is found in Box 5 [on Worksheet 1].

[IF ASKED: "Normally open" means the hours when the usual building activities occur.]

Enter a numeric value between 0 and 168: ____

0-168 -> BOX 18

DK → C-20

C-20. HRS607

"UNFOLDING OPERATING HOURS CATEGORY"

The number of hours that a building is open is very important in helping us understand energy use in buildings. Would you estimate that this building is open less than 60 hours per week, about 60, or more than 60 hours per week?

1	LESS	→	C-21
2	ABOUT THAT N	MANY →	BOX 18 [4]
3	MORE	→	C-23

C-21. HRS487

C-23. HRS847

Is this building open less than 48, about 48, or more than 48 hours per week?

rs per	week?		
1	LESS	→ C_22	

- 1	 LEGG	7 0-22
2	 ABOUT THAT LONG	→ BOX 18 [3]
3	 MORE	→ BOX 18 [4]

Is this building open less than 84, about 84, or more than 84 hours per week?

1 LESS	→ BOX 18 [5]
2 ABOUT THAT LONG	→ BOX 18 [5]
3 MORE	→ C-24

C-22. HRS407

Is this building open less than 40, about 40, or more than 40 hours per week?

```
1 ...... LESS
2 ...... ABOUT THAT LONG
3 ...... MORE

→ BOX 18 [2]
→ BOX 18 [3]
→ BOX 18 [3]
```

C-24. HRS1677

Is this building open continuously?

```
1 ...... YES → BOX 18 [7]
2 ...... NO → BOX 18 [6]
```

DK TO ANY ONE OF THESE UNFOLDING QUESTIONS → C-25

BOX 18

WKHRSC7

Auto-code number of operating hours category. If the previous question was part of the "unfolding" category, the numeric code that was given in brackets is the auto-coded number of operating hours category.

1 2 3 4 5	1 to 39 40 to 48 49 to 60 61 to 84	→ C-25
5	61 to 84	
6	85 to 167	
7	Always open J	l

C-25. NWKER7

How many employees work <u>in the building</u> during its main shift, that is, when most employees are in the building. *This number is found in Box 6 [on Worksheet 1].*

Enter a numeric value between 0 and 99999:

0-99999 → SECTION D DK → C-26

SECTION C

Page 30

C-26. EMP1007

"UNFOLDING NUMBER OF EMPLOYEES CATEGORY"

Would you estimate that there are less than 100 employees, about 100, or more than 100 employees?

1.	LESS	→ C-27
2	ABOUT THAT	MANY → BOX 19 [07]
3	MORE	→ C-32

C-27. EMP507

Would you say that there are less than 50, about 50, or more than 50 employees?

1 LESS	→ C-28
2 ABOUT THAT MANY	→ BOX 19 [06]
3 MORE	→ BOX 19 [06]

C-28. EMP207

Would you say that there are less than 20, about 20, or more than 20 employees?

1 LESS	→ C-29
2 ABOUT THAT MANY	→ BOX 19 [05]
3 MORE	→ BOX 19 [05]

C-29. EMP107

Would you say that there are less than 10, about 10, or more than 10 employees?

1	LESS	→ C-30
2	ABOUT THAT MANY	→ BOX 19 [04]
3	MORE	→ BOX 19 [04]

C-30. =MP57

Would you say that there are less than 5, about 5, or more than 5 employees?

1	LESS	→ C-31
2	ABOUT THAT MANY	→ BOX 19 [03]
3	MORE	→ BOX 19 [03]

C-31. EMP17

Are there any employees that work in this building?

```
1 ......YES → BOX 19 [02]
2 ......NO → BOX 19 [01]
```

C-32. EMP2507

Would you say that there are less than 250, about 250, or more than 250 employees?

1 LESS	→ BOX 19 [07]
2 ABOUT THAT MANY	→ BOX 19 [08]
3 MORE	→ C-33

C-33. EMP5007

Would you say that there are less than 500, about 500, or more than 500 employees?

1	LESS	→	BOX	19	[80]
2	ABOUT THAT MANY	→	BOX	19	[09]
3	MORE	→	C-34		

C-34. EMP10007

Would you say that there are less than 1,000, about 1,000, or more than 1,000 employees?

1	LESS	→	BOX	19	[09]
2	ABOUT THAT MANY	→	BOX	19	[10]
3	MORE	→	C-35		

C-35. EMP25007

Would you say that there are less than 2,500, about 2,500, or more than 2,500 employees?

```
1 ...... LESS → BOX 19 [10] → BOX 19 [11] 3 ...... MORE → C-36
```

C-36. EMP50007

Would you say that there are less than 5,000, about 5,000, or more than 5,000 employees?

1	LESS	→	вох	19	[11]
2	ABOUT THAT MANY	→	BOX	19	[12
3	MORE	→	BOX	19	[12]

DK TO ANY ONE OF THESE UNFOLDING QUESTIONS → SECTION D

BOX 19

NWKERC7

Go to the numeric code given in brackets in the previous question. This is the auto-coded number of workers category.

01	None)	
02	1 to 4		
03	5 to 9		
04	10 to 19		
05	20 to 49		
06	50 to 99		-
07	100 to 249		
80	250 to 499		
09	500 to 999		
10	1,000 to 2,499		
11	2,500 to 4,999		
12	5,000 or More	J	

→ SECTION D

Page 32

SECTION D. ENERGY SOURCES, END USES, AND EQUIPMENT

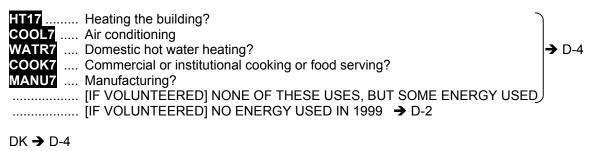
D-1. End Uses

The next questions are about the uses of energy and equipment in this building. Please refer to Worksheet 2, that's the blue one, for the next questions.

While you are looking at Box 7 [on Worksheet 2], I'm going to quickly read you a list of ways that energy may be used. For each one, please tell me if there was any energy used for this purpose in this building during calendar year 1999. Did this building use any energy for...

[CHECK ALL THAT APPLY.]

[** PROBE **]



D-2. ANYENGY7

I just need to double check, is it correct that no energy was used in this building in 1999?

1	TRUE, NO ENERGY USED →	E-3	8
2	P FALSE, SOME ENERGY WAS USED IN 1999→	D-3	3

D-3. Verification Question

If there was any energy used in this building, then it must have been used for some purpose. I need to re-read the question about how energy was used.

[ENTER "1" TO CONTINUE.] → Go back to D-1

D-4. **Energy Sources**

While you are looking at Box 8 [on Worksheet 2], I'm going to quickly read you a list of energy sources. For each one, please tell me if it was used in this building for any purpose in 1999...

[INCLUDE FUEL OIL, DIESEL, OR KEROSENE IF IT WAS PURCHASED OR DELIVERED TO THE BUILDING IN 1999. IT IS NOT NECESSARY FOR IT TO HAVE BEEN USED.]

[DO NOT INCLUDE ANY FUELS USED IN VEHICLES OUTSIDE THE BUILDING.]

[CHECK ALL THAT APPLY.]

ELUSED7..... Electricity? NGUSED7 Natural gas? **FKUSED7** Fuel oil, diesel, or kerosene? → D-5 PRUSED7 Bottled gas, also known as LPG or propane? STUSED7 District steam piped in from a separate building or utility? HWUSED7 District hot water piped in from a separate building or utility? **CWUSED7** District chilled water piped in from a separate building or utility?

OTUSED7 Some other source or sources? → D-7

Neither "Fuel oil, diesel, or kerosene" nor "Wood, coal, or solar thermal panels" nor "Some other source or sources" selected → D-10

DK → D-10

D-5. Specify Fuel Oil, Diesel, or Kerosene

[ASK IF NOT VOLUNTEERED] You mentioned fuel oil, diesel, or kerosene. Which of these were used [in this building in 1999]?

[CHECK ALL THAT APPLY.]

FKTYPFO7 FUEL OIL KTYPDS7 DIESEL FKTYPKR7 KEROSENE

"Wood, coal, or solar thermal panels" selected in D-4 → D-6

"Some other source or sources" selected in D-4 → D-7 Neither of these selected in D-4 → D-10

D-6. Specify Wood, Coal, or Solar

[ASK IF NOT VOLUNTEERED] You mentioned wood, coal, or solar thermal panels. Which of these were used [in this building in 1999]?

[CHECK ALL THAT APPLY.]

WOUSED7..... WOOD COUSED7..... COAL

SOUSED7 SOLAR THERMAL PANELS

"Some other source or sources" selected in D-4 **→** D-7

"Some other source or sources" not selected in D-4 → D-10

SECTION D

Page 34





[ENTER THE FIRST ENERGY SOURCE USED.]:

D-8. OTUSDX27

Were there any other energy sources used [in this building in 1999]?

[ENTER THE NEXT ENERGY SOURCE. IF NO OTHERS, PRESS ENTER.]:

_____**→** D-9

No other sources given → D-10

D-9. OTUSDX37

Were there any other energy sources used [in this building in 1999]?

[IF THERE IS ANOTHER ENERGY SOURCE, ENTER HERE. IF NOT, PRESS ENTER.]:

D-10. ABLEGEN7

Does this building have the capability to generate electricity, including for emergency backup?

1 YES → D-11 2 NO → BOX 20

DK → BOX 20

D-11. GENR7

Was any energy actually used for generating electricity in this building during calendar year 1999?

1 YES 2 NO

BOX 20

Is the building heated and at least one energy source known?

Yes → D-12

No → BOX 27

D-12. Main Energy Source for Heating

What was the main energy source for heating? [Was it {list of sources used in the building}?]

[IF ASKED: The main energy source for heating is the energy source used to heat most of the square footage in this building most of the time.]

[IF ASKED: Do not include electricity if it is used only to run fan motors.]

[ONLY SOURCES ALREADY SELECTED ARE SHOWN HERE.]

ELHT17 ELECTRICITY
NGHT17 NATURAL GAS
FKHT17 FUEL OIL/DIESEL/KEROSENE
PRHT17 BOTTLED GAS/LPG/PROPANE
STHT17 DISTRICT STEAM
HWHT17 DISTRICT HOT WATER
WOODTOOHT17 COAL
SOHT17 SOLAR
OTHT17 SOLAR
OTHT17 {FIRST SOURCE SPECIFIED}
OTHT17 {SECOND SOURCE SPECIFIED}
OTHT17 {SOME OTHER ENERGY SOURCE → D-13

D-13. Main Energy Source for Heating (Add a Source That Was Not Already Given)

What was the other energy source used for main space heating?

ELHT17...... ELECTRICITY
NGHT17...... NATURAL GAS
FKHT17....... FUEL OIL/DIESEL/KEROSENE
PRHT17..... BOTTLED GAS
STHT17..... DISTRICT STEAM
HWHT17.... DISTRICT HOT WATER
WOHT17.... WOOD
COHT17... COAL
SOHT17... SOLAR
OTHT17... SOME OTHER ENERGY SOURCE

BOX 21

Was there more than one energy source used in the building?

Yes → D-14 No → D-15

D-14. Secondary Energy Source for Heating

D-15. Secondary Energy Source for Heating

Were there any other energy sources used for

1 YES → D-16

2 NO → D-17

HT27

heating?

HT27

Which other energy sources, if any, were used for heating? [... {list of sources used in building}?]

[ONLY SOURCES ALREADY SELECTED ARE SHOWN HERE. CHECK ALL THAT APPLY.]

[IF ASKED: Do not include electricity if it is used only to run fan motors.]

ELHT27 ELECTRICITY NGHT27 NATURAL GAS

FKHT27 FUEL OIL/DIESEL/KEROSENE PRHT27 BOTTLED GAS/LPG/PROPANE

STHT27 DISTRICT STEAM
HWHT27 DISTRICT HOT WATER
WOHT27 WOOD

 COHT27
 WOOD

 SOHT27
 COAL

 SOHT27
 SOLAR

OTHT27 {FIRST SOURCE SPECIFIED}
OTHT27 {SECOND SOURCE SPECIFIED}
OTHT27 {THIRD SOURCE SPECIFIED}

Any source(s) other than "SOME OTHER ENERGY SOURCE"

→ D-17

D-16. Secondary Energy Source for Heating (Add a Source That Was Not Already Given)

What was the other energy source used for secondary space heating?

ELHT27 ELECTRICITY
NGHT27 NATURAL GAS

FKHT27 FUEL OIL/DIESEL/KEROSENE

PRHT27 BOTTLED GAS
STHT27 DISTRICT STEAM
HWHT27 DISTRICT HOT WATER

 WOHT27

 WOOD

 COHT27

 COAL

 SOHT27

 SOLAR

OTHT27 SOME OTHER ENERGY SOURCE

→ BOX 22

D-17. HEATP7

What percentage of the {square footage} square feet in this building was heated to at least 50 degrees Fahrenheit in 1999, including basements and enclosed garages if they were heated to at least 50 degrees?

[IF HEATED SQUARE FOOTAGE IS KNOWN BUT NOT THE PERCENT, RECORD SQUARE FOOTAGE IN COMMENTS.]

[** PROBE **]

Enter a numeric value between 0 and 100:

Zero → D-18 1-100 → D-19

DK → D-19

D-18. HTLS507

Was any of the building heated to less than 50 degrees Fahrenheit?

1 YES → D-19 2 NO → BOX 27

D-19. Heating Equipment Types

Please refer to Box 9 on Worksheet 2 and to Reference 3. Which types of heating equipment are used in this building? Please listen to the entire list before making your selections.

[RECORD IN COMMENTS ANY EXTRA INFORMATION ABOUT THE HEATING SYSTEM THAT IS VOLUNTEERED BY THE RESPONDENT.]

[READ LIST AND CHECK ALL THAT APPLY. THERE MUST BE AT LEAST ONE TYPE OF HEATING EQUIPMENT.]

PKGHT7..... Packaged heating units which are often mounted on the roof or

on a slab beside the building?

HTPMPH7 Heat pumps, other than packaged units?
FURNAC7 Furnaces that heat air directly, without using steam or hot water?

SLFCON7 Individual space heaters that are free standing or mounted in

walls,

ceilings, or windows?

STHW7 District steam or hot water piped in from outside the building?

BOILER7 Boilers inside the building that produce steam or hot water?

OTHTEQ7 Some other heating equipment?

DK → BOX 26

BOX 22

Is there more than one type of heating equipment?

Yes → D-20

No → Auto-code MAINHT7 as type given in D-19 → BOX 24

D-20.	Percent Heated by	V Each Heating	Equipment
-------	-------------------	----------------	-----------

The next questions are about the percent of floorspace heated by the equipment you just mentioned. Please keep in mind:

One, we are talking only about the heated portion of the building and, two, more than one type of equipment can heat the same area, so these percents can add up to more than 100. FOR EACH TYPE OF HEATING EQUIPMENT GIVEN IN D-19, GO TO CORRESPONDING QUESTION D-20a THROUGH D-20g D-20a. PKGHP7 What percent of the heated area in this building is heated by the packaged heating? [** PROBE **] Enter a numeric value between 0 and 100: D-20b. HTPHP7 What percent of the heated area in this building is heated by the heat pump? [** PROBE **] Enter a numeric value between 0 and 100: ____ D-20c. FURNP7 What percent of the heated area in this building is heated by the furnace? [** PROBE **] Enter a numeric value between 0 and 100: D-20d. SLFCNP7 What percent of the heated area in this building is heated by the space heater? [** PROBE **] Enter a numeric value between 0 and 100: ____ D-20e. STHWP7 What percent of the heated area in this building is heated by the district steam or hot water? [** PROBE **] Enter a numeric value between 0 and 100: D-20f. BOILP7 What percent of the heated area in this building is heated by the boiler?

[** PROBE **]

Enter a numeric value between 0 and 100:

D-20g. **OTHTP**7

What percent of the heated area in this building is heated by the other heating equipment?

[** PROBE **]

Enter a numeric value between 0 and 100: ____

PERCENTS GIVEN → BOX 23 ALL PERCENTS DK → D-21

BOX 23

Is there a single maximum percent?

Yes → Auto-code MAINHT7 as the type with the maximum percent → BOX 24

No → D-21

D-21. MAINHT7

Which do you consider to be your main heating equipment -- {list of equipments with equal percentages}?

[ONLY EQUIPMENTS WITH EQUAL PERCENTAGES ARE SHOWN HERE.]

- 01 PACKAGED HEATING
- 02 *HEAT PUMP*
- 03 FURNACE
- 04 SPACE HEATER
- 05 DISTRICT STEAM OR HOT WATER
- 06 BOILER
- 07 OTHER HEATING EQUIPMENT

BOX 24

Was the building constructed since 1995?

Yes → BOX 26 No → BOX 25

BOX 25

Is the main heating equipment known and not district steam or hot water?

Yes → D-22 No → BOX 26

D-22. NWHTEQ7

Has the {main heating equipment} been replaced since 1995?

1 YES 2 NO

This document is a paper representation of the 1999 Commercial Buildings Energy Consumption Survey, which was administered as a computer-assisted telephone interview.

BOX 26

Is the building open 24 hours?

Yes → BOX 27 No → D-23

D-23. RDHTNF7

Is there a change in the temperature setting for heating when the building is not in full use?

1 YES 2 NO

BOX 27

Is the building cooled and at least one energy source known?

Yes → D-24 No → BOX 35

D-24. Energy Sources for Cooling

Which energy sources were used for air conditioning? [...{list of sources used in building}?]

[ONLY SOURCES ALREADY SELECTED ARE SHOWN HERE. CHECK ALL THAT APPLY.]

ELCOOL7
NGCOOL7
NGCOOL7
NATURAL GAS
FKCOOL7
FUEL OIL/DIESEL/KEROSENE
PRCOOL7
BOTTLED GAS/LPG/PROPANE
STCOOL7
DISTRICT STEAM
HWCOOL7
DISTRICT HOT WATER
CWCOOL7
OTCOOL7
FIRST SOURCE SPECIFIED}
OTCOOL7
SECOND SOURCE SPECIFIED}
THIRD SOURCE SPECIFIED
SOME OTHER ENERGY SOURCE → D-25

Any source(s) other than "SOME OTHER ENERGY SOURCE" → D-26

D-25. Energy Source for Cooling (Add a Source That Was Not Already Given)

What was the other energy source used for air conditioning?

ELCOOL7 ELECTRICITY
NGCOOL7 NATURAL GAS
FKCOOL7 FUEL OIL/DIESEL/KEROSENE
PRCOOL7 BOTTLED GAS
STCOOL7 DISTRICT STEAM
HWCOOL7 DISTRICT HOT WATER
CWCOOL7 DISTRICT CHILLED WATER
OTCOOL7 SOME OTHER ENERGY SOURCE

→ BOX D9

D-26. COOLP7

What percentage of the {square footage} square feet in this building was cooled by air conditioning equipment in 1999?

[IF COOLED SQUARE FOOTAGE IS KNOWN BUT NOT THE PERCENT, RECORD SQUARE FOOTAGE IN COMMENTS.]

[** PROBE **]

Enter a numeric value between 0 and 100:

Zero → BOX 33 1-100 → D-27

DK → D-27

D-27. Cooling Equipment Types

Please refer to Box 10 on Worksheet 2 and to Reference 4. Which types of air conditioning equipment are used in this building? Please listen to the entire list before making your selections.

[READ LIST AND CHECK ALL THAT APPLY. THERE MUST BE AT LEAST ONE TYPE OF COOLING EQUIPMENT.]

[RECORD IN COMMENTS ANY EXTRA INFORMATION ABOUT THE COOLING SYSTEM THAT IS VOLUNTEERED BY THE RESPONDENT.]

PKGCL7..... Packaged air conditioning units which are often mounted on

the roof or on a slab beside the building?

HTPMPC7 Heat pumps for cooling?

RCAC7 Residential type central air conditioners, other than heat pumps,

that cool air directly and circulate it without using chilled water?

ACWNCL7 Individual room air conditioners that are mounted in a window

or wall?

CHWT7 District chilled water piped in from outside the building?

CHILLR7 Central chillers inside the building that chill water for air

conditioning?

EVAPCL7...... "Swamp" coolers or evaporative coolers?

OTCLEQ7 Some other cooling equipment?

DK → BOX 32

BOX 28

Is there more than one type of cooling equipment?

Yes → D-28

No → Auto-code MAINCL7 as type given in D-27 → BOX 30

D-28.	Percent Cooled b	y Each Cooling	Equipment
-------	-------------------------	----------------	------------------

The next questions are about the percent of floorspace cooled by the equipment you just mentioned. Please keep in mind:

One, we are talking only about the <u>cooled portion</u> of the building and, two, more than one type of equipment can cool the same area, so these percents can add up to more than 100.

FOR <u>EACH</u> TYPE OF COOLING EQUIPMENT GIVEN IN D-27, GO TO CORRESPONDING QUESTION D-28a THROUGH D-28h

D-28a. PKGCP7

What percent of the cooled area in this building is cooled by the packaged cooling?

[** PROBE **]

Enter a numeric value between 0 and 100:

D-28b. HTPCP7

What percent of the cooled area in this building is cooled by the heat pump?

[** PROBE **]

Enter a numeric value between 0 and 100: ____

D-28c. RCACP7

What percent of the cooled area in this building is cooled by the central air conditioner?

[** PROBE **]

Enter a numeric value between 0 and 100: ____

D-28d. ACWNWP7

What percent of the cooled area in this building is cooled by the room air conditioner?

[** PROBE **]

Enter a numeric value between 0 and 100: ____

D-28e. CHWTP7

What percent of the cooled area in this building is cooled by the district chilled water?

[** PROBE **]

Enter a numeric value between 0 and 100:

D-28f. CHILP7

What percent of the cooled area in this building is cooled by the central chiller?

[** PROBE **]

Enter a numeric value between 0 and 100:

D-28g. EVAPP7

What percent of the cooled area in this building is cooled by the swamp cooler?

[** PROBE **]

Enter a numeric value between 0 and 100: ____

D-28h. OTCLP7

What percent of the cooled area in this building is cooled by the other cooling equipment?

[** PROBE **]

Enter a numeric value between 0 and 100:

PERCENTS GIVEN → BOX 29 ALL PERCENTS DK → D-29

BOX 29

Is there a single maximum percent?

Yes → Auto-code MAINCL7 as the type with the maximum percent → BOX 30

No → D-29

D-29. MAINCL7

Which do you consider to be your main cooling equipment -- {list of equipments with equal percentages}?

[ONLY EQUIPMENTS WITH EQUAL PERCENTAGES ARE SHOWN HERE.]

- 01 PACKAGED COOLING
- 02 HEAT PUMP
- 03 CENTRAL AIR CONDITIONER
- 04 ROOM AIR CONDITIONER
- 05 DISTRICT CHILLED WATER
- 06 CHILLERS
- 07 SWAMP COOLERS
- 08 OTHER COOLING EQUIPMENT

BOX 30

Was the building constructed since 1995?

Yes → BOX 32 No → BOX 31

BOX 31

Is the main cooling equipment known <u>and not</u> district chilled water and <u>not</u> the same as the heating equipment (packaged or heat pump could be the same)?

Yes → D-30 No → BOX 32

D-30. NWCLEQ7

Has the {main cooling equipment} been replaced since 1995?

1 YES 2 NO

BOX 32

Is the building open 24 hours?

Yes → BOX 33 No → D-31

D-31. RDCLNF7

Is there a change in the temperature setting for cooling when the building is not in full use?

1 YES 2 NO

BOX 33

Is there heating or cooling equipment <u>other than</u> just space heaters and/or window air conditioning units?

Yes → D-32 No → BOX 35

D-32. **VAV**7

Does this building have a variable air volume (VAV) system?

[This feature would have a check mark in Box 11 on Worksheet 2.]

1 YES 2 NO

D	^	v	2
О	u		.74

Is there cooling equipment other than just window units?

Yes → D-33 No → D-34

D-33. **ECN7**

Does this building have any equipment that uses outside air for cooling, often called an "economizer cycle"?

[This feature would have a check mark in Box 11 on Worksheet 2.]

1 YES 2 NO

D-34. MAINT7

Is there any regularly scheduled maintenance and repair for the {heating and cooling / heating / cooling} system?

[This feature would have a check mark in Box 11 on Worksheet 2.]

1 YES 2 NO

D-35. EMCS7

Does this building have an energy management and control system (EMCS)?

[This feature would have a check mark in Box 11 on Worksheet 2.]

1 YES 2 NO

BOX 35

Is there water heating in the building and at least one energy source known?

Yes → D-36 No → BOX 36 Page 46

D-36. Energy Sources for Water Heating

Which energy sources were used for water heating? [...{list of sources used in building}?]

[ONLY SOURCES ALREADY SELECTED ARE SHOWN HERE. CHECK ALL THAT APPLY.]

ELWATR7 ELECTRICITY NGWATR7 NATURAL GAS

FKWATR7 FUEL OIL/DIESEL/KEROSENE PRWATR7 BOTTLED GAS/LPG/PROPANE

STWATR7 DISTRICT STEAM HWWATR7 DISTRICT HOT WATER

WOWATR7 WOOD COWATR7 COAL SOWATR7 SOLAR

......SOME OTHER ENERGY SOURCE → D-37

Any source(s) other than "SOME OTHER ENERGY SOURCE" → D-38

D-37. Energy Source for Water Heating (Add a Source That Was Not Already Given)

What was the other energy source used for water heating?

ELWATR7 ELECTRICITY NGWATR7 NATURAL GAS

FKWATR7 FUEL OIL/DIESEL/KEROSENE

PRWATR7 BOTTLED GAS
STWATR7 DISTRICT STEAM

HWWATR7 DISTRICT HOT WATER

WOWATR7 WOOD COWATR7 COAL SOWATR7 SOLAR

OTWATR7 SOME OTHER ENERGY SOURCE

D-38. WTHTEQ7

Does this building have...

1 One or more centralized water heaters.

2 One or more "point-of-use water heaters",

3 Or both of these types [of water heaters]?

BOX 36

Is there cooking in the building and at least one energy source known?

Yes → D-39 No → BOX 37

D-39. Energy Sources for Cooking

Which energy sources were used for cooking? [...{list of sources used in building}?]

[ONLY SOURCES ALREADY SELECTED ARE SHOWN HERE. CHECK ALL THAT APPLY.]

ELCOOK7 ELECTRICITY
NGCOOK7 NATURAL GAS

FKCOOK7 FUEL OIL/DIESEL/KEROSENE PRCOOK7 BOTTLED GAS/LPG/PROPANE

STCOOK7 DISTRICT STEAM HWCOOK7 DISTRICT HOT WATER

OTCOOK7 {FIRST SOURCE SPECIFIED}
OTCOOK7 {SECOND SOURCE SPECIFIED}
OTCOOK7 {THIRD SOURCE SPECIFIED}

SOME OTHER ENERGY SOURCE → D-40

Any source(s) other than "SOME OTHER ENERGY SOURCE" → BOX 37

D-40. Energy Sources for Cooking (Add a Source That Was Not Already Given)

What was the other energy source used for cooking?

ELCOOK7 ELECTRICITY
NGCOOK7 NATURAL GAS

FKCOOK7 FUEL OIL/DIESEL/KEROSENE

PRCOOK7 BOTTLED GAS STCOOK7 DISTRICT STEAM

HWCOOK7 DISTRICT HOT WATER

WOCOOK7 WOOD COCOOK7 COAL SOCOOK7 SOLAR

OTCOOK7 SOME OTHER ENERGY SOURCE

BOX 37

Is there manufacturing in the building and at least one energy source known?

Yes → D-41 No → BOX 38 Page 48

D-41. **Energy Sources for Manufacturing**

Which energy sources were used for manufacturing? [... {list of sources used in building}?]

[ONLY SOURCES ALREADY SELECTED ARE SHOWN HERE. CHECK ALL THAT APPLY.]

ELMANU7 ELECTRICITY NGMANU7 NATURAL GAS

FKMANU7 FUEL OIL/DIESEL/KEROSENE PRMANU7 BOTTLED GAS/LPG/PROPANE

STMANU7 DISTRICT STEAM

HWMANU7 DISTRICT HOT WATER WOMANU7 WOOD

COMANU7 COAL SOMANU7 SOLAR

OTMANU7 {FIRST SOURCE SPECIFIED} OTMANU7 {SECOND SOURCE SPECIFIED} OTMANU7 {THIRD SOURCE SPECIFIED}

.....SOME OTHER ENERGY SOURCE → D-42

Any source(s) other than "SOME OTHER ENERGY SOURCE" → BOX 38

Energy Source for Manufacturing (Add a Source That Was Not Already Given) D-42.

What was the other energy source used for manufacturing?

ELMANU7 ELECTRICITY NGMANU7 NATURAL GAS

FKMANU7 FUEL OIL/DIESEL/KEROSENE

PRMANU7 BOTTLED GAS STMANU7 DISTRICT STEAM

HWMANU7 DISTRICT HOT WATER WOMANU7 WOOD COMANU7 COAL SOMANU7 SOLAR

OTMANU7 SOME OTHER ENERGY SOURCE

BOX 38

Was there energy used for electricity generation and were the energy sources known?

> Electricity generation and sources known **→** BOX 39

Electricity generation but sources not known → D-47 No electricity generation and sources known → D-48

No electricity generation and sources not known → SECTION E

BOX 39

Was natural gas, fuel oil, bottled gas, wood, coal, solar, or an "other" energy source used?

Yes → D-43 No → D-44

Page 49

→ D-47

D-43. Energy Sources for Electricity Generation

Which energy sources were used for electricity generation? [... {list of sources used in building}?]

[ONLY SOURCES ALREADY SELECTED ARE SHOWN HERE. CHECK ALL THAT APPLY.]

NGGENR7 NATURAL GAS FKGENR7 FUEL OIL/

DIESEL/KEROSENE PRGENR7 BOTTLED GAS/

LPG/PROPANE

WOGENR7 WOOD COGENR7 COAL SOGENR7 SOLAR

OTGENR7 {FIRST SOURCE SPECIFIED}

OTGENR7 {SECOND SOURCE SPECIFIED}

OTGENR7 {THIRD SOURCE SPECIFIED}

SOME OTHER ENERGY SOURCE → D-45

Any source(s) other than "SOME OTHER ENERGY SOURCE" → D-47

D-45. Energy Source for Electricity Generation (Add a Source That Was Not Already Given)

What was the other energy source used for electricity generation?

NGGENR7 NATURAL GAS
FKGENR7 FUEL OIL/DIESEL/
KEROSENE

PRGENR7 BOTTLED GAS WOGENR7 WOOD COGENR7 COAL

SOGENR7 SOLAR
OTGENR7 SOME OTHER
ENERGY SOURCE

D-44. Energy Source for Electricity Generation

What energy source was used for electricity generation?

NGGENR7 NATURAL GAS FKGENR7 FUEL OIL/

DIESEL/ KEROSENE PRGENR7 BOTTLED GAS

WOGENR7 WOOD
COGENR7 COAL
SOGENR7 SOLAR

SOGENRY SOLAR J

SOURCE → D-46

D-46. Energy Source for Electricity Generation (Add a Source That Was Not Already Given)

What was the other energy source used for electricity generation?

→ D-47

D-47. GENUSE7

During 1999, was the electricity generated in this building used...

1 Primarily for emergency back-up,

2 Only during periods of high electricity demand,

3 Or whenever electricity was used?

BOX 40

→D-47

Was at least one energy source known?

Yes → D-48

No → SECTION E

SECTION D

Page 50

D-48. Verification Question

As a final check, were there any energy sources used in this building other than {list of sources used in buildina}?

1 YES → D-49 2 NO → BOX 41

D-49. Add Any Other Energy Sources Used in the Building

What other sources were used?

FOR EACH ENERGY SOURCE GIVEN HERE, GO TO CORRESPONDING QUESTION D-49a THROUGH D-49i

ELUSED7 ELECTRICITY NGUSED7 NATURAL GAS FKUSED7 FUEL OIL/DIESEL/KEROSENE PRUSED7 BOTTLED GAS/LPG/PROPANE

STUSED7 DISTRICT STEAM HWUSED7 DISTRICT HOT WATER CWUSED7 DISTRICT CHILLED WATER

WOUSED7 WOOD COUSED7 COAL SOUSED7 SOLAR OTUSED7 OTHER

D-49a. Use for Electricity

D-49b. Use for Natural Gas

What was the electricity used for?

ELHT17 or ELHT27 HEATING ELCOOL7 COOLING

ELWATR7 WATER HEATING ELCOOK7 COOKING **FLMANU7** MANUFACTURING SOME OTHER USE

..... INCORRECTLY RECORDED--SOURCE

NOT USED

What was the natural gas used for?

NGHT17 or NGHT27 HEATING NGCOOL7 COOLING

NGWATR7 WATER HEATING NGCOOK7 COOKING
NGMANU7 MANUFACTURING

NGGENR7 ELECTRICITY

GENERATION NGOTH7 SOME OTHER USE

..... INCORRECTLY RECORDED--SOURCE

NOT USED

D-49c. Use for Fuel Oil/Diesel/Kerosene

D-49d. Use for Bottled Gas/LPG/Propane

What was the fuel oil/diesel/kerosene used for?

FKHT17 or FKHT27 HEATING FKCOOL7 COOLING

FKWATR7 WATER HEATING FKCOOK7 COOKING

FKMANU7 MANUFACTURING FKGENR7 ELECTRICITY

GENERATION FKOTH7 SOME OTHER USE INCORRECTLY

RECORDED--SOURCE

NOT USED

What was the bottled gas used for?

PRHT17 or PRHT27 HEATING PRCOOL7 COOLING

PRWATR7 WATER HEATING PRCOOK7 COOKING

PRMANU7 MANUFACTURING PRGENR7 ELECTRICITY

GENERATION PROTH7 SOME OTHER USEINCORRECTLY

RECORDED--SOURCE

NOT USED

D-49e. Use for District Steam

What was the district steam used for?

STHT17 or
STHT27 HEATING
STCOOL7 COOLING
STWATR7 WATER HEATING

NOT USED

D-49f. Use for District Hot Water

What was the district hot water used for?

HWHT17 or
HWHT27 HEATING
HWCOOL7 COOLING
HWWATR7 WATER HEATING
HWCOOK7 COOKING
HWMANU7 MANUFACTURING

HWMANU7 MANUFACTURING HWOTH7 SOME OTHER USE INCORRECTLY

RECORDED--SOURCE NOT USED

D-49g. Use for Wood

What was the wood used for?

WOHT17 or WOHT27 HEATING WOWATR7 WATER HEATING

WOCOOK7 COOKING
WOMANU7 MANUFACTURING
WOGENR7 ELECTRICITY
GENERATION

WOOTH7 SOME OTHER USEINCORRECTLY

RECORDED--SOURCE NOT USED

D-49h. Use for Coal

What was the coal used for?

......INCORRECTLY

RECORDED--SOURCE

NOT USED

D-49i. Use for Solar Thermal Panels

What was the solar energy used for?

SOHT17 or SOHT27HEATING SOWATR7 WATER HEATING

SOCOOK7 COOKING
SOMANU7 MANUFACTURING
SOGENR7 ELECTRICITY
GENERATION

SOOTH7 SOME OTHER USEINCORRECTLY RECORDED.-SOURCE

NOT USED

D-49j. Use for Other Energy Source

What was the other source used for?

OTHT17 or OTHT27 HEATING OTCOOL7 COOLING

OTWATR7 WATER HEATING
OTCOOK7 COOKING
OTMANUT

OTMANU7 MANUFACTURING
OTGENR7 ELECTRICITY
GENERATION

NOT USED

AFTER ANSWERING EACH APPLICABLE QUESTION (D-49a THROUGH D-49j) → BOX 41

Page 52

BOX 41

Are there any energy sources (other than electricity or chilled water) that were not assigned an end use?

Yes, natural gas → D-50a Yes, fuel oil/diesel/kerosene → D-50b Yes, bottled gas/LPG/propane → D-50c Yes, district steam → D-50d Yes, district hot water → D-50e Yes, wood → D-50f Yes, coal → D-50q Yes, solar → D-50h Yes, other → D-50i No → BOX 42

D-50. Add End Uses for Sources That Were Given Without an End Use

FOR <u>EACH</u> ENERGY SOURCE GIVEN IN BOX 41, GO TO CORRESPONDING QUESTION D-50a THROUGH D-50i

D-50a. Use for Natural Gas

I have recorded that natural gas was used in this building but not how it was used. What was the natural gas used for?

NGHT17 or	
NGHT27	 HEATING
NGCOOL7	 COOLING
NGWATR7	 WATER HEATING
NGCOOK7	 COOKING
NGMANU7	 MANUFACTURING
NGGENR7	 ELECTRICITY
	GENERATION
NGOTH7	 SOME OTHER USE
	 INCORRECTLY
	RECORDEDSOURCE
	NOT USED

D-50b. Use for Fuel Oil/Diesel/Kerosene

I have recorded that {fuel oil/diesel/kerosene} was used in this building but not how it was used. What was it used for?

HEATING
COOLING
WATER HEATING
COOKING
MANUFACTURING
ELECTRICITY
GENERATION
SOME OTHER USE
INCORRECTLY
RECORDEDSOURCE
NOT USED

D-50c. Use for Bottled Gas/LPG/Propane

I have recorded that bottled gas was used in this building but not how it was used. What was it used for?

PRHT17 or	
PRHT27	HEATING
PRCOOL7	COOLING
PRWATR7	WATER HEATING
PRCOOK7	COOKING
PRMANU7	MANUFACTURING
PRGENR7	ELECTRICITY
	GENERATION
PROTH7	SOME OTHER USE
	INCORRECTLY
	RECORDEDSOURCE
	NOT USED

D-50d. Use for District Steam

I have recorded that district steam was used in this building but not how it was used. What was it used for?

STHT17 or	
STHT27	HEATING
STCOOL7	COOLING
STWATR7	WATER HEATING
STCOOK7	COOKING
	MANUFACTURING
STOTH7	SOME OTHER USE
	INCORRECTLY
	RECORDEDSOURCE
	NOT USED

D-50e. Use for District Hot Water

I have recorded that district hot water was used in this building but not how it was used. What was it used for?

D-50f. Use for Wood

I have recorded that wood was used in this building but not how it was used. What was the wood used for?

D-50g. Use for Coal

I have recorded that coal was used in this building but not how it was used. What was the coal used for?

COHT17 or	
COHT27	HEATING
COWATR7	WATER HEATING
COCOOK7	COOKING
COMANU7	MANUFACTURING
COGENR7	ELECTRICITY
	GENERATION
COOTH7	SOME OTHER USE
	INCORRECTLY
	RECORDEDSOURCE
	NOT USED

D-50h. Use for Solar Thermal Panels

I have recorded that solar panels were used in this building but not how they were used. What were they used for?

SOHT17 or	
SOHT27	HEATING
SOWATR7	WATER HEATING
SOCOOK7	COOKING
SOMANU7	MANUFACTURING
SOGENR7	ELECTRICITY
	GENERATION
SOOTH7	SOME OTHER USE
	INCORRECTLY
	RECORDEDSOURCE
	NOT USED

D-50i. Use for Other Energy Source

I have recorded that another energy source was used in this building but how it was used. What was the other energy source used for?

AFTER ANSWERING EACH APPLICABLE QUESTION (D-50a THROUGH D-50i) → BOX 42

BOX 42

Was electricity used?

Yes → D-69 No → BOX 43

SECTION D

Page 54

D-69. How Electricity Is Purchased

In some areas of the country, consumers may purchase their electricity from more than one supplier. Was the electricity in this building...

[IF ASKED: If electricity is bought from the city, that is considered to be the local utility.]

[READ LIST AND CHECK ALL THAT APPLY.]

ELLOCUT7 Bought from the local utility?

ELNONLU7 Contracted or bought from an independent power producer or non-local

utility?

ELOTSRC7 Bought from someone else, such as a broker?

More than one of these selected, including local utility → D-70
Only one selected or local utility not chosen → BOX 43

DK → BOX 43

D-70. ELLUPCT7

About what percent of the electricity used in this building would you estimate was obtained from the local utility?

Enter a numeric value between 1 and 100:

BOX 43

Was natural gas used?

Yes → D-71

No → BOX 44

D-71. How Natural Gas Is Purchased

{In some areas of the country, consumers may purchase their natural gas from more than one supplier. / Consumers may also be able to purchase their natural gas from more than one supplier.} Was the natural gas in this building...

[READ LIST AND CHECK ALL THAT APPLY.]

NGLOCUT7 Bought from the local utility?

NGOTSRC7 Bought from someone else, such as a non-utility or a broker?

BOX 44

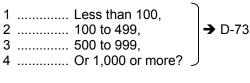
Was bottled gas, LPG, or propane used?

Yes → D-72

No → BOX 45

D-72. PRAMTC7

You mentioned that bottled gas is used in this building. Measured in either gallons or pounds, which range best describes the amount of bottled gas used in 1999...



DK → BOX 45

D-73. PRAUNT7

[ASK IF NOT VOLUNTEERED] Is that in gallons or pounds?

```
1 ..... GALLONS
2 ..... POUNDS
```

	BOX 45	
Was v	s wood used?	
Yes	→ D-74	
No	→ SECTION E	

D-74. WOAMT7

Which range best describes how much wood has been burned in this building in 1999...

1	 Less than 1 cord,
2	 1 to 9 cords,
3	 10 to 20 cords,
4	 Or more than 20 cords?

D-75. WOSRC7

Did you...

1	Purchase all the wood,	→	D-76
2	Obtain it all free of charge,	→	SECTION E
3	Or was some purchased and some free?	→	D-76

DK → SECTION E

SECTION D

Page 56

D-76. WOEXP7

Please give me an estimate of the total amount spent for the wood used in 1999?

[DO NOT ENTER CENTS.]

[** VERIFY NUMBER DIGIT BY DIGIT **]

Enter a numeric value between 1 and 99999: _____ → SECTION E

DK → D-77

D-77. WO5007

"UNFOLDING WOOD EXPENDITURES CATEGORY"

Would you say that less than 500 dollars, about 500 dollars, or more than 500 dollars was spent on wood used in 1999?

1	LESS	→	D-78
2	ABOUT	THAT MANY →	BOX 46 [2]
3	MORE	→	D-79

D-78. WO1007

Would you estimate that less than 100 dollars, about 100, or more than 100 dollars was spent on wood [used in 1999]?

1	LESS	→ BOX 46 [1]
2	ABOUT THA	T MANY → BOX 46 [1]
3	MORE	→ BOX 46 [2]

DK TO ANY ONE OF THESE UNFOLDING QUESTIONS

→ SECTION E

D-79. WO10007

Would you say that less than 1,000 dollars, about 1,000 dollars, or more than 1,000 dollars was spent on wood [used in 1999]?

1	LESS	→	BOX 46 [3]
2	ABOUT THAT	MANY →	BOX 46 [3]
3	MORE	→	D-80	

D-80. WO20007

Would you say that less than 2,000 dollars, about 2,000 dollars, or more than 2,000 dollars was spent on wood [used in 1999]?

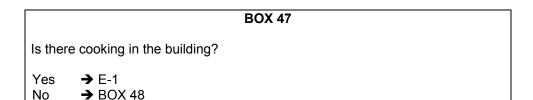
1	LESS	→ BOX 46 [4]
2	ABOUT THAT I	MANY → BOX 46 [4]
3	MORE	→ BOX 46 [5]

BOX 46

WOEXPC7

Go to the numeric code given in brackets in the previous question. This is the auto-coded wood expenditures category.

SECTION E. MISCELLANEOUS EQUIPMENT



E-1. FDRM7

Now I have some questions about different types of equipment that may be used in this building [READ FROM ABOVE]. Is any space used...

...for institutional or commercial food preparation and serving, such as kitchens, cafeterias, steam tables, or warming areas?

```
1 ..... YES
2 ..... NO
```

BOX 48

Is there water heating in the building?

Yes → E-2 No → BOX 49

E-2. HWTRM7

[Is any space used...]

...for any activities requiring large amounts of hot water, such as a commercial dishwasher, laundry room, heated pool, steam room, whirlpool, or showers?

```
1 ...... YES
2 ...... NO
```

BOX 49

Is this building either a clinic or outpatient health care, inpatient or outpatient rehabilitation, or a doctor's or dentist's office?

Yes → E-3 No → BOX 51

E-3. MEDEQP7

Does this building have any equipment for medical diagnosis or treatment, such as X-ray, CAT scan, MRI, dialysis, or ultrasound machines?

Page 58

BOX 50

Is this building a doctor's office?

Yes → Change PBA7 to "Outpatient Health Care" → BOX 51

No → BOX 51

BOX 51

Is electricity used or generated in the building?

Yes → E-5 No → E-4

E-4. Verification Question

I do not have electricity recorded as being used in this building. Is it true that there is not any electricity used in this building?

```
1 ...... TRUE, ELECTRICITY IS <u>NOT</u> USED → E-38
2 ..... FALSE, ELECTRICITY IS USED → E-5
```

E-5. RFGEQP7

Is there any commercial refrigeration or freezer equipment used in this building?

1 YES → E-6 2 NO → E-13

DK → E-13

E-6. RFGWI7

Are there any walk-in refrigeration units?

1 YES → E-7 2 NO → E-8

DK **→** E-8

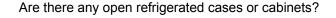
E-7. RFGWIN7

How many [walk-in refrigeration units] are there?

[** PROBE **]

Enter a numeric value between 1 and 999: _____

F_Q	RFGO	D 7
L-U.		



1 YES → E-9 2 NO → E-10

DK **→** E-10

E-9. RFGOPN7

How many [open refrigerated cases or cabinets] are there?

[** PROBE **]

Enter a numeric value between 1 and 999: _____

E-10. RFGCL7

Are there any closed refrigerated cases or cabinets, excluding residential type refrigerators?

1 YES → E-11 2 NO → BOX 52

DK → BOX 52

E-11. RFGCLN7

How many [closed refrigerated cases or cabinets] are there?

[** PROBE **]

Enter a numeric value between 1 and 999: _____

BOX 52

Was at least one type of refrigeration answered "Yes"?

Yes → E-13 No → E-12

E-12. RFGOTH7

I have recorded that there is refrigeration in the building but not the type of refrigeration equipment. What type of refrigeration is found in the building?:

OPEN ANSWER BOX:_____

SECTION E

Page 60

E-13. PCTERM7

Are there any computers used in this building? This is found in Box 12 [on Worksheet 2].

1 YES → E-14 2 NO → E-25

E-14. PCNUM7

About how many computers are used in this building?

[This is found in Box 12 on Worksheet 2.]

Enter a numeric value between 1 and 9999999: _____ → E-25

DK → E-15

E-15. PC1007 "UNFOLDING NUMBER OF COMPUTERS CATEGORY"

Would you estimate that there are less than 100 computers, about 100, or more than 100 computers?

1 LESS → E-16
2 ABOUT THAT MANY → BOX 53 [06]
3 MORE → E-20

E-16. PC507

E-20. PC2507

Would you say that there are less than 50, about 50, or more than 50 computers?

1 LESS → E-17
2 ABOUT THAT MANY → BOX 53 [05]
3 MORE → BOX 53 [05]

Would you say that there are less than 250, about 250, or more than 250 computers?

1 LESS → BOX 53 [06] 2 ABOUT THAT MANY → BOX 53 [07] 3 MORE → E-21

E-17. PC207

Would you say that there are less than 20, about 20, or more than 20 computers?

1 LESS → E-18
2 ABOUT THAT MANY → BOX 53 [04]
3 MORE → BOX 53 [04]

E-21. PC5007

Would you say that there are less than 500, about 500, or more than 500 computers?

1 LESS → BOX 53 [07]
2 ABOUT THAT MANY → BOX 53 [08]
3 MORE → E-22

E-18. PC107

Would you say that there are less than 10, about 10, or more than 10 computers?

1 LESS → E-19
2 ABOUT THAT MANY → BOX 53 [03]
3 MORE → BOX 53 [03]

E-22. PC10007

Would you say that there are less than 1,000, about 1,000, or more than 1,000 computers?

1 LESS → BOX 53 [08] 2 ABOUT THAT MANY → BOX 53 [09] 3 MORE → E-23

→ BOX 53 [11]

E-19. PC57 E-23. PC25007 Would you say that there are less than 5, about 5, or more Would you say that there are less than 2,500, about 2,500, or than 5 computers? more than 2,500 computers? 1 LESS → BOX 53 [01] 1 LESS → BOX 53 [09] 2 ABOUT THAT MANY → BOX 53 [02] 2 ABOUT THAT MANY → BOX 53 [10] 3 MORE → BOX 53 [02] 3 MORE E-24. PC50007 DK TO ANY ONE OF THESE Would you say that there are less than 5,000, about 5,000, or **UNFOLDING QUESTIONS** more than 5,000 computers? → E-25 1 LESS → BOX 53 [10] 2 ABOUT THAT MANY → BOX 53 [11]

3 MORE

BOX 53 PCTRMC7 Go to the numeric code given in brackets in the previous question. This is the auto-coded number of computers category. 01..... 1 to 4 02..... 5 to 9 03 10 to 19 04 20 to 49 05 50 to 99 → E-25 06 100 to 249 07 250 to 499 08 500 to 999 09 1,000 to 2,499 10 2,500 to 4,999 11 5,000 or More

E-25. Office Equipment Types

FAX7

Which of the following types of equipment are used in this building? This is found in Box 12 [on Worksheet 2].

[READ LIST AND CHECK ALL THAT APPLY.]

FAX machines?

PRINTR7 Laser printers? REGSTR7 Electronic cash registers? COPIER7 Photocopiers other than small desktop copiers? NONE OF THESE → BOX E-6	,
"Electronic cash registers" selected "Photocopiers" selected but "Electronic cash registers" not selected Neither "Photocopiers" nor "Electronic cash registers" selected	→ E-26 → E-27 → BOX 54

SECTION E

Page 62

E-26. RGSTRN7

About how many cash registers are used in this building?

[This is found in Box 12 on Worksheet 2.]

[** PROBE **]

Enter a numeric value between 1 and 9999:

"Photocopiers" also selected

→ E-27

"Photocopiers" not selected

→ BOX 54

E-27. COPRN7

About how many photocopiers are used in this building?

[This is found in Box 12 on Worksheet 2.]

[** PROBE **]

Enter a numeric value between 1 and 9999:

BOX 54

Are there 20 or more computers and is the building not open 24 hours a day?

Yes → E-28 No → BOX 55

E-28. RDOFEQ7

How often are the majority of {the computers and the office equipment just mentioned / the computers} turned off when the building is not normally open? Would you say that they are...

- 1 Always turned off,
- 2 Sometimes turned off,
- 3 Or never turned off when the building is not normally open?
- 4 [IF VOLUNTEERED] COMPUTERS ARE "POWERED DOWN"

BOX 55

Is the building normally open at least one hour per week?

Yes → E-29 No → E-31

E-29. LTOHRP7

The next questions are about the lighting inside the building.

What percentage of the {square footage} square feet in this building is lit when the building is normally open?

[IF ASKED: "Normally open" means the hours when the usual building activities occur.]

[IF LIT SQUARE FOOTAGE IS KNOWN BUT NOT THE PERCENT, RECORD SQUARE FOOTAGE IN COMMENTS.]

Enter a numeric value between 0 and 100: ___ → BOX 56

DK → E-30

E-30. LOHRPC7

What is your best estimate of the percent of the square feet in this building that is lit? Would you say it is...

BOX 56

Is the building open 24 hours a day?

Yes → BOX 57 No → E-31

E-31. LTNHRP7

What percentage of the {square footage} square feet is lit during off hours, that is, hours when the building is not normally open? Exclude the space lit by emergency lighting.

[IF LIT SQUARE FOOTAGE IS KNOWN BUT NOT THE PERCENT, RECORD SQUARE FOOTAGE IN COMMENTS.]

Enter a numeric value between 0 and 100: → BOX 57

DK → E-32

E-32. LNHRPC7

What is your best estimate of the percent lit during off hours? Would you say it is...

 Page 64



Is the percent lit when open or closed greater than zero?

Yes → E-33 No → E-38

E-33. Light Bulb Types

Please look at Reference 5. Was any of the square footage in this building lit by...

[READ LIST AND CHECK ALL THAT APPLY. THERE MUST BE AT LEAST ONE TYPE OF LIGHTING.]

FLUOR7 Fluorescent lighting other than compact fluorescent bulbs? CFLR7 Compact fluorescent bulbs? BULB7 Incandescent light bulbs, other than halogen bulbs? HALO7 Halogen bulbs? HID7 High intensity discharge (HID) lights such as high pressure sodium, metal halide or mercury vapor? OTLT7 Some other type of lighting? → E-34	3OX 58
--	--------

E-34. **OTLTX7**

What type of bulb is the other type of lighting?:

BOX 58

Is there more than one type of lighting?

Yes → E-35 No → BOX 59

E-35. Percent Lighted by Each Type of Bulb

The next questions are about the percent of floorspace lit by the types of lighting you just mentioned. Please keep in mind:

One, we are talking about only the <u>lighted portion</u> of the building and, two, more than one type of bulb can light the same area, so these percents can add up to more than 100.

FOR <u>EACH</u> TYPE OF BULB GIVEN IN E-33, GO TO CORRESPONDING QUESTION E-35a THROUGH E-35f

E-35a. BULBP7

What percent of the lighted area in this building is lit by the fluorescent lighting?

[** PROBE **]

Enter a numeric value between 0 and 100: ____

E-35b.	CFLRP7
	What percent of the lighted area in this building is lit by the compact fluorescent bulbs?
	[** PROBE **]
	Enter a numeric value between 0 and 100:
E-35c.	BULBP7
	What percent of the lighted area in this building is lit by the incandescent bulbs?
	[** PROBE **]
	Enter a numeric value between 0 and 100:
E-35d.	HALOP7
	What percent of the lighted area in this building is lit by the halogen lighting?
	[** PROBE **]
	Enter a numeric value between 0 and 100:
E-35e.	HIDP7
	What percent of the lighted area in this building is lit by the high intensity discharge lights?
	[** PROBE **]
	Enter a numeric value between 0 and 100:
E-35f.	OTLTP7
	What percent of the lighted area in this building is lit by the other lighting type?
	[** PROBE **]
	Enter a numeric value between 0 and 100:

BOX 59

Are fluorescent bulbs used?

Yes → E-36 No → BOX 60

SECTION E

Page 66

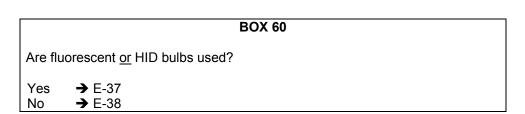
E-36. SREF7

The next three questions are about lighting conservation features. *These features would be checked off in Box 11 on Worksheet 2.* Does your lighting system have any...

Specular reflectors specifically designed to increase the amount of light from a fluorescent fixture?

[IF ASKED: A specular reflector consists of a reflective surface or panel attached to a fluorescent lamp to direct a greater fraction of the lamp's light to the room.]





E-37. HEB7

The next two questions are about lighting conservation features. These features would be checked off in Box 11 on Worksheet 2. Does your building's interior lighting system have any...

Electronic ballasts?

[IF ASKED: A ballast is the transformer for fluorescent and HID lamps which provides the necessary current, voltage, and wave-form conditions to operate the lamp. Electronic ballasts operate lamps using electronic switching power supply circuits.]

E-38. SKYLT7

[Does your building have any...]

Skylights or atriums specifically designed for the purpose of providing light?

1	 YES
2	 NO

E-39. WINTYP7

Does this building have...

1 Single paned windows,	
2 Multi-paned windows [double or triple paned],	→ E-40
3 Or a combination of both of these types of windows?	J
4 [IF VOLUNTEERED] NO WINDOWS IN BUILDING →	SECTION F

E-40. TRG7

Dο	any of	these	windows	have	tinted of	or refl	ective	glass?
-	arry or	111000	WILLIACTED	IIUVC	tillitea t	01 1011	COLIVE	giassi

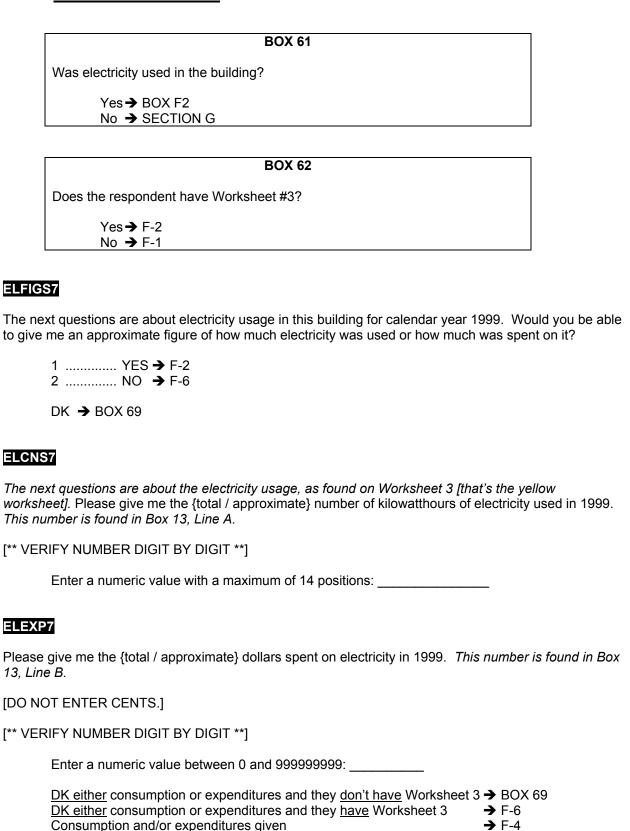
1 YES

F-1.

F-2.

F-3.

SECTION F. ELECTRICITY USAGE



F-4. ELSTDAT7

What is the starting date for these electricity usage figures? This is found in Box 13, Line C.

[ENTER DATE AS MM-DD-YYYY. IF THE DAY IS NOT KNOWN, ENTER "15."] ..-.-....

F-5. **ELENDAT7**

What is the ending date? This is also found in Box 13, Line C.

[ENTER DATE AS MM-DD-YYYY. IF THE DAY IS NOT KNOWN, ENTER "15."] ..-..-.... → F-18

F-6. ELX5K7 "UNFOLDING ELECTRICITY EXPENDITURES CATEGORY"

I understand that it may be difficult to give exact figures. However, your consumption can be estimated if you know approximately how much you spent on electricity in 1999.

Would you estimate that the amount of dollars spent on electricity for this building in 1999 was less than 5,000 dollars, about 5,000, or more than 5,000 dollars?

```
1 ...... LESS → F-7
2 ...... ABOUT THAT MUCH → BOX 63 [3]
3 ...... MORE → F-9
```

F-7. **ELX2K7**

Would you estimate that the amount of dollars spent on electricity [for this building in 1999] was less than 2,000 dollars, about 2,000, or more than 2,000 dollars?

```
1 ...... LESS → F-8
2 ...... ABOUT THAT MUCH → BOX 63 [2]
3 ...... MORE → BOX 63 [3]
```

F-8. **ELX5007**

Would you estimate that the amount of dollars spent on electricity [for this building in 1999] was less than 500 dollars, about 500, or more than 500 dollars?

```
1 ...... LESS → BOX 63 [1]
2 ...... ABOUT THAT MUCH → BOX 63 [1]
3 ...... MORE → BOX 63 [2]
```

DK TO ANY ONE OF THESE UNFOLDING QUESTIONS → F-12

F-9. **ELX20K7**

Would you estimate that the amount of dollars spent on electricity [for this building in 1999] was less than 20,000 dollars, about 20,000, or more than 20,000 dollars?

1	l	LESS		→	вох	63	[4]
2	/	ABOUT	THAT I	MUCH→	BOX	63	[4]
3	r	MORE		-	F-10		

F-10. **ELX50K7**

Would you estimate that the amount of dollars spent on electricity [for this building in 1999] was less than 50,000 dollars, about 50,000, or more than 50,000 dollars?

```
1 ...... LESS → BOX 63 [5]
2 ...... ABOUT THAT MUCH → BOX 63 [5]
3 ...... MORE → F-11
```

F-11. ELX200K7

Would you estimate that the amount of dollars spent on electricity [for this building in 1999] was less than 200,000 dollars, about 200,000, or more than 200,000 dollars?

1	 LESS	→	BOX	63	[6]	l
2	 ABOUT THAT	MUCH→	BOX	63	[6]	
3	 MORE	→	BOX	63	[7]	ĺ

Page 70

	BOX 63	
	ELEXPC7	
1	\$1 to \$500	
2	\$501 to \$2,000	
3	\$2,001 to \$5,000	
4	\$5,001 to \$20,000	→ F-18
5	\$20,001 to \$50,000	
6	\$50,001 to \$200,000	
7	Over \$200,000	J

F-12. ELC100K7

"UNFOLDING ELECTRICITY CONSUMPTION CATEGORY"

Would you estimate that the electricity <u>usage</u> in this building in 1999 was less than 100,000 kilowatthours, about 100,000, or more than 100,000 kilowatthours?

1	LESS	→ F-13
2	ABOUT THAT	MUCH → BOX 64 [3]
3	MORE	→ F-15

F-13. ELC50K7

Would you estimate that the electricity usage [in this building in 1999] was less than 50,000 kilowatthours, about 50,000, or more than 50,000 kilowatthours?

1	LESS	→ F-14
2	ABOUT THAT	MUCH → BOX 64 [2]
3	MORF	→ BOX 64 [3]

F-14. **ELC20K7**

Would you estimate that the electricity usage [in this building in 1999] was less than 20,000 kilowatthours, about 20,000, or more than 20,000 kilowatthours?

1	LESS	→ BOX 64 [1]
2	ABOUT THAT	MUCH → BOX 64 [1]
3	MORE	→ BOX 64 [2]

DK TO ANY ONE OF THESE UNFOLDING QUESTIONS → BOX 69

F-15. **ELC200K7**

Would you estimate that the electricity usage [in this building in 1999] was less than 200,000 kilowatthours, about 200,000, or more than 200,000 kilowatthours?

1	LESS	→ BOX 64 [4]
2	ABOUT THAT	MUCH → BOX 64 [4]
3	MORE	→ F-16

F-16. ELC500K7

Would you estimate that the electricity usage [in this building in 1999] was less than 500,000 kilowatthours, about 500,000, or more than 500,000 kilowatthours?

1	LESS	→	BOX	64	[5]
2	ABOUT THAT	MUCH→	BOX	64	[5]
3	MORE	→	F-17		

F-17. **ELC2M7**

Would you estimate that the electricity usage [in this building in 1999] was less than 2 million kilowatthours, about 2 million, or more than 2 million kilowatthours?

1 LESS	→ BOX 64 [6]
2 ABOUT THAT I	MUCH → BOX 64 [6]
3 MORE	→ BOX 64 [7]

	BOX 64			
ELCNSC7				
1	1 to 20,000 kWh			
2	20,001 to 50,000 kWh			
3	50,001 to 100,000 kWh			
4	100,001 to 200,000 kWh	→ F-18		
5	200,001 to 500,000 kWh			
6	500,001 to 2,000,000 kWh			
7	Over 2,000,000)		

F-18. **ELOTBD7**

Is any consumption from other buildings included {in these figures / in this estimate}?

1 YES → F-19 2 NO → F-20

DK → F-20

F-19. **ELOTSF7**

What is the approximate square footage of the <u>other</u> buildings that are included {in these figures / in this estimate}?

[** PROBE **]

Enter a numeric value between 1 and 999999999:

F-20. **ELOTUS7**

{Do these figures / Does this estimate} include charges for any <u>other</u> major electricity usage outside the building, such as parking lot lights, exterior lights, signs or billboards, large pumps, or swimming pools?

1 YES 2 NO

BOX 65

Was any electricity purchased from a non-local utility or independent power producer?

Yes → F-21 No → BOX 66

F-21. INCNONU7

{Do these figures / Does this estimate} include all the electricity from the independent power producer, non-local utility, or broker?

1 YES → BOX 66 2 NO → F-22

DK → BOX 66

This document is a paper representation of the 1999 Commercial Buildings Energy Consumption Survey, which was administered as a computer-assisted telephone interview.

Page 72

F-22. Open-Ended Question

What was not included?

[DESCRIBE THE ADDITIONAL CHARGES IN THE BOX.]

OPEN ANSWER BOX:

BOX 66

Were <u>either</u> the <u>exact</u> consumption <u>or</u> expenditures given (or both)?

Yes → BOX 67 No → BOX 69

BOX 67

If there is a 1995 regression estimate, are <u>either</u> the consumption <u>or</u> expenditures <u>outside</u> of the specified range of the 1995 regression estimates (less than 1/13 of <u>or</u> more than 8 times the 1995 estimate)?

Yes (fail regression check) → BOX 69
No (pass regression check) → BOX 68
No 1995 regression estimate → SECTION G

BOX 68

Were both the exact consumption and expenditures given?

Yes → SECTION G No → BOX 69

BOX 69

Is this building from the 1995 sample <u>and</u> did the building have only one electricity supplier in that survey?

Yes → F-23 No → F-30

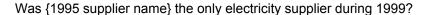
F-23. **EL95SPV7**

Does {1995 supplier name} still supply electricity to the building [READ FROM ABOVE]?

1 YES → F-24 2 NO → F-30

DK → SECTION G

F-24. EL951SP7



1 YES 2 NO

F-25. ELNAC957 F-26. **Account Numbers for Accounts With Same** Supplier as 1995 How many different electricity accounts does this building have with {1995 supplier name}? FOR EACH ACCOUNT GIVEN IN F-25, ASK: Enter a numeric value between 0 and 999: Please give me the {first / next} electricity account number for {1995 supplier name}. → BOX 70 0 accounts 1-10 accounts → F-26 [** VERIFY NUMBER DIGIT BY DIGIT **] More than 10 accounts → BOX 71

DK→ BOX 70

AFTER EACH ACCOUNT FINISHED → BOX 70

BOX 70

Were <u>any</u> consumption <u>or</u> expenditure figures given (exact <u>or</u> categories)?

Yes → BOX 71 No → F-27

F-27. **ELOTB957**

{Does the bill or statement / Do the bills or statements} from {1995 supplier name} cover just this building or are other buildings covered as well?

1 JUST THIS BUILDING \rightarrow F-29 2 OTHER BUILDING(S) \rightarrow F-28 DK \rightarrow F-29

F-28. **ELOTS957**

What is the approximate square footage of the <u>other</u> buildings included on {the bill or statement / the bills or statements}?

[** PROBE **]

Enter a numeric value between 1 and 999999999:

F-29. **ELOTU957**

{Does the bill or statement / Do the bills or statements} include charges for any <u>other</u> major electricity usage outside the building, such as parking lot lights, exterior lights, signs or billboards, large pumps or swimming pools?

1YES 2NO

R	OX	71

Was the 1995 supplier the only supplier of electricity?

Yes → SECTION G

No **→** F-30

F-30. **ELNUMSP7**

In some parts of the country, customers can purchase energy from more than one supplier.

How many {different / other} companies supplied electricity to this building in 1999?

Enter a numeric value between 1 and 10: ___

DK → SECTION G

F-31. Electricity Suppliers (Other Than 1995 Supplier)

What is the name of the {first / next} supplier that provided electricity to this building in 1999?

[START TYPING THE NAME OF THE ELECTRIC SUPPLIER TO SEE THE LOOK-UP TABLE. IF THE SUPPLIER NAME DOES NOT APPEAR ON THE LIST, ENTER "OTHER".]:

Supplier found in "look-up table" → F-38
Supplier not found, "OTHER" entered → F-32

F-32.	Supp	lier	Name

[ENTER THE NAME OF THE SUPPLIER.]:

F-33. Supplier Street Address

What is the address for {name of supplier}, beginning with the street?:

F-34. Supplier P.O. Box or Suite Number

Is there a post office box or suite number?

[IF NOT, PRESS ENTER.]:

F-36. Supplier State

What is the state?

F-35. Supplier City

What is the city?:

Than 1995

Supplier Zip Code

F-37.

F-39.

And what is the zip code?: _____

F-38. ELNAC17 ELNAC27

How many different electricity accounts does this building have with {name of supplier}?

[ENTER THE TWO LETTER ABBREVIATION.]: ___

Enter a numeric value between 0 and 999:

0 accounts → BOX 72 1-10 accounts → F-39 More than 10 accounts → Back to F-31 if

More than 10 accounts → Back to F-31 if more suppliers, or SECTION G if no others

number for {name of supplier}.

[** VERIFY NUMBER DIGIT BY DIGIT **]

DK → BOX 72

AFTER EACH ACCOUNT FINISHED → BOX 72

Account Numbers for Suppliers Other

FOR EACH ACCOUNT GIVEN IN F-38, ASK:

Please give me the {first / next} electricity account

R	OX	72
$\mathbf{-}$	\mathbf{v}	14

Was any electricity purchased from a non-local utility or independent power producer?

Yes → F-40 No → BOX 73

F-40. ELNONU17 ELNONU27

You mentioned earlier that you purchase electricity from an independent power producer, non-local utility, or broker. Is {name of supplier} one of those companies?

1 YES 2 NO

BOX 73

Were <u>any</u> consumption <u>or</u> expenditure figures given (exact <u>or</u> category)?

Yes → Back to F-31 for next supplier, or SECTION G if no others No → F-41

F-41. ELOTB17 ELOTB27

{Does the bill or statement / Do the bills or statements} from {name of supplier} cover just this building or are other buildings covered as well?

1 JUST THIS BUILDING \rightarrow F-43 2 OTHER BUILDING(S) \rightarrow F-42

DK → F-43

F-42. ELOTS17 ELOTS27

What is the approximate square footage of the <u>other</u> buildings included on the {the bill or statement / the bills or statements}?

[** PROBE **]

Enter a numeric value between 1 and 999999999:

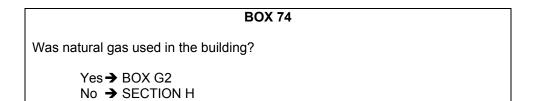
F-43. ELOTU17 ELOTU27

{Does the bill or statement / Do the bills or statements} include charges for any <u>other</u> major electricity usage outside the building, such as parking lot lights, exterior lights, signs or billboards, large pumps or swimming pools?

1 YES 2 NO

GO BACK TO F-31 IF MORE SUPPLIERS, OR TO SECTION G IF NO MORE SUPPLIERS

SECTION G. NATURAL GAS USAGE



BOX 75

Does the respondent have Worksheet #3?

Yes → G-2
No → G-1

G-1. NGFIGS7

The next questions are about natural gas usage in this building for calendar year 1999. Would you be able to give me an approximate figure of how much natural gas was used or how much was spent on it?

1 YES → G-2 2 NO → G-8 DK → BOX 82

G-2. NGUNIT7

The next questions are about the natural gas usage, as found on Worksheet 3 [that's the yellow worksheet].

Look at Box 14, Line A. In what units is your natural gas measured? Is it in...

2 3 4 5		Hundred cubic feet (Ccf), Therms, Thousand cubic feet (Mcf), Dekatherms, Or cubic feet (cf)? [IF VOLUNTEERED] SOME	
Dł	< → G-4		

G-3. NGUNITX7

What are the other units?:

G-4. NGCNS7

Please give me the {total / approximate} amount of natural gas used in 1999. *This number is found in Box 14, Line A.*

[** VERIFY NUMBER DIGIT BY DIGIT **]

Enter a numeric value with a maximum of 14 positions:

G-5. NGEXP7

Please give me the {total / approximate} dollars spent on natural gas in 1999. *This number is found in Box 14. Line B.*

[DO NOT ENTER CENTS.]

[** VERIFY NUMBER DIGIT BY DIGIT **]

Enter a numeric value between 1 and 999999999:

<u>DK either</u> consumption or expenditures and they <u>don't have</u> Worksheet 3 → BOX 82 <u>DK either</u> consumption or expenditures and they <u>have</u> Worksheet 3 → G-8 Consumption <u>and/or</u> expenditures given → G-6

G-6. NGSTDAT7

What is the starting date for these natural gas usage figures? This is found in Box 14, Line C.

[ENTER DATE AS MM-DD-YYYY. IF THE DAY IS NOT KNOWN, ENTER "15."] ..-..-....

G-7. NGENDAT7

What is the ending date? This is also found in Box 14, Line C.

[ENTER DATE AS MM-DD-YYYY. IF THE DAY IS NOT KNOWN, ENTER "15."] ..-..-.... → G-20

G-8. NGX5K7

"UNFOLDING NATURAL GAS EXPENDITURES CATEGORY"

I understand that it may be difficult to give exact figures. However, your consumption can be estimated if you know approximately how much you spent on natural gas in 1999.

Would you estimate that the amount of dollars spent on natural gas for this building in 1999 was less than 5,000 dollars, about 5,000, or more than 5,000 dollars?

1	LESS	→ G-9
2	ABOUT THA	T MUCH → BOX 76 [3]
3	MORE	→ G-11

G-9. NGX2K7

Would you estimate that the amount of dollars spent on natural gas [for this building in 1999] was less than 2,000 dollars, about 2,000, or more than 2,000 dollars?

1	LESS	→	G-10	
2	ABOUT	THAT MUCH→	BOX 76	[2]
3	MORE	→	BOX 76	[3

G-10. NGX5007

Would you estimate that the amount of dollars spent on natural gas [for this building in 1999] was less than 500 dollars, about 500, or more than 500 dollars?

1	LESS	→ BOX 76 [1]
2	ABOUT THAT	MUCH → BOX 76 [1]
3	MORE	→ BOX 76 [2]

DK TO ANY ONE OF THESE UNFOLDING QUESTIONS → G-14

G-11. NGX20K7

Would you estimate that the amount of dollars spent on natural gas [for this building in 1999] was less than 20,000 dollars, about 20,000, or more than 20,000 dollars?

1	LESS	→ BOX 76 [4]
2	ABOUT THA	T MUCH → BOX 76 [4]
3	MORF	→ G-12

G-12. NGX50K7

Would you estimate that the amount of dollars spent on natural gas [for this building in 1999] was less than 50,000 dollars, about 50,000, or more than 50,000 dollars?

1	LESS		→	BOX	76	[5]
2	ABOU	T THAT	MUCH→	BOX	76	[5]
3	MORE	<u> </u>	→	G-13		

G-13. NGX200K7

Would you estimate that the amount of dollars spent on natural gas [for this building in 1999] was less than 200,000 dollars, about 200,000, or more than 200,000 dollars?

```
1 ...... LESS → BOX 76 [6]
2 ...... ABOUT THAT MUCH → BOX 76 [6]
3 ...... MORE → BOX 76 [7]
```

BOX 76 NGEXPC7 1 \$1 to \$500 2 \$501 to \$2,000 3 \$2,001 to \$5,000 4 \$5,001 to \$20,000 → G-20 5 \$20,001 to \$50,000 6 \$50,001 to \$200,000 7 Over \$200,000

Page 79

G-14. NGC10K7

"UNFOLDING NATURAL GAS CONSUMPTION CATEGORY"

Would you estimate that the natural gas <u>usage</u> in this building in 1999 was less than 10,000 therms, about 10,000, or more than 10,000 therms?

[IF RESPONDENT HAS THIS ESTIMATE IN A UNIT OTHER THAN THERMS, RECORD THE UNIT IN COMMENTS.]

1	LESS	→ G-15
2	ABOUT THA	T MUCH → BOX 77 [3]
3	MORE	→ G-17

G-15. NGC5K7

Would you estimate that the natural gas usage [in this building in 1999] was less than 5,000 therms, about 5,000, or more than 5,000 therms?

1	 LESS		→	G-16		
2	 ABOUT	THAT	MUCH→	BOX	77	[2]
3	 MORE		→	BOX	77	[3]

G-16. NGC2K7

Would you estimate that the natural gas usage [in this building in 1999] was less than 2,000 therms, about 2,000, or more than 2,000 therms?

```
1 ...... LESS → BOX 77 [1]
2 ...... ABOUT THAT MUCH → BOX 77 [1]
3 ..... MORE → BOX 77 [2]
```

DK TO ANY ONE OF THESE UNFOLDING QUESTIONS → BOX 82

G-17. NGC20K7

Would you estimate that the natural gas usage [in this building in 1999] was less than 20,000 therms, about 20,000, or more than 20,000 therms?

1	 LESS	→	BOX 77	[4]
2	 ABOUT THAT	MUCH→	BOX 77	[4]
3	 MORE	→	G-18	

G-18 NGC50K7

Would you estimate that the natural gas usage [in this building in 1999] was less than 50,000 therms, about 50,000, or more than 50,000 therms?

1	 LESS	→	BOX 77	[5]
2	 ABOUT THAT	MUCH→	BOX 77	[5]
3	 MORE	→	G-19	

G-19. NGC1M7

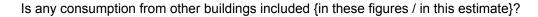
Would you estimate that the natural gas usage [in this building in 1999] was less than one million therms, about one million, or more than one million therms?

1	 LESS	→	BOX	77	[6]
2	 ABOUT THAT	MUCH→	BOX	77	[6]
3	 MORE	→	BOX	77	[7]

BOX 77 NGCNSC7 1 1 to 2,000 ccf 2 2,001 to 5,000 ccf 3 5,001 to 10,000 ccf 4 10,001 to 20,000 ccf 5 20,001 to 50,000 ccf 6 50,001 to 1,000,000 ccf 7 Over 1,000,000 ccf

Page 80

G-20. NGOTBD7



1 YES → G-21 2 NO → G-22

DK → G-22

G-21. NGOTSF7

What is the approximate square footage of the <u>other</u> buildings that are included {in these figures / in this estimate}?

[** PROBE **]

Enter a numeric value between 1 and 999999999:

G-22. NGOTUS7

{Do these figures / Does this estimate} include charges for any <u>other</u> major natural gas usage outside the building, such as for kilns, gas space heaters, exterior or decorative lighting, compressed natural gas vehicles, or pumps not used in the building?

1 YES 2 NO

BOX 78

Was any natural gas purchased from a non-local utility?

Yes → G-23 No → BOX 79

G-23. INCTRGS7

{Do these figures / Does this estimate} include all the natural gas from the non-utility or broker?

1 YES → BOX 79 2 NO → G-24

DK → BOX 79

G-24. Open-Ended Question

What was not included?

[DESCRIBE THE ADDITIONAL CHARGES IN THE BOX.]

OPEN ANSWER BOX: _____

BOX 79

Were either the exact consumption or expenditures given (or both)?

Yes→ BOX 80

No → BOX 82

BOX 80

If there is a 1995 regression estimate, are either the consumption or expenditures outside of the specified range of the 1995 regression estimates (less than 1/13 of or more than 13 times the 1995 estimate)?

Yes (fail regression check) → BOX 82 No (pass regression check) → BOX 81

No 1995 regression estimate → SECTION H

BOX 81

Were both the exact consumption and expenditures given?

Yes → SECTION H

No → BOX 82

BOX 82

Is this building from the 1995 sample and did the building have only one electricity supplier in that survey?

Yes → G-25

No → G-32

G-25. NG95SPV7

Does {1995 supplier name} still supply natural gas to the building [READ FROM ABOVE]?

1 YES → G-26

2 NO → G-32

DK → SECTION H

G-26. NG951SP7

Was {1995 supplier name} the only natural gas supplier during 1999?

1 YES

2 NO

SECTION G

Page 82

G-27. NGNAC957

How many different natural gas accounts does this building have with {1995 supplier name}?

Enter a numeric value between 0 and 999:

0 accounts

→ BOX 83

1-10 accounts

→ G-28

More than 10 accounts → BOX 84

DK→ BOX 83

G-28. Account Numbers for Accounts With Same Supplier as 1995

FOR EACH ACCOUNT GIVEN IN G-27, ASK:

Please give me the {first / next} natural gas account number for {1995 supplier name}.

[** VERIFY NUMBER DIGIT BY DIGIT **]

AFTER EACH ACCOUNT FINISHED → BOX 83

BOX 83

Were <u>any</u> consumption <u>or</u> expenditure figures given (exact <u>or</u> categories)?

Yes → BOX G-8

No **→** G-29

G-29. NGOTB957

{Does the bill or statement / Do the bills or statements} from {1995 supplier name} cover just this building or are other buildings covered as well?

1 JUST THIS BUILDING → G-31

2 OTHER BUILDING(S) → G-30

DK → G-31

G-30. NGOTS957

What is the approximate square footage of the <u>other</u> buildings included on {the bill or statement / the bills or statements}?

[** PROBE **]

Enter a numeric value between 1 and 999999999:

G-31. NGOTU957

{Does the bill or statement / Do the bills or statements} include charges for any <u>other</u> major natural gas usage outside the building, such as for kilns, gas space heaters, exterior or decorative lighting, compressed natural gas vehicles, or pumps not used in the building?

1 YES

2 NO

BOX 84

Was 1995 supplier the only supplier of natural gas?

Yes → SECTION H

No → G-32

G-32. NGNUMSP7

In some parts of the country, customers can purchase energy from more than one supplier.

How many {different / other} companies supplied natural gas to this building in 1999?

Enter a numeric value between 1 and 10: ___

DK → SECTION F

G-33. Natural Gas Suppliers (Other Than 1995 Supplier)

What is the name of the {first / next} supplier that provided electricity to this building in 1999?

[START TYPING THE NAME OF THE NATURAL GAS SUPPLIER TO SEE THE LOOK-UP TABLE. IF THE SUPPLIER NAME DOES NOT APPEAR ON THE LIST, ENTER "OTHER".]:

Supplier found in "Look-Up Table" → G-40 Supplier not found, "OTHER" entered → G-34

G-34.	Sunn	lior	Name
G-34.	อนมม	niei	INAIIIE

[ENTER THE NAME OF THE SUPPLIER.]:

G-35. Supplier Street Address

What is the address for {name of supplier}, beginning with the street?:

G-36. Supplier P.O. Box or Suite Number

Is there a post office box or suite number?

[IF NOT, PRESS ENTER.]:

G-37. Supplier City

What is the city?:

G-38. Supplier State

What is the state?

G-39.

And what is the zip code?: _____

Supplier Zip Code

[ENTER THE TWO LETTER ABBREVIATION.]: ___

G-40. NGNAC17 NGNAC27

How many different natural gas accounts does this building have with {name of supplier}?

Enter a numeric value between 0 and 999:

0 accounts 1-10 accounts → BOX 85 → G-41

More than 10 accounts → Back to G-33 if more suppliers, or SECTION H if no others

DK → BOX 85

G-41. Account Numbers for Suppliers Other Than 1995

FOR EACH ACCOUNT GIVEN IN F-38, ASK:

Please give me the {first / next} natural gas account number for {name of supplier}.

[** VERIFY NUMBER DIGIT BY DIGIT **]

AFTER EACH ACCOUNT FINISHED → BOX 85

BOX 85

Was any natural gas purchased from a non-local utility?

Yes → G-42 No → BOX 86

G-42. NG 1917 NG 194	G-42.	NGTG17	NGTG27
----------------------	-------	--------	--------

You mentioned earlier that you purchase natural gas from a non-local utility or a broker. Is {name of supplier} one of those companies?

1 YES 3 NO

BOX 86

Were <u>any</u> consumption <u>or</u> expenditure figures given (exact <u>or</u> category)?

Yes → Back to G-33 for next supplier, or SECTION H if no others No → G-43

G-43. NGOTB17 NGOTB27

{Does the bill or statement / Do the bills or statements} from {name of supplier} cover just this building or are other buildings covered as well?

1 JUST THIS BUILDING → G-45 2 OTHER BUILDING(S) → G-44

DK → G-45

G-44. NGOTS17 NGOTS27

What is the approximate square footage of the <u>other</u> buildings included on the {the bill or statement / the bills or statements}?

[** PROBE **]

Enter a numeric value between 1 and 999999999:

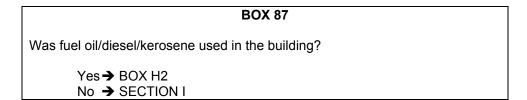
G-45. NGOTU17 NGOTU27

{Does the bill or statement / Do the bills or statements} include charges for any <u>other</u> major natural gas usage outside the building, such as for kilns, gas space heaters, exterior or decorative lighting, compressed natural gas vehicles, or pumps not used in the building?

1 YES 2 NO

GO BACK TO G-33 IF MORE SUPPLIERS, OR TO SECTION H IF NO MORE SUPPLIERS

SECTION H. FUEL OIL / DIESEL / KEROSENE USAGE



BOX 88

Does the respondent have Worksheet #3?

Yes → H-2
No → H-1

H-1. FKFIGS7

The next questions are about {fuel oil / diesel / kerosene} usage in this building for calendar year 1999. Would you be able to give me an approximate figure of how much {fuel oil / diesel / kerosene} was used or how much was spent on it?

1 YES → H-2 2 NO → H-7 DK → BOX 93

H-2. FKCNS7

The next questions are about the fuel oil, diesel, or kerosene usage, as found on Worksheet 3 [that's the yellow worksheet].

Please give me the {total / approximate} number of gallons of {fuel oil / diesel / kerosene} purchased in 1999. *This number is found in Box 15, Line A.*

[** VERIFY NUMBER DIGIT BY DIGIT **]

Enter a numeric value with a maximum of 14 positions: ______

SECTION H

Page 86

H-3. FKEXP7

Please give me the {total / approximate} dollars spent on {fuel oil / diesel / kerosene} in 1999. *This number is found in Box 15, Line B.*

[DO NOT ENTER CENTS.]

[** VERIFY NUMBER DIGIT BY DIGIT **]

Enter a numeric value between 0 and 999999999:

<u>DK either</u> consumption or expenditures and they <u>don't have</u> Worksheet 3 → BOX 93

DK either consumption or expenditures and they have Worksheet 3

→ H-7

Consumption <u>and/or</u> expenditures answered greater than zero

→ H-4

Both consumption and expenditures zero or one zero and one DK

→ H-6

H-4. FKSTDAT7

What is the first delivery date for these {fuel oil / diesel / kerosene} purchases? This is found in Box 15, Line C.

[ENTER DATE AS MM-DD-YYYY. IF THE DAY IS NOT KNOWN, ENTER "15."] ..-.-....

H-5. FKENDAT7

What is the last delivery date? This is also found in Box 15, Line C.

[ENTER DATE AS MM-DD-YYYY. IF THE DAY IS NOT KNOWN, ENTER "15."] ..-..-.... → H-19

H-6. **FKPRE997**

Was any fuel oil purchased or delivered earlier than 1999?

H-7. **FKX5K7**

"UNFOLDING FUEL OIL EXPENDITURES CATEGORY"

I understand that it may be difficult to give exact figures. However, your consumption can be estimated if you know approximately how much you spent on {fuel oil / diesel / kerosene} in 1999.

Would you estimate that the amount of dollars spent on {fuel oil / diesel / kerosene} for this building in 1999 was less than 5,000 dollars, about 5,000, or more than 5,000 dollars?

1	LESS	→ H-8	
2	ABOUT	THAT MUCH → BOX 89 [3	3]
3	MORE	→ H-10	

H-8. **FKX2K7**

Would you estimate that the amount of dollars spent on {fuel oil / diesel / kerosene} [for this building in 1999] was less than 2,000 dollars, about 2,000, or more than 2,000 dollars?

```
1 ...... LESS → H-9
2 ...... ABOUT THAT MUCH → BOX 89 [2]
3 ...... MORE → BOX 89 [3]
```

H-9. FKX5007

Would you estimate that the amount of dollars spent on {fuel oil / diesel / kerosene} [for this building in 1999] was less than 500 dollars, about 500, or more than 500 dollars?

```
1 ...... LESS → BOX 89 [1]
2 ...... ABOUT THAT MUCH → BOX 89 [1]
3 ...... MORE → BOX 89 [2]
```

DK TO ANY ONE OF THESE UNFOLDING QUESTIONS → H-13

H-10. FKX20K7

Would you estimate that the amount of dollars spent on {fuel oil / diesel / kerosene} [for this building in 1999] was less than 20,000 dollars, about 20,000, or more than 20,000 dollars?

1	LESS	→ BOX 89 [4]
2	ABOUT THAT	MUCH → BOX 89 [4]
3	MORE	→ H-11

H-11. FKX50K7

Would you estimate that the amount of dollars spent on {fuel oil / diesel / kerosene} [for this building in 1999] was less than 50,000 dollars, about 50,000, or more than 50,000 dollars?

1	LESS	→	BOX 89 [5]
2	ABOUT THAT	MUCH→	BOX 89 [5]
3	MORE	→	H-12

H-12. FKX200K7

Would you estimate that the amount of dollars spent on {fuel oil / diesel / kerosene} [for this building in 1999] was less than 200,000 dollars, about 200,000, or more than 200,000 dollars?

```
1 ...... LESS → BOX 89 [6]
2 ...... ABOUT THAT MUCH → BOX 89 [6]
3 ..... MORE → BOX 89 [7]
```

FKEXPC7 1 \$1 to \$500 2 \$501 to \$2,000 3 \$2,001 to \$5,000 4 \$5,001 to \$20,000 5 \$20,001 to \$50,000 6 \$50,001 to \$200,000 7 Over \$200,000

H-13. FKC2K7

"UNFOLDING FUEL OIL CONSUMPTION CATEGORY"

Would you estimate that the amount of {fuel oil / diesel / kerosene} purchased for this building in 1999 was less than 2,000 gallons, about 2,000, or more than 2,000 gallons?

1	LESS	→	H-14	
2	ABOUT	THAT MUCH →	BOX 90	[3]
3	MORE	→	H-16	

H-14. FKC1K7

Would you estimate that the amount of {fuel oil / diesel / kerosene} purchased [for this building in 1999] was less than 1,000 gallons, about 1,000, or more than 1,000 gallons?

1	LESS	→ H-15
2	ABOUT THAT	MUCH→ BOX 90 [2]
3	MORF	→ BOX 90 [3]

H-15. FKC5007

Would you estimate that the amount of {fuel oil / diesel / kerosene} purchased [for this building in 1999] was less than 500 gallons, about 500, or more than 500 gallons?

1	LESS	→ BOX 90 [1]
2	ABOUT THAT	MUCH→ BOX 90 [1]
3	MORE	→ BOX 90 [2]

DK TO ANY ONE OF THESE UNFOLDING QUESTIONS → BOX 93

H-16. **FKC5K7**

Would you estimate that the amount of {fuel oil / diesel / kerosene} purchased [for this building in 1999] was less than 5,000 gallons, about 5,000, or more than 5,000 gallons?

1	LESS	→ BOX 90 [4]
2	ABOUT THAT	MUCH → BOX 90 [4]
3	MORE	→ H_17

H-17. FKC10K7

Would you estimate that the amount of {fuel oil / diesel / kerosene} purchased [for this building in 1999] was less than 10,000 gallons, about 10,000, or more than 10,000 gallons?

1	LESS	→ BOX 90 [5]
2	ABOUT THAT	MUCH→ BOX 90 [5]
3	MORE	→ H-18

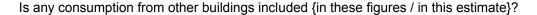
H-18. **FKC20K7**

Would you estimate that the amount of {fuel oil / diesel / kerosene} purchased [for this building in 1999] was less than 20,000 gallons, about 20,000, or more than 20,000 gallons?

```
1 ....... LESS → BOX 90 [6]
2 ...... ABOUT THAT MUCH → BOX 90 [6]
3 ...... MORE → BOX 90 [7]
```

BOX 90 FKCNSC7 1 1 to 500 gallons 2 501 to 1,000 gallons 3 1,001 to 2,000 gallons 4 2,001 to 5,000 gallons 5 5,001 to 10,000 gallons 6 10,001 to 20,000 gallons 7 Over 20,000 gallons 9

H-19. FKOTBD7



1 YES → H-20 2 NO → H-21

DK → H-21

H-20. FKOTSF7

What is the approximate square footage of the <u>other</u> buildings that are included {in these figures / in this estimate}?

[** PROBE **]

Enter a numeric value between 1 and 999999999:

H-21. FKOTUS7

{Do these figures / Does this estimate} include charges for any other major {fuel oil / diesel / kerosene} usage outside the building, such as for kilns, weldings, pumps, or motors?

1 YES 2 NO

BOX 91

Were either the exact consumption or expenditures given (or both)?

Yes → BOX 92 No → BOX 93

BOX 92

If there is a 1995 regression estimate, are <u>either</u> the consumption <u>or</u> expenditures <u>outside</u> of the specified range of the 1995 regression estimates (less than 1/20 of <u>or</u> more than 10 times the 1995 estimate)?

Yes (fail regression check) → BOX 93
No (pass regression check) → SECTION I
No 1995 regression estimate → SECTION I

BOX 93

Is this building from the 1995 sample <u>and</u> did the building have only one fuel oil supplier in that survey?

Yes → H-22

No → H-29

SECTION H

Page 90

H-22.	FK95SPV7
11-44.	1 179301 47

Does {1995 supplier name} still supply {fuel oil / diesel / kerosene} to the building [READ FROM ABOVE]?

1 YES → H-23 2 NO → H-29

DK → SECTION I

H-23. FK951SP7

Was {1995 supplier name} the only {fuel oil / diesel / kerosene} supplier during 1999?

1 YES 2 NO

H-24. FKNAC957

How many different {fuel oil / diesel / kerosene} accounts does this building have with {1995 supplier name}?

Enter a numeric value between 0 and 999: ___

0 accounts \Rightarrow BOX 94 1-10 accounts \Rightarrow H-28 More than 10 accounts \Rightarrow BOX 95

DK→ BOX 94

H-25. Account Numbers for Accounts With Same Supplier as 1995

FOR EACH ACCOUNT GIVEN IN H-24, ASK:

Please give me the {first / next} {fuel oil / diesel / kerosene} account number for {1995 supplier name}.

[** VERIFY NUMBER DIGIT BY DIGIT **]

AFTER EACH ACCOUNT FINISHED → BOX 94

BOX 94

Were <u>any</u> consumption <u>or</u> expenditure figures given (exact <u>or</u> categories)?

Yes → BOX 95 No → H-26

H-26. **FKOTB957**

{Does the bill or statement / Do the bills or statements} from {1995 supplier name} cover just this building or are other buildings covered as well?

1 JUST THIS BUILDING → H-28 2 OTHER BUILDING(S) → H-27

DK → H-28

H-27. FKOTS957

What is the approximate square footage of the other buildings included on {the bill or statement / the	e bills
or statements}?	

[** PROBE **]

Enter a numeric value between 1 and 999999999:

H-28. FKOTU957

{Does the bill or statement / Do the bills or statements} include charges for any <u>other</u> major {fuel oil / diesel / kerosene} usage outside the building, such as for kilns, weldings, pumps, or motors?

1 YES 2 NO

BOX 95

Was 1995 supplier the only supplier of fuel oil?

Yes → SECTION I

No → H-29

H-29. FKNUMSP7

How many {different / other} companies supplied {fuel oil / diesel / kerosene} to this building in 1999?

Enter a numeric value between 1 and 10: ___

DK → SECTION I

H-30. Fuel Oil Suppliers (Other Than 1995 Supplier)

Is there a post office box or suite number?

What is the name of the {first / next} supplier that provided {fuel oil / diesel / kerosene} to this building in 1999?

[START TYPING THE NAME OF THE SUPPLIER TO SEE THE LOOK-UP TABLE. IF THE SUPPLIER NAME DOES NOT APPEAR ON THE LIST, ENTER "OTHER".]:

Supplier found in "Look-Up Table" → H-37 Supplier not found, "OTHER" entered → H-31

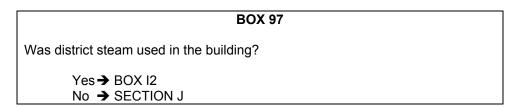
H-31.	Supplier Name	H-32.	Supplier Street Address
	[ENTER THE NAME OF THE SUPPLIER.]:		What is the address for {name of supplier}, beginning with the street?:
H-33.	Supplier P.O. Box or Suite Number	H-34.	Supplier City

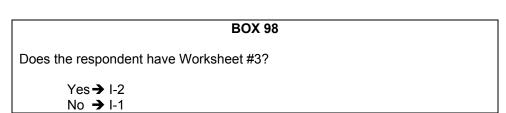
What is the city?:

[IF NOT, PRESS ENTER.]: _____

H-35.	Supplier State	H-36.	Supplier Zip Code
	What is the state?		And what is the zip code?:
	[ENTER THE TWO LETTER ABBREVIATION.]:		
11.07	EKNACAZI EKNACOZ	11.20	A count Numbers for Cumpling Other
H-37.	FKNAC17 FKNAC27	H-38.	Account Numbers for Suppliers Other Than 1995
	How many different {fuel oil / diesel / kerosene} accounts does this building have with {name of supplier}?		FOR EACH ACCOUNT GIVEN IN H-37, ASK:
	Enter a numeric value between 0 and 999:		Please give me the {first / next} {fuel oil / diesel / kerosene} account number for {name of supplier}.
	0 accounts → BOX 96 1-10 accounts → H-38		[** VERIFY NUMBER DIGIT BY DIGIT **]
	More than 10 accounts → Back to H-30 if more suppliers, or SECTION I if no others		AFTER EACH ACCOUNT FINISHED → BOX 96
	DK → BOX 96		
	ВО	X 96	
	Were <u>any</u> consumption <u>or</u> expenditure	figures g	iven (exact <u>or</u> categories)?
	Yes → Back to H-30 for next s		, _ ,
	No → H-39		N OLOTION I II NO GUIGIO
H-39.	FKOTB17		
	{Does the bill or statement / Do the bills or state are other buildings covered as well?	ments} fr	om {name of supplier} cover just this building or
	1 JUST THIS BUILDING → F 2 OTHER BUILDING(S) → F		
	DK → H-41		
H-40.	FKOTS17		
	What is the approximate square footage of the bills or statements}?	other build	dings included on the {the bill or statement / the
	[** PROBE **]		
	Enter a numeric value between 1 and 9	9999999	9:
H-41.	FKOTU17		
	{Does the bill or statement / Do the bills or state diesel / kerosene} usage outside the building, so		
	1 YES 2 NO		
	GO BACK TO H-30 IF MORE SUPPLIERS, OF	R TO SEC	CTION I IF NO OTHERS

SECTION I. DISTRICT STEAM





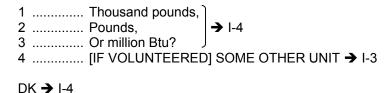
I-1. STFIGS7

The next questions are about district steam usage in this building for calendar year 1999. Would you be able to give me an approximate figure of how much district steam was used or how much was spent on it?

I-2. STUNIT7

The next questions are about the district steam usage, as found on Worksheet 3 [that's the yellow worksheet].

Look at Box 16, Line A. In what units is your district steam measured? Is it in...



I-3. STUNITX7

What are the other units?: _____

SECTION I

Page 94

I-4. STCNS7

Please give me the {total / approximate} amount of district steam used in 1999. *This number is also found in Box 16, Line A.*

[** VERIFY NUMBER DIGIT BY DIGIT **]

Enter a numeric value with a maximum of 14 positions:

I-5. STEXP7

Please give me the {total / approximate} dollars spent on district steam in 1999. *This number is found in Box 16, Line B.*

[** VERIFY NUMBER DIGIT BY DIGIT **]

Enter a numeric value between 0 and 999999999:

<u>DK either</u> consumption or expenditures and they <u>don't have</u> Worksheet 3 → BOX 103 <u>DK either</u> consumption or expenditures and they <u>have</u> Worksheet 3 → I-8 Consumption <u>and/or</u> expenditures answered → I-6

I-6. STSTDAT7

What is the starting date for these district steam usage figures? This is found in Box 16, Line C.

[ENTER DATE AS MM-DD-YYYY. IF THE DAY IS NOT KNOWN, ENTER "15."] ..-..-....

I-7. STENDAT7

What is the ending date? This is also found in Box 16, Line C.

[ENTER DATE AS MM-DD-YYYY. IF THE DAY IS NOT KNOWN, ENTER "15."] ..-..-.... → I-20

I-8. STX5K7

"UNFOLDING DISTRICT STEAM EXPENDITURES CATEGORY"

I understand that it may be difficult to give exact figures. However, your consumption can be estimated if you know approximately how much you spent on district steam in 1999.

Would you estimate that the amount of dollars spent on district steam for this building in 1999 was less than 5,000 dollars, about 5,000, or more than 5,000 dollars?

1	LESS	→ I-9
2	ABOUT THA	AT MUCH → BOX 99 [3]
3	MORE	→ I-11

I-9. STX2K7

Would you estimate that the amount of dollars spent on district steam [for this building in 1999] was less than 2,000 dollars, about 2,000, or more than 2,000 dollars?

```
1 ...... LESS → I-10
2 ...... ABOUT THAT MUCH → BOX 99 [2]
3 ...... MORE → BOX 99 [3]
```

I-10. STX5007

Would you estimate that the amount of dollars spent on district steam [for this building in 1999] was less than 500 dollars, about 500, or more than 500 dollars?

```
1 ...... LESS → BOX 99 [1]
2 ...... ABOUT THAT MUCH → BOX 99 [1]
3 ...... MORE → BOX 99 [2]
```

DK TO ANY ONE OF THESE UNFOLDING QUESTIONS → I-14

I-11. STX20K7

Would you estimate that the amount of dollars spent on district steam [for this building in 1999] was less than 20,000 dollars, about 20,000, or more than 20,000 dollars?

1	 LESS	→	BOX 9	99 [4]
2	 ABOUT THAT	MUCH→	BOX 9	99 [4]
3	MORE	_	L12	

I-12. STX50K7

Would you estimate that the amount of dollars spent on district steam [for this building in 1999] was less than 50,000 dollars, about 50,000, or more than 50,000 dollars?

1	 LESS	→	BOX 99 [5]
2	 ABOUT THAT	MUCH→	BOX 99 [5]
3	MORE	-	I-13

I-13. STX200K7

Would you estimate that the amount of dollars spent on district steam [for this building in 1999] was less than 200,000 dollars, about 200,000, or more than 200,000 dollars?

```
1 ...... LESS → BOX 99 [6]
2 ...... ABOUT THAT MUCH → BOX 99 [6]
3 ...... MORE → BOX 99 [7]
```

BOX 99 STEXPC7 1 \$1 to \$500 2 \$501 to \$2,000 3 \$2,001 to \$5,000 \$5,001 to \$20,000 4 → I-20 5 \$20,001 to \$50,000 \$50,001 to \$200,000 6 Over \$200.000

I-14. STC5K7

"UNFOLDING DISTRICT STEAM CONSUMPTION CATEGORY"

Would you estimate that the district steam <u>usage</u> in this building in 1999 was less than 5,000 thousand pounds, about 5,000, or more than 5,000 thousand pounds?

[IF RESPONDENT HAS THIS ESTIMATE IN A UNIT OTHER THAN THOUSANDS POUNDS, RECORD THE UNIT IN COMMENTS.]

1	LESS	→ I-15
2	ABOUT	THAT MUCH → BOX 100 [3]
3	MORE	→ I-17

I-15. STC2K7

Would you estimate that the district steam usage [in this building in 1999] was less than 2,000 thousand pounds, about 2,000, or more than 2,000 thousand pounds?

```
1 ...... LESS → I-16
2 ...... ABOUT THAT MUCH → BOX 100 [2]
3 ...... MORE → BOX 100 [3]
```

I-16. STC1K7

Would you estimate that the district steam usage [in this building in 1999] was less than 1,000 thousand pounds, about 1,000, or more than 1,000 thousand pounds?

```
1 ...... LESS → BOX 100 [1]
2 ...... ABOUT THAT MUCH → BOX 100 [1]
3 ...... MORE → BOX 100 [2]
```

DK TO ANY ONE OF THESE UNFOLDING QUESTIONS → BOX 103

I-17. STC10K7

Would you estimate that the district steam usage [in this building in 1999] was less than 10,000 thousand pounds, about 10,000, or more than 10,000 thousand pounds?

1	LESS	→	вох	100	[4]
2	ABOUT T	HAT MUCH→	BOX	100	[4]
3	MORE	→	I-18		

I-18. STC20K7

Would you estimate that the district steam usage [in this building in 1999] was less than 20,000 thousand pounds, about 20,000, or more than 20,000 thousand pounds?

```
1 ...... LESS → BOX 100 [5]
2 ...... ABOUT THAT MUCH→ BOX 100 [5]
3 ..... MORE → I-19
```

I-19. STC50K7

Would you estimate that the district steam usage [in this building in 1999] was less than 50,000 thousand pounds, about 50,000, or more than 50,000 thousand pounds?

```
1 ...... LESS → BOX 100 [6]
2 ...... ABOUT THAT MUCH → BOX 100 [6]
3 ...... MORE → BOX 100 [7]
```

→ I-20

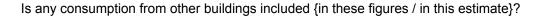
BOX 100

STCNSC7

- 1 1 to 1,000 thousand pounds 2 1,001 to 2,000 thousand pounds 3 2,001 to 5,000 thousand pounds
- 4 5,001 to 10,000 thousand pounds 5 10,001 to 20,000 thousand pounds
- 6 20,001 to 50,000 thousand pounds 7 Over 50,000 thousand pounds

This document is a paper representation of the 1999 Commercial Buildings Energy Consumption Survey, which was administered as a computer-assisted telephone interview.

I-20. STOTBD7



1 YES → I-21 2 NO → I-22

DK → I-22

I-21. STOTSF7

What is the approximate square footage of the <u>other</u> buildings that are included {in these figures / in this estimate}?

[** PROBE **]

I-22. STLOOP7

What is the total square footage of all the buildings on the district loop that serves this building?

[IF THE BUILDING PURCHASES DISTRICT STEAM FROM THE LOCAL UTILITY AND IS NOT ON A DISTRICT LOOP, ENTER "99"]

[** PROBE **]

Enter a numeric value between 1 and 999999999:

BOX 101

Were either the exact consumption or expenditures given (or both)?

Yes → BOX 102 No → BOX 103

BOX 102

Was consumption unknown and expenditures zero?

Yes → BOX 103 No → SECTION J

BOX 103

Is this building from the 1995 sample <u>and</u> did the building have only one district steam supplier in that survey?

Yes → I-23 No → I-29

SECTION I

Page 98

I-23. ST95SPV7

Does {1995 supplier name} still supply district steam to the building [READ FROM ABOVE]?

1 YES → I-24 2 NO → I-29

DK → SECTION J

I-24. ST951SP7

Was {1995 supplier name} the only district steam supplier during 1999?

1 YES 2 NO

I-25. STNAC957

How many different district steam accounts does this building have with {1995 supplier name}?

Enter a numeric value between 0 and 999: ___

0 accounts → BOX 104 1-10 accounts → I-26 More than 10 accounts → BOX 106

DK→ BOX 104

I-26. Account Numbers for Accounts With Same Supplier as 1995

FOR EACH ACCOUNT GIVEN IN I-25, ASK:

Please give me the {first / next} district steam account number for {1995 supplier name}.

[** VERIFY NUMBER DIGIT BY DIGIT **]

AFTER EACH ACCOUNT FINISHED → BOX 104

BOX 104

Were any consumption or expenditure figures given (exact or categories)?

Yes → BOX 106 No → I-27

I-27. STOTB957

{Does the bill or statement / Do the bills or statements} from {1995 supplier name} cover just this building or are other buildings covered as well?

1 JUST THIS BUILDING → BOX 105 2 OTHER BUILDING(S) → I-28

DK → BOX 105

I-28. STOTS957

What is the approximate square footage of the other buildings included on	{the bill or statement / the bills
or statements}?	

[** PROBE **]

BOX 105

Was 1995 supplier the only supplier of district steam?

Yes → I-41

No → I-29

BOX 106

Was 1995 supplier the only supplier of district steam?

Yes → SECTION J

No → I-29

I-29. STNUMSP7

How many {different / other} companies supplied district steam to this building in 1999?

Enter a numeric value between 1 and 10: ___

DK → SECTION J

I-30. District Steam Suppliers (Other Than 1995 Supplier)

What is the name of the {first / next} supplier that provided district steam to this building in 1999?

[START TYPING THE NAME OF THE DISTRICT STEAM SUPPLIER TO SEE THE LOOK-UP TABLE. IF THE SUPPLIER NAME DOES NOT APPEAR ON THE LIST, ENTER "OTHER".]:

Supplier found in "Look-Up Table" → I-37

Supplier not found, "OTHER" entered → I-31

I-31.	Supplier Name	I-32.	Supplier Street Address	
	[ENTER THE NAME OF THE SUPPLIER.]:		What is the address for {name of supplier}, beginning with the street?:	
I-33.	Supplier P.O. Box or Suite Number	I-34.	Supplier City	
I-33.	Supplier P.O. Box or Suite Number Is there a post office box or suite number?	I-34.	Supplier City What is the city?:	

I-35.	Supplier State	I-36.	Supplier Zip Code
	What is the state?		And what is the zip code?:
	[ENTER THE TWO LETTER ABBREVIATION.]:		
I-37.	STNAC17	I-38.	Account Numbers for Suppliers Other Than 1995
	How many different district steam accounts does this building have with {name of supplier}?		FOR EACH ACCOUNT GIVEN IN I-37, ASK:
	Enter a numeric value between 0 and 999:		Please give me the {first / next} district steam account number for {name of supplier}.
supplie	0 accounts → BOX 107 1-10 accounts → I-38 More than 10 accounts → Back to I-30 if more ers, or SECTION J if no others		[** VERIFY NUMBER DIGIT BY DIGIT **]
	DK → BOX 107		AFTER EACH ACCOUNT FINISHED → BOX 107
I-39.	Were any consumption or expenditure Yes → Back to I-30 for next sup No → I-39 STOTB17 {Does the bill or statement / Do the bills or stater are other buildings covered as well? 1	opplier, or ments} fr	SECTION J if no others
I-40.	STOTS17	thar buil	dings included on the (the bill or statement / the
	What is the approximate square footage of the obills or statements?	<u>itner</u> bull	dings included on the {the bill or statement / the
	[** PROBE **]		
	Enter a numeric value between 1 and 99	9999999	9: → BOX 109
	ВОХ	(108	
	Is this the last supplier?		
	Yes → I-41 No → Back to I-30 for next sup	oplier	

BOX 109	
Is this the last supplier?	
Yes→ SECTION J	
No → Back to I-30 for next supplier	

I-41. STLOOP2

What is the total square footage of all the buildings on the district loop that serves this building?

[IF THE BUILDING PURCHASES DISTRICT STEAM FROM THE LOCAL UTILITY AND IS NOT ON A DISTRICT LOOP, ENTER "99"]

[** PROBE **]

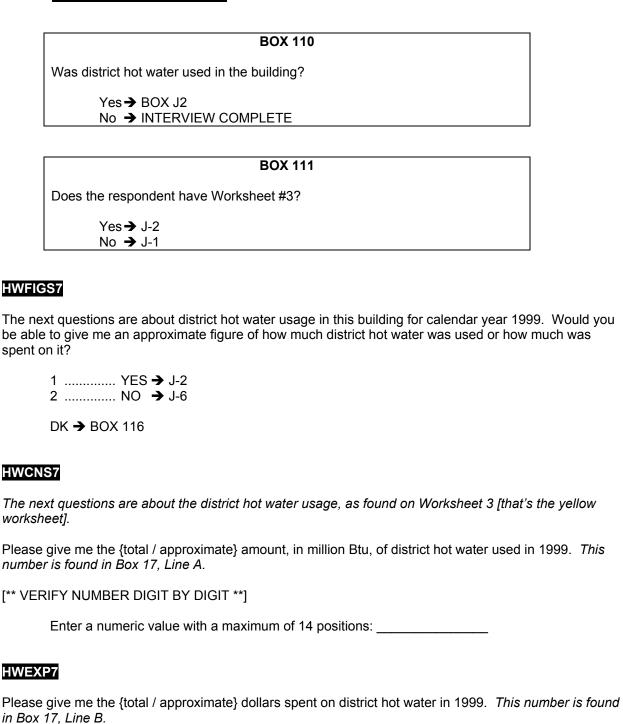
Enter a numeric value between 1 and 999999999:

J-1.

J-2.

J-3.

SECTION J. DISTRICT HOT WATER



Consumption <u>and/or</u> expenditures given → J-4

DK either consumption or expenditures and they <u>have</u> Worksheet 3

DK either consumption or expenditures and they don't have Worksheet 3 → BOX 116

→ J-6

Enter a numeric value between 0 and 999999999:

[** VERIFY NUMBER DIGIT BY DIGIT **]

J-4. HWSTDAT7

What is the starting date for these district hot water usage figures? This is found in Box 17, Line C.

[ENTER DATE AS MM-DD-YYYY. IF THE DAY IS NOT KNOWN, ENTER "15."] ..-.-....

J-5. HWENDAT7

What is the ending date? This is also found in Box 17, Line C.

J-6. HWX5K7 "UNFOLDING DISTRICT HOT WATER EXPENDITURES CATEGORY"

I understand that it may be difficult to give exact figures. However, your consumption can be estimated if you know approximately how much you spent on district hot water in 1999.

Would you estimate that the amount of dollars spent on district hot water for this building in 1999 was less than 5,000 dollars, about 5,000, or more than 5,000 dollars?

```
1 ...... LESS → J-7
2 ...... ABOUT THAT MUCH → BOX 112 [3]
3 ..... MORE → J-9
```

J-7. HWX2K7

Would you estimate that the amount of dollars spent on district hot water [for this building in 1999] was less than 2,000 dollars, about 2,000, or more than 2,000 dollars?

```
1 ...... LESS → J-8
2 ...... ABOUT THAT MUCH → BOX 112 [2]
3 ...... MORE → BOX 112 [3]
```

J-8. HWX5007

Would you estimate that the amount of dollars spent on district hot water [for this building in 1999] was less than 500 dollars, about 500, or more than 500 dollars?

```
1 ...... LESS → BOX 112 [1]
2 ...... ABOUT THAT MUCH → BOX 112 [1]
3 ..... MORE → BOX 112 [2]
```

DK TO ANY ONE OF THESE UNFOLDING QUESTIONS → J-12

J-9. HWX20K7

Would you estimate that the amount of dollars spent on district hot water [for this building in 1999] was less than 20,000 dollars, about 20,000, or more than 20,000 dollars?

1	 LESS	-	•	BOX	112	[4]
2	 ABOUT	THAT MUCH	•	BOX	112	[4]
3	MORE	-	•	.1-10		

J-10. HWX50K7

Would you estimate that the amount of dollars spent on district hot water [for this building in 1999] was less than 50,000 dollars, about 50,000, or more than 50,000 dollars?

```
1 ...... LESS → BOX 112 [5]
2 ...... ABOUT THAT MUCH→ BOX 112 [5]
3 ...... MORE → J-11
```

J-11. HWX200K7

Would you estimate that the amount of dollars spent on district hot water [for this building in 1999] was less than 200,000 dollars, about 200,000, or more than 200,000 dollars?

```
1 ...... LESS → BOX 112 [6]
2 ...... ABOUT THAT MUCH → BOX 112 [6]
3 ..... MORE → BOX 112 [7]
```

	BOX 112	
	HWEXPC7	
1	\$1 to \$500	
2	\$501 to \$2,000	
3	\$2,001 to \$5,000	
4	\$5,001 to \$20,000	→ J-18
5	\$20,001 to \$50,000	
6	\$50,001 to \$200,000	
7	Over \$200,000	J

J-12. HWC5K7

"UNFOLDING DISTRICT HOT WATER CONSUMPTION CATEGORY"

Would you estimate that the district hot water <u>usage</u> in this building in 1999 was less than 5,000 million Btu, about 5,000, or more than 5,000 million Btu?

1	LESS	→ J-13
2	ABOUT	THAT MUCH → BOX 113 [3]
3	MORE	→ J-15

J-13. HWC2K7

Would you estimate that the district hot water usage [in this building in 1999] was less than 2,000 million Btu, about 2,000, or more than 2,000 million Btu?

1	LESS	→ J-14
2	ABOUT THAT	MUCH → BOX 113 [2]
3	MORE	→ BOX 113 [3]

J-14. HWC1K7

Would you estimate that the district hot water usage [in this building in 1999] was less than 1,000 million Btu, about 1,000, or more than 1,000 million Btu?

1	LESS	→	BOX	113	[1]
2	ABOUT THAT	MUCH→	BOX	113	[1]
3	MORE	→	BOX	113	[2]

DK TO ANY ONE OF THESE UNFOLDING QUESTIONS → BOX 116

J-15. HWC10K7

Would you estimate that the district hot water usage [in this building in 1999] was less than 10,000 million Btu, about 10,000, or more than 10,000 million Btu?

1	LESS	→ BO	X 113 [4]
2	ABOUT THAT	MUCH→ BO	X 113 [4]
3	MORE	→ J-1	6

J-16. HWC20K7

Would you estimate that the district hot water usage in this building [in this building in 1999] was less than 20,000 million Btu, about 20,000, or more than 20,000 million Btu?

1	LESS	→	BOX	113	[5]
2	ABOUT THAT	MUCH→	BOX	113	[5]
3	MORE	→	J-17		

J-17. HWC50K7

Would you estimate that the district hot water usage [in this building in 1999] was less than 50,000 million Btu, about 50,000, or more than 50,000 million Btu?

1 LESS	→ BOX 113 [6
2 ABOUT T	HAT MUCH→ BOX 113 [6
3 MORE	→ BOX 113 [7

	BOX 113	
	HWCNSC7	
1	1 to 1,000 million Btu	
2	1,001 to 2,000 million Btu	
3	2,001 to 5,000 million Btu	
4	5,001 to 10,000 million Btu	→ J-18
5	10,001 to 20,000 million Btu	
6	20,001 to 50,000 million Btu	
7	Over 50,000 million Btu	J

J-18. HWOTBD7

Is any consumption from other buildings included {in these figures / in this estimate}?

1 YES → J-19 2 NO → J-20

DK **→** J-20

J-19. HWOTSF7

What is the approximate square footage of the <u>other</u> buildings that are included {in these figures / in this estimate}?

[** PROBE **]

Enter a numeric value between 1 and 999999999: _____ → BOX 114

J-20. HWLOOP7

What is the total square footage of all the buildings on the district loop that serves this building?

[IF THE BUILDING PURCHASES DISTRICT HOT WATER FROM THE LOCAL UTILITY AND IS NOT ON A DISTRICT LOOP, ENTER "99"]

[** PROBE **]

Enter a numeric value between 1 and 999999999:

BOX 114

Were either the exact consumption or expenditures given (or both)?

Yes → BOX 115 No → BOX 116

BOX 115

Was consumption unknown and expenditures zero?

Yes → BOX 116

No → INTERVIEW COMPLETE

Page 106

R	O	X	1	1	F

Is this building from the 1995 sample \underline{and} did the building have only one district hot water supplier in that survey?

Yes → J-21 No → J-27

J-21. HW95SPV7

Does {1995 supplier name} still supply district hot water to the building [READ FROM ABOVE]?

1 YES → J-22 2 NO → J-27

DK → INTERVIEW COMPLETE

J-22. HW951SP7

Was {1995 supplier name} the only district hot water supplier during 1999?

1 YES 2 NO

J-23. HWNAC957

How many different district hot water accounts does this building have with {1995 supplier name}?

Enter a numeric value between 0 and 999:

0 accounts → BOX 117 1-10 accounts → J-24 More than 10 accounts → BOX 119

DK→ BOX 117

J-24. Account Numbers for Accounts With Same Supplier as 1995

FOR EACH ACCOUNT GIVEN IN J-23, ASK:

Please give me the {first / next} district hot water account number for {1995 supplier name}.

[** VERIFY NUMBER DIGIT BY DIGIT **]

AFTER EACH ACCOUNT FINISHED → BOX 117

BOX 117

Were any consumption or expenditure figures given (exact or categories)?

Yes → BOX 119 No → J-25

J-25. HWOTB957

{Does the bill or statement / Do the bills or statements} from {1995 supplier name} cover just this building or are other buildings covered as well?

1 JUST THIS BUILDING → BOX 118 2 OTHER BUILDING(S) → J-26

DK → BOX 118

J-26. HWOTS957

What is the approximate square footage of the other buildings included on the {the bill or statement / the
bills or statements}?

[** PROBE **]

Enter a numeric value between 1 and 999999999: _____ → BOX 119

BOX 118

Was 1995 supplier the only supplier of district hot water?

Yes → J-39

No → J-27

BOX 119

Was 1995 supplier the only supplier of district hot water?

Yes → INTERVIEW COMPLETE

No → J-27

J-27. HWNUMSP7

How many {different / other} companies supplied district hot water to this building in 1999?

Enter a numeric value between 1 and 10: ___

DK → INTERVIEW COMPLETE

J-28. District Hot Water Suppliers (Other Than 1995 Supplier)

What is the name of the {first / next} supplier that provided district hot water to this building in 1999?

[START TYPING THE NAME OF THE DISTRICT HOT WATER SUPPLIER TO SEE THE LOOK-UP TABLE. IF THE SUPPLIER NAME DOES NOT APPEAR ON THE LIST, ENTER "OTHER".]:

Supplier found in "Look-Up Table" → J-35 Supplier not found, "OTHER" entered → J-29

J-29.	Supplier Name	J-30.	Supplier Street Address
	[ENTER THE NAME OF THE SUPPLIER.]:		What is the address for {name of supplier}, beginning with the street?:
J-31.	Supplier P.O. Box or Suite Number	J-32.	Supplier City
	Is there a post office box or suite number?		What is the city?:
	[IF NOT, PRESS ENTER.]:		

J-33.	Supplier State	J-34.	Supplier Zip Code					
	What is the state?		And what is the zip code?:					
	[ENTER THE TWO LETTER ABBREVIATION.]:							
J-35.	HWNAC17	J-36.	Account Numbers for Suppliers Other Than 1995					
	How many different district hot water accounts does this building have with {name of supplier}? Enter a numeric value between 0 and 999:		FOR EACH ACCOUNT GIVEN IN J-35, ASK:					
			Please give me the {first / next} district hot water account number for {name of supplier}.					
supplie	0 accounts → BOX 120 1-10 accounts → J-36 More than 10 accounts → Back to J-28 if more s, or INTERVIEW COMPLETE if no others		[** VERIFY NUMBER DIGIT BY DIGIT **]					
DK → BOX 120			AFTER EACH ACCOUNT FINISHED → BOX 120					
	BOX	120						
	Were <u>any</u> consumption <u>or</u> expenditure figure	es given	ı (exact <u>or</u> categories)?					
Yes → Back to J-28 for next supplier, or INTERVIEW COMPLETE if no others No → J-37								
J-37.	HWOTB17							
	{Does the bill or statement / Do the bills or statements} from {name of supplier} cover just this building or are other buildings covered as well?							
	1 JUST THIS BUILDING → BOX 121 2 OTHER BUILDING(S) → J-38							
	DK → BOX 121							
J-38.	HWOTS17							
What is the approximate square footage of the <u>other</u> buildings included on {the bill or statement / the bills or statements}?								
	[** PROBE **]							
Enter a numeric value between 1 and 999999999: → BOX 122								
BOX 121								
	Is this the last supplier?							
	Yes → J-39 No → Back to J-28 for next sup	onlier						
	. 10 2 Back to 0 20 for Hoxt ou	-						

	BOX 122	
	Is this the last supplier?	
	Yes → INTERVIEW COMPLETE No → Back to J-28 for next supplier	
		-

J-39. HWLOOP27

What is the total square footage of all the buildings on the district loop that serves this building?

[IF THE BUILDING PURCHASES DISTRICT HOT WATER FROM THE LOCAL UTILITY AND IS NOT ON A DISTRICT LOOP, ENTER "99"]

[** PROBE **]

Enter a numeric value between 1 and 999999999: