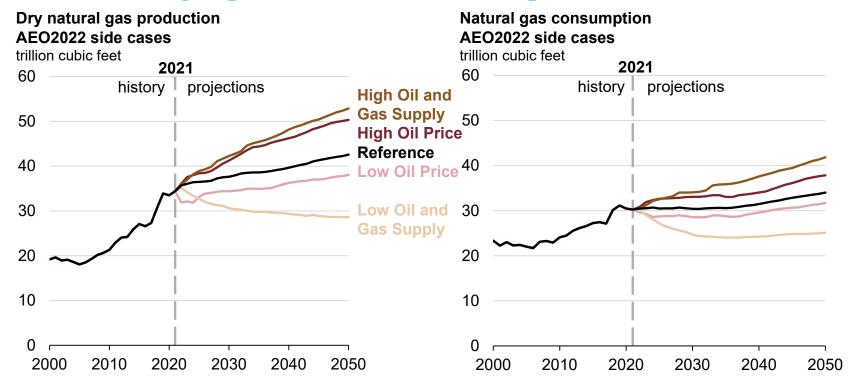


Natural gas



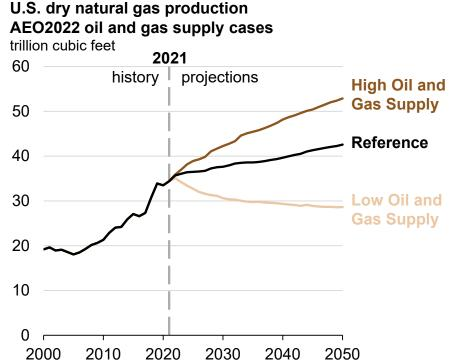
U.S. natural gas production and consumption

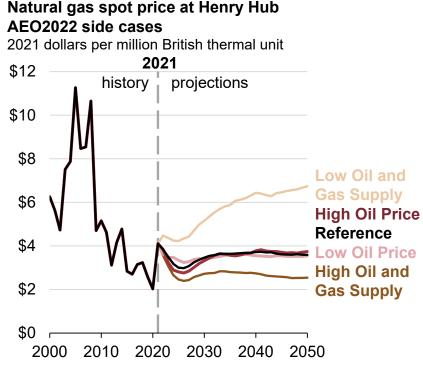






U.S. natural gas production and prices

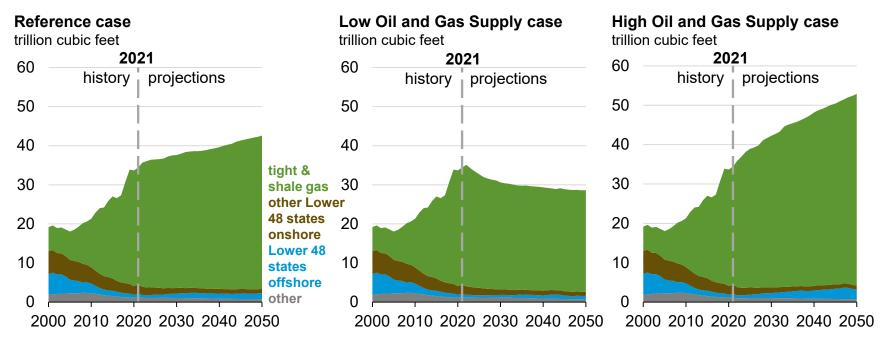






U.S. dry natural gas production

Dry natural gas production, AEO2022 oil and natural gas supply cases



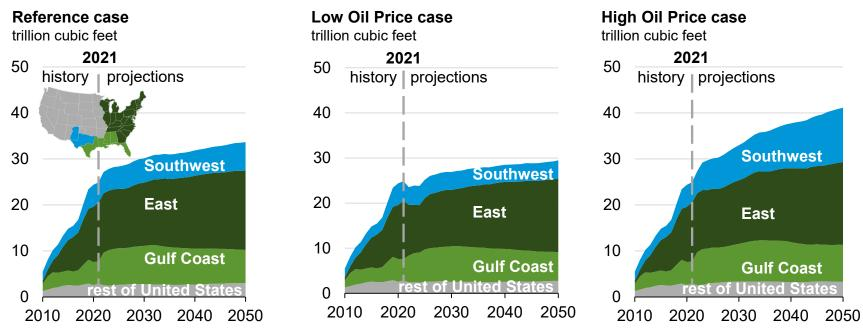
Note: Tight and shale gas includes tight gas, shale gas, and natural gas from tight oil formations.





U.S. production of natural gas from shale resources by region

Dry natural gas production from shale resources, AEO2022 oil price cases



Note: Shale resources includes natural gas production from tight oil formations and excludes natural gas from tight gas formations.

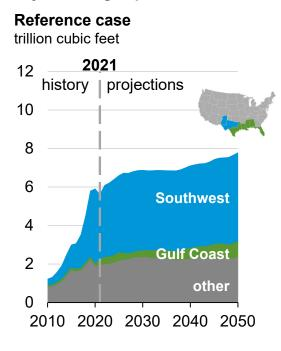


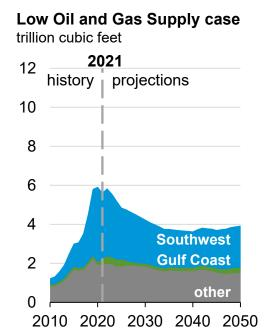
5

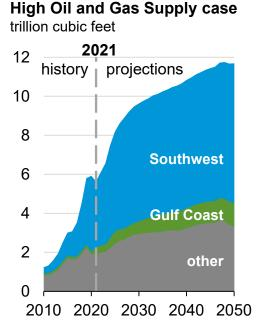


U.S. production of natural gas from oil formations

Dry natural gas production from oil formations, AEO2022 oil and gas supply cases



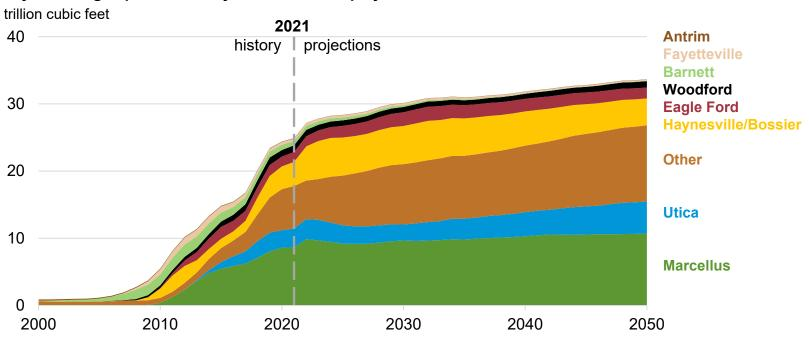






U.S. natural gas production from shale resources

Dry natural gas production by selected shale play



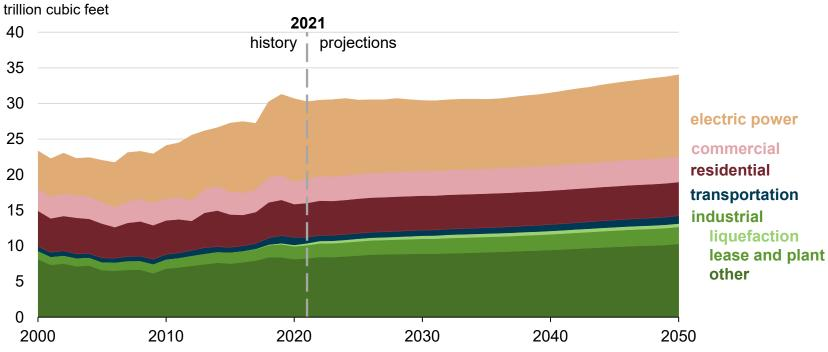
Note: Other includes natural gas production from other tight oil formations.





U.S. natural gas consumption by sector

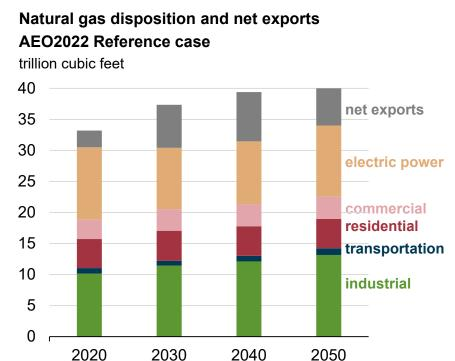
Natural gas consumption AEO2022 Reference case





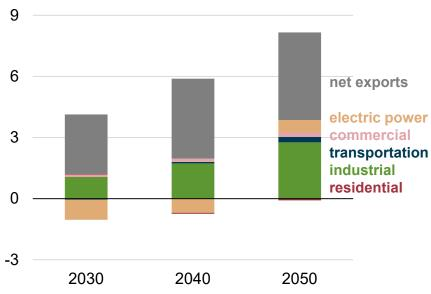


U.S. natural gas disposition by sector



Change in natural gas disposition and net exports AEO2022 Reference case

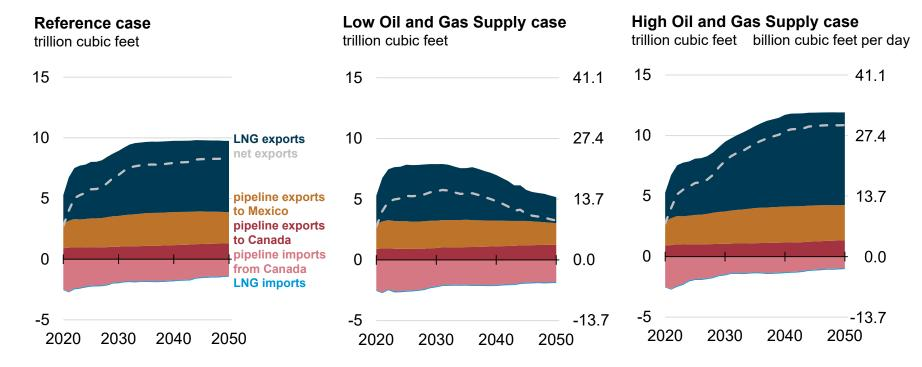
relative to 2021 in trillion cubic feet





U.S. natural gas and liquefied natural gas (LNG) trade

Natural gas trade, AEO2022 oil and natural gas supply cases

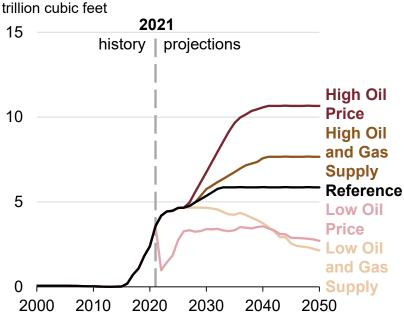




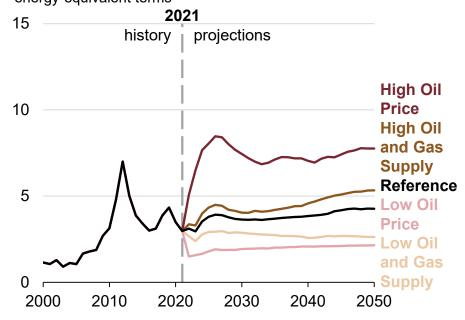


U.S. liquefied natural gas (LNG) exports and oil and natural gas prices

LNG exports AEO2022 supply and price cases



Ratio of Brent crude oil price to natural gas price at Henry Hub, AEO2022 supply and price cases energy-equivalent terms





U.S. liquefied natural gas exports and export capacity

Liquefied natural gas (LNG) exports and capacity

AEO2022 Reference case

trillion cubic feet 2021 history projections 6 5 current/under construction U.S. LNG export capacity as of 2021 3 2 2020 2030 2010 2040 2050

