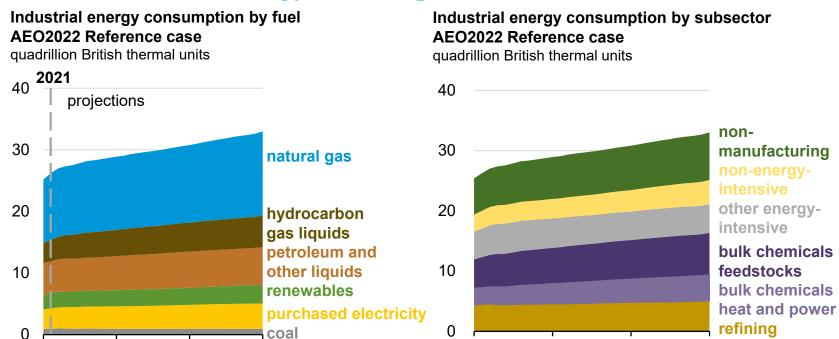


Industrial



Industrial sector energy consumption



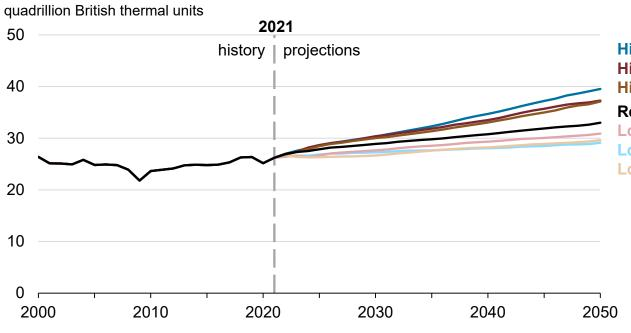




Industrial sector delivered energy consumption across cases

Industrial delivered energy consumption

AEO2022 selected side cases



High Economic Growth
High Oil Price
High Oil and Gas Supply

Reference

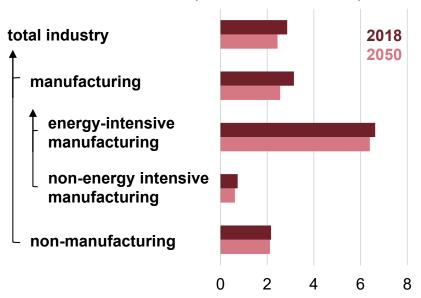
Low Oil Price Low Economic Growth Low Oil and Gas Supply



Industrial sector energy intensity

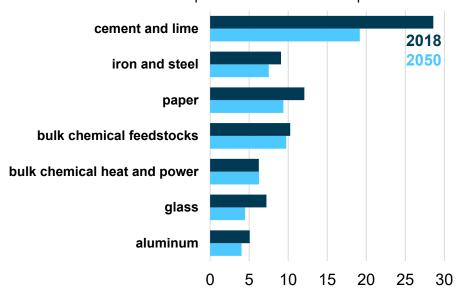
Energy intensity by subsector AEO2022 Reference case

trillion British thermal units per billion 2012 dollar shipments



Energy-intensive manufacturing by industry AEO2022 Reference case

trillion British thermal units per billion 2012 dollar shipments







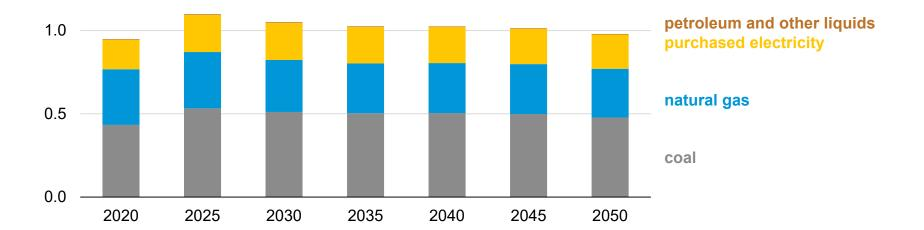
Iron and steel industry energy consumption by source

Iron and steel industry energy consumption by source

AEO2022 Reference case

quadrillion British thermal units

1.5





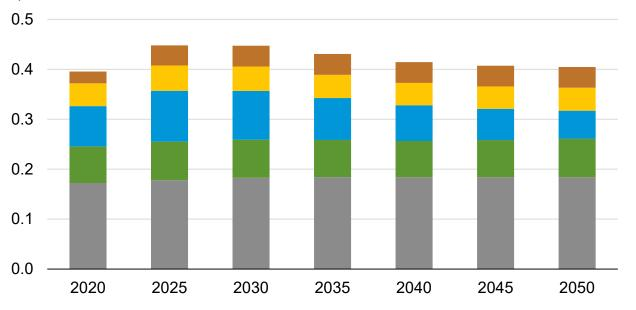


Cement and lime industry energy consumption by source

Cement and lime industry energy consumption by source

AEO2022 Reference case

quadrillion British thermal units



petroleum and other liquids purchased electricity

natural gas

renewables

coal



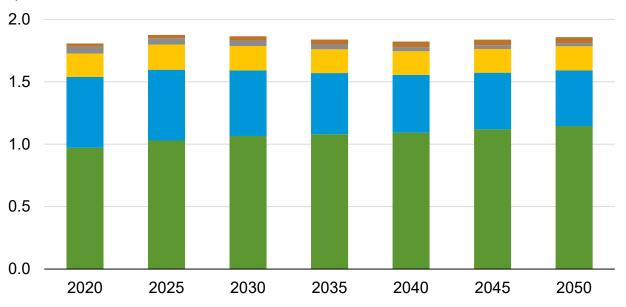


Pulp and paper industry energy consumption by source

Pulp and paper industry energy consumption by source

AEO2022 Reference case

quadrillion British thermal units



petroleum and other liquids coal purchased electricity

natural gas

renewables



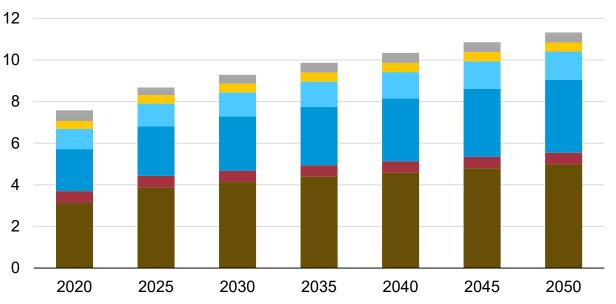


Bulk chemicals industry energy consumption by source

Bulk chemicals industry energy consumption by source

AEO2022 Reference case

quadrillion British thermal units



other purchased electricity natural gas feedstock

natural gas heat and power

petrochemical feedstock

hydrocarbon gas liquids feedstock

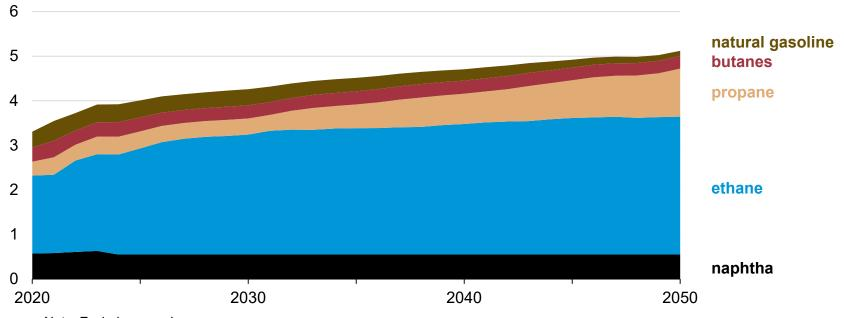
Note: Other includes coal, renewables, and other petroleum.

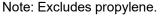


Hydrocarbon gas liquid and naphtha feedstocks consumed for chemical production

Hydrocarbon gas liquid (HGL) and naphtha chemical feedstocks AEO2022 Reference case

quadrillion British thermal units

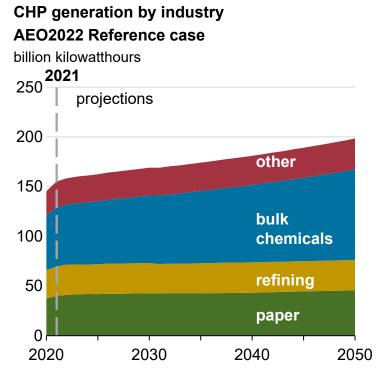








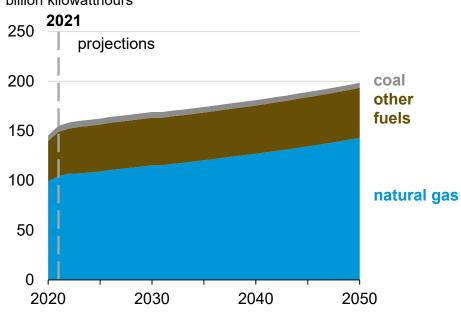
Industrial sector combined-heat-and-power (CHP) generation



Note: Other fuels includes renewables and other petroleum.

CHP generation by fuel AEO2022 Reference case

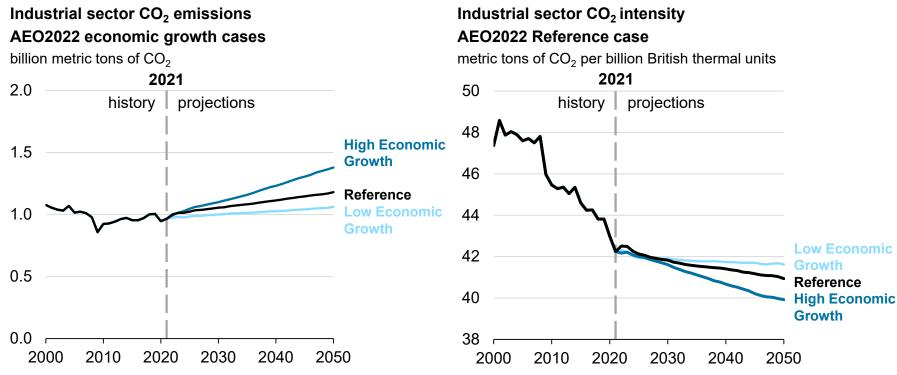
billion kilowatthours







Industrial sector CO₂ emissions and CO₂ intensity



Note: Series does not include greenhouse gases other than CO₂. Industrial sector CO₂ emissions do not include process emissions, such as the emissions from cement clinker production. Series excludes power sector emissions.

