Long-Term Perspectives for Energy Market Analysis

Blu Putnam, Chief Economist

September 2018



Investment advice is neither given nor intended

The research views expressed herein are those of the author and do not necessarily represent the views of CME Group or its affiliates.

All examples in this presentation are hypothetical interpretations of situations and are used for explanation purposes only.

This report and the information herein should not be considered investment advice or the results of actual market experience.

Disclaimer

Neither futures trading nor swaps trading are suitable for all investors, and each involves the risk of loss. Swaps trading should only be undertaken by investors who are Eligible Contract Participants (ECPs) within the meaning of Section 1a(18) of the Commodity Exchange Act. Futures and swaps each are leveraged investments and, because only a percentage of a contract's value is required to trade, it is possible to lose more than the amount of money deposited for either a futures or swaps position. Therefore, traders should only use funds that they can afford to lose without affecting their lifestyles and only a portion of those funds should be devoted to any one trade because traders cannot expect to profit on every trade.

CME Group, the Globe Logo, CME, Globex, E-Mini, CME Direct, CME DataMine and Chicago Mercantile Exchange are trademarks of Chicago Mercantile Exchange Inc. CBOT is a trademark of the Board of Trade of the City of Chicago, Inc. NYMEX is a trademark of New York Mercantile Exchange, Inc. COMEX is a trademark of Commodity Exchange, Inc. All other trademarks are the property of their respective owners.

The information within this communication has been compiled by CME Group for general purposes only. CME Group assumes no responsibility for any errors or omissions. Additionally, all examples in this communication are hypothetical situations, used for explanation purposes only, and should not be considered investment advice or the results of actual market experience. All matters pertaining to rules and specifications herein are made subject to and superseded by official CME, CBOT, NYMEX and COMEX rules. Current rules should be consulted in all cases concerning contract specifications.

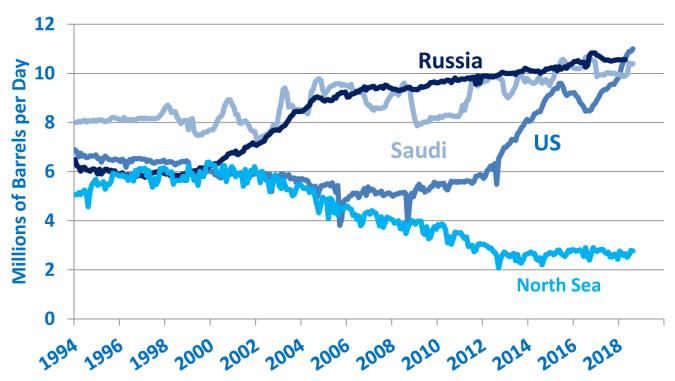
Copyright © 2018 CME Group Inc. All rights reserved



Long-Term Perspectives for Energy Market Analysis

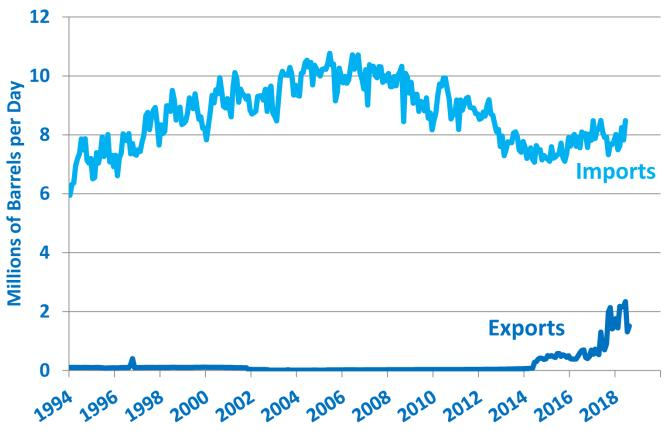
- 1) US shale oil production to be much more price elastic than Saudi or Russia
- 2) US exports are key to globalization and understanding benchmark spreads
- 3) Infrastructure for US exports and futures products (Natural Gas Sabine Pass, HCL Oil Futures Physical Delviery from Houston)
- 4) Shipping costs matter, critical to basis risk relative to oil or natural gas faced by importer of US energy
- 5) Electric cars to hit gasoline demand in 2020s.
- 6) Natural gas to continue to supplant coal all around the world in electrical power generation

US, Russian, Saudi Arabian, and North Sea Oil Production



Source: Bloomberg Professional (DOETCRUD, OPCRSAUD, DWOPRUSS, PIWANORT)

US Oil Imports and Exports



Source: Bloomberg Professional (DOCRTOTL, DOEBCEXP)

Infrastructure to Export

Terminals
Storage
Pipelines
Etc.



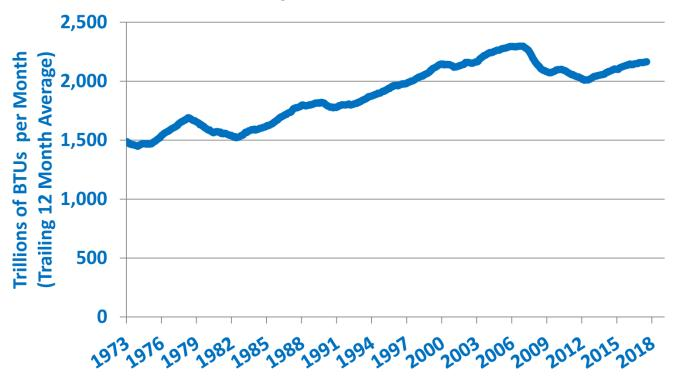


Distances from Sabine Pass

Discharge Port	Nautical Miles
Gateway (NL)	5002
Tokyo	15762
Tokyo (via Panama Canal)	9209
Tokyo (via Suez Canal)	14521
Shanghai	15098
Shanghai (via Panama Canal)	10081
Shanghai (via Suez Canal)	13854

Source: SEA-DISTANCES.ORG, https://sea-distances.org/

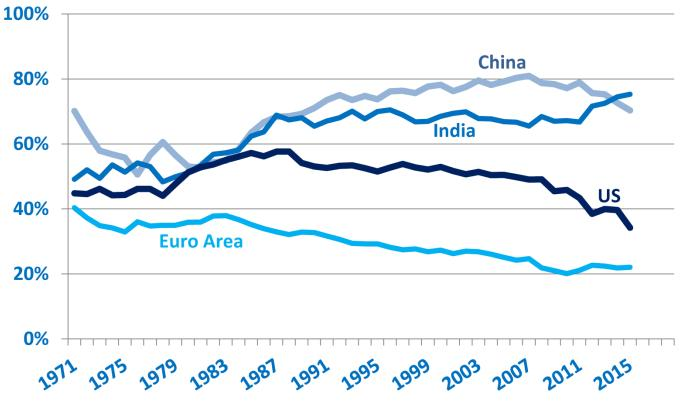
Petroleum Production Consumed by the US Transportation Sector



Source: U.S. Energy Information Administration, Sept-2018 Monthly Energy Review, Table 2.5 Transportation Sector Energy Consumption.



Coal as a Percent of Electricity Generation



Source: IEA Statistics © OECD/IEA 2014 (http://www.iea.org/stats/index.asp)

Thank You

Please stay in touch



Website

cmegroup.com/putnam cmegroup.com/research



LinkedIn

www.linkedin.com/showcase/marketinsights/



Email

cmegroup.com/subscribe

CME Group